

STYLE MEETS INNOVATION:

FURNITURE YOU CAN RELY ON, FROM A NAME YOU TRUST













ABLE OF CONTENTS

DESKS
Laminate4-15, 28-73
Wood Veneer16-25
Laminate & Steel26-27
Height Adjustable74-79
Reception80-92
SHIELDS
Fabric, Laminate & Acrylic93-94
Brackets95
PANELS
Partitions96-99
Magnetic Dry-Erase Boards100
Magnetic Mobile Glass Boards101
TABLES
Laminate Training102-109
Laminate Conference110-112
Wood Veneer Conference112
Multi-Purpose113-124
Hospitality125-131
Folding & Educational132-133
Hospitality + Outdoor134
SEATING
Reception + Guest135-160

Educational + Folding.....161

Stacking	162-168
Nesting	169-170
Stools	171-179
Mesh	180-199
Executive	200-211
Big & Tall + Guest	212-218
Seating Functions	219
Seating Accessories	220
STORAGE	
Laminate Bookcases	221
Steel Bookcases	221
Heavy Duty Wire Racks	222
Laminate Lateral Files	223
Steel Lateral Files	223-224
Laminate Storage Cabinets	225
Steel Storage Cabinets	226
Laminate Pedestals & Cubbies	227
Metal Pedestals	228
Steel Vertical Files	229
ACCESSORIES + TECHNOI	LOGY
Modular Electric Systems	230
Monitor Arms	
Task Lighting	232
Wire Management	232
Grommets + Wireless Charger	
Power Inserts + Modules	

Keyboard System Strip Doors	
SPECIAL ORD	ERS
Introduction	240
LeisureCraft Outo	door Furniture 241
Indiana Furniture	242-243
Candex	244-248
Virco	248-251
Diversified Furnit	ure252-253
Screenflex	254-255
FireKing	256-257
INDEX By Collection	258
GREENGUARD PRODUCT CENTRAL PROPUGATION OF COLOMOGO 10, 12, 2011 GOLD GOLD	UL GREENGUARD Gold Certified products help to create a healthier indoor environment.

SO = SPECIAL ORDER QS = QUICKSHIP

Special order items are indicated with 50 before the model number. Note that lead times on special order items can vary greatly. Quickship items are indicated with QS before the model number. Please note that delivery time is approximately 1-3 weeks.

Prices subject to change. Contact us to verify current pricing.

 $Colors \ pictured in the \ catalog \ are \ representation \ only. \ If \ exact \ color \ match \ is \ necessary, \ please \ request \ finish \ or \ upholstery \ sample \ before \ placing \ your \ or \ der.$ This catalog and its contents are proprietary to COE Distributing. Copyright 2024/2025 by COE Distributing. All Rights Reserved. Printed in the U.S.A.



Our **OS Laminate**, and many other products sold exclusively by COE, are GreenGuard Gold or **GreenGuard** certified.



A L Shape Desk w/Reversible Return OSXD2001

Desk: 72"W x 30"D x 30"H Return: 4013/16"W x 20"D x 271/4"H List: \$1,400.00

E Mobile Pedestal Box/File OSXP2002

161/4"W x 221/16"D x 231/16"H List: \$800.00

B 2 Drawer Lateral File OSXS2003

35"W x 20"D x 30"H List: \$1,200.00

F 60"W Conference Table

60"W x 30"D x 30"H List: \$925.00

OSXC2006



C 5 Shelf Bookcase OSXS2004

471/4"W x 15"D x 691/2"H List: \$1,250.00



D 3 Shelf Console Bookcase OSXS2005

471/4"W x 15"D x 43"H List: \$850.00

Store Books Or Knickknacks With These Cubicle Shelves







SLEEK & MODERN PULLS

Lateral file and mobile pedestal come with black metal pulls for Walnut with









FEATURES

- Contemporary design with 1.8" thick tops and sides; 5-Shelf and 3-Shelf bookcases have 1.5" thick tops, sides and shelves
- Unique two-tone color design in two color combinations
- Adjustable foot levelers available on L Shape Desk, 2 Drawer Lateral File, Bookcases and Conference Table
- Manufactured with durable, melamine laminate
- Some assembly required; Lateral File & Mobile Pedestal come fully assembled















A 60"W Double Pedestal Desk EV6030DP

60"W x 30"D x 29½"H List: \$3,305.00

66"W Double Pedestal Desk EV6630DP

66"W x 30"D x 29½"H List: \$3,349.00

72"W Double Pedestal Desk EV7230DP

72"W x 30"D x 29½"H List: \$3,455.00

B Hutch w/Supports & Sliding Doors EVC350

72"W x 15"D x 37¹³/₁₆"H List: \$1,872.00

Wall Mounted Hutch w/Sliding Doors EVC300

72"W x 15"D x 17¾"H List: \$1,609.00

C Double Pedestal Credenza EV7224C

72"W x 24"D x 29½"H List: \$2,963.00

D 2 Drawer Lateral File EVP400

36"W x 24"D x 29½"H List: \$1,989.00

E 38"H Open Bookcase Hutch EVS100

36"W x 15½"D x 38"H List: \$1,093.00

F 67"H Open Bookcase Hutch EVS300

36"W x 15½"D x 67"H List: \$1,745.00



ADDITIONAL PRODUCTS



60"W Single Pedestal Desk EV6030SP

60"W x 30"D x 29½"H List: \$2,716.00

66"W Single Pedestal Desk EV6630SP

66"W x 30"D x 29½"H List: \$2,760.00

72"W Single Pedestal Desk EV7230SP

72"W x 30"D x 29½"H List: \$2,866.00



72"W Height Adjustable Desk EVH400

72"W x 30"D x 29½-47¹³/16"H List: \$4,417.00

Mobile Pedestal Box/Box/File EVP300

15% W x 20"D x 24% "H List: \$978.00



Wall Mountable

EVP300 - Mobile Pedestal Locking



GG Gauntlet Gray w/Graphite Metal







G Storage Cabinet EVS700

36"W x 24"D x 291/2"H List: \$1,364.00

H Bookcase Hutch **EVS600**

36"W x 24"D x 291/2"H List: \$1,093.00

I Optional Laminate Doors (For use with EVS700)

EVS710

36"W x 24"D x 291/2"H List: \$279.00

K Optional Laminate Doors (For use with EVS600) EVS610

36"W x 24"D x 291/2"H List: \$357.00



J Optional Glass Doors (For use with EVS700) **EVS720**

36"W x 24"D x 291/2"H List: \$334.00

L Optional Glass Doors (For use with EVS600) EVS620

36"W x 24"D x 291/2"H List: \$550.00









ADDITIONAL PRODUCTS



Coffee Table **EVS550** 471/4"W x 235/8"D x 17"H

List: \$1,148.00



End Table EVS500

List: \$826.00



201/2"W x 201/2"D x 26"H



Note: Use with the main pedestal unit of a single or double pedestal desk. **EVT1050** is not daisy chainable.

OPTIONAL POWER



GG Gauntlet Gray w/Graphite Metal





Modern graphite metal pulls complement the gray frame finish



K L Shape Electric Height Adjustable Desk w/Single Pedestal EVH200

Overall: 72"W x 78"D x 29½"H Desk: 72"W x 30"D x 29½"H Return: 48"W x 24"D x 29½-47¾6"H List: \$6,360.00

Note: Only the return is height adjustable.

M L Shape Double Pedestal Desk w/Reversible Return EV6030L

Overall: 60"W x 78"D x 29½"H Desk: 60"W x 30"D x 29½"H Return: 48"W x 24"D x 29½"H List: \$4,377.00

EV6630L

Overall: 66"W x 78"D x 29½"H Desk: 66"W x 30"D x 29½"H Return: 48"W x 24"D x 29½"H List: \$4,421.00

EV7230L

Overall: 72"W x 78"D x 29½"H Desk: 72"W x 30"D x 29½"H Return: 48"W x 24"D x 29½"H List: \$4,527.00



w/Graphite Metal

L L Shape Electric Height Adjustable Desk EVH100

Overall: 72"W x 78"D x 29½-47¹%6"H Desk: 72"W x 30"D x 29½-47¹%6"H Return: 48"W x 24"D x 29½-47¹%6"H List: \$7,384.00

Note: Desk and return are fully height adjustable.





Reception Desk (Desk Only) EVRC1L (Left) EVRC1R (Right) 87½"W x 37"D x 47½"H List: \$4,939.00

Optional Reversible Return EVRC2

47¹/₁₆"W x 23⁷/₁₆"D x 41¹/₄"H List: \$950.00







N U Shape Double Pedestal Desk w/Reversible Bridge EV7230U

Overall: 72"W x 102"D x 29½"H Desk: 72"W x 30"D x 29½"H Bridge: 48"W x 24"D x 29½"H Credenza: 72"W x 24"D x 29½"H List: \$5,914.00

FEATURES

- Laminate is water, scratch, stain, fade & mildew resistant
- Pedestal desks include a full length mesh modesty panel for privacy
- Base frame is made from durable metal with a graphite finish



PRODUCT FEATURES

Laminate tops have a 1.65" thick PVC edge and floating look



Modern graphite pulls complement the frame finish completely

CONFERENCE PRODUCTS



72"W Sitting Height Conference Table

(Pre-cut Grommet Insert + Cover) **EVT6**

72"W x 47¼"D x 29¾"H List: \$2,814.00

96"W Sitting Height Conference Table

(2 Pre-cut Grommet Inserts + Covers) **EVT8** (Not Pictured)
951/4"W x 471/4"D x 293/4"H
List: \$2,943.00



96"W Standing Height Table

(6 Cutouts for EVT900BK)

EVST8

95¼"W x 47¼"D x 42"H List: \$5,346.00

120"W Sitting Height Conference Table

(2 Pre-cut Grommet Inserts + Covers) **EVT10** (Not Pictured)
120"W x 471/4"D x 293/4"H
List: \$5,080.00



42"W Round Conference Table EV42R

42"W x 42"D x 29¾"H List: \$1,215.00



GG Gauntlet Gray w/Graphite Metal

Note: **OSTBPOWER** is an optional power insert option that fits **EVT6**, **EVT8** & **EVT10**.



OPTIONAL POWER

Daisy Chain Power Module (For EVST8 Only) EVT900BK (Black Only)

List: \$660.00

Note: Daisy chained up to (3) power modules only. Power modules are sold separately as a set of (3).







A 59"W Industrial Desk w/Metal Corners

(No Modesty Panel)

IDD3060

59%"W x 29½"D x 29½"H List: \$2,421.00

71"W Industrial Desk w/Metal Corners

(No Modesty Panel)

IDD3072

70%"W x 29½"D x 29½"H List: \$2,571.00

B 35"W Industrial Return w/Metal Corners IDR3624

35%"W x 23%"D x 29½"H List: \$1,441.00

41"W Industrial Return w/Metal Corners IDR4224

41¾"W x 23½"D x 29½"H List: \$1,245.00

47"W Industrial Return w/Metal Corners IDR4824

47¼"W x 23%"D x 29½"H List: \$1,294.00

C Metal Modesty Panel IDDMOD

52¾"W x ¾"D x 15¾"H List: \$365.00

D 2 Drawer Lateral File (Locking - from Riveted)

HIL36

35"W x 17¾"D x 29½"H List: \$1,140.00

E Box/File Pedestal

(Locking) **IDPBF**

15½"W x 19%"D x 24"H List: \$715.00

Riveted Lateral File Pairs Well With Epitome





UNIQUE PULL FEATURE



Black metal pulls offers a more rustic, industrial look



DB Distressed Brown w/Distressed Charcoal





EPITOME

F 94"W Conference Table IDC9648

94¾"W x 47½"D x 29½"H List: \$3,526.00





PRODUCT FEATURES

Industrial, sleek metal framework on corners with exposed hardware




Durable, A-Frame style metal legs with a distressed charcoal finish



DB Distressed Brown w/Distressed Charcoal





A 59"W Industrial Desk w/Metal X Base

(Bottom Modesty Included) **HID3060**

59%"W x 29½"D x 29½"H List: \$2,340.00

71"W Industrial Desk w/Metal X Base

(Bottom Modesty Included) **HID3071**

70%"W x 29½"D x 29½"H List: \$2,378.00

B 29½"W Industrial Return w/Metal X Base

(Bottom Modesty Included)

HIR3024

29½"W x 23%"D x 29½"H List: \$1,518.00

41"W Industrial Return w/Metal X Base

(Bottom Modesty Included)

HIR4124

41%"W x 23%"D x 29½"H List: \$1,599.00

C 2 Drawer Lateral File HIL36

35%"W x 17¾"D x 29½"H List: \$1,140.00

HIR3024 - Profile View Includes Bottom Modesty Panel



FEATURES

- Heavy-duty, industrial metal cross-bar base with a distressed charcoal finish
- Desks include a bottom mesh, metal modesty panel for optimal privacy
- 2" Thick, distressed laminate tops
- Black metal pulls offers a more rustic, industrial look





DB Distressed Brown w/Distressed Charcoal

Some items in this collection come ready-to-assemble.

NEED ADDITIONAL STORAGE?

(from the Epitome)



15½"W x 19%"D x 24"H List: \$715.00







D Hutch w/Doors HIH7115

70%"W x 14¾"D x 36¾"H List: \$1,584.00

E Double Pedestal Credenza HIC7130

70%"W x 23%"D x 29½"H List: \$2,181.00

F 66"H Metal Bookcase HIB3566

35%"W x 15¾"D x 66%"H List: \$1,225.00

G 36"H Metal Bookcase HIB3536

35%"W x 15¾"D x 36%"H List: \$733.00

H Square Conference Table w/Cubed Base HIC4848

47¼"W x 47¼"D x 29½"H List: \$1,969.00



HIC7130 - Front View Includes Two Locking Top Drawers

Conference Typical RIVETED5

Total List: \$5,885.00 Includes: HIC4848, HIB3566 (2) & HIB3536 (2) Excludes Accessories



DB Distressed Brown w/Distressed Charcoal





A 66"W Executive Desk MNM680

66"W x 30"D x 31"H List: \$3,656.00

B Executive Hutch MNM682

66"W x 12"D x 47½"H List: \$2,354.00

C Knee Space Credenza MNM689

66"W x 21"D x 31"H List: \$3,287.00

D Bookcase w/Doors MNM3678D

36"W x 12"D x 78"H List: \$2,796.00

Open Bookcase MNM3678

36"W x 12"D x 78"H List: \$2,576.00

UNIQUE FINISH

Natural finish with chocolate solid wood framed legs



ADDITIONAL PRODUCTS

60"W Writing Desk MNM384

60"W x 30"D x 31"H List: \$2,201.00

57"W Sit/Stand Desk MNM384T (Top Only)

57"W x 24"D x 6"H List: \$1,624.00

See Pages 74-76 for available 48" HAT Units

Some items in this collection come ready-to-assemble.

2 Drawer Lateral File MNM450

34"W x 21"D x 31"H List: \$2,214.00

Mobile Pedestal Box/File MNM202

18"W x 20"D x 24"H List: \$1,477.00

E L Shape Open Desk w/Right Return MNM386R (Desk)

MNM386RR (Return)

Desk: 66"W x 30"D x 31"H Return: 48"W x 21"D x 31"H List: \$2,167.00 (Desk) List: \$1,434.00 (Return)

Note: Must purchase both desk & return. Return is <u>not</u> reversible.





NA Natural





A L Shape Open Desk w/Right Return MNC386R (Desk)

MNC386RR (Return)

Desk: 66"W x 30"D x 31"H Return: 48"W x 21"D x 31"H List: \$2,167.00 (Desk) List: \$1,434.00 (Return)

Note: Must purchase both desk & return.

Return is **not** reversible.

B Mobile Pedestal Box/File MNC202 18"W x 20"D x 24"H

18"W x 20"D x 24 List: \$1,477.00

C Open Bookcase MNC3678

36"W x 12"D x 78"H List: \$2,576.00

Bookcase w/Doors MNC3678D

36"W x 12"D x 78"H List: \$2,796.00

ADDITIONAL PRODUCTS

66"W Executive Desk MNC680

66"W x 30"D x 31"H List: \$3,656.00

2 Drawer Lateral File MNC450

34"W x 21"D x 31"H List: \$2,214.00

Executive Hutch MNC682

66"W x 12"D x 47½"H List: \$2,354.00

60"W Writing Desk MNC384

60"W x 30"D x 31"H List: \$2,201.00

Knee Space Credenza MNC689

66"W x 21"D x 31"H List: \$3,287.00

57"W Sit/Stand Desk MNC384T (Top Only)

57"W x 24"D x 6"H List: \$1,624.00

See Pages 74-76 for available 48" HAT Units









CT Cement





A 72"W Executive Desk CM720

72"W x 35"D x 30"H List: \$5,063.00

B Executive Hutch CM682

70"W x 14"D x 42"H List: \$3,226.00 Use with CM689

C Knee Space Credenza CM689

72"W x 24"D x 30"H List: \$4,518.00

U Shape Typical ROWLAND2 Total List: \$13,904.00 Includes: CM684R, CM684B, CM684RC & CM682

Excludes Accessories

D 2 Drawer Lateral File CM450

36"W x 23"D x 30"H List: \$2,571.00



E U Shape Desk w/Right Credenza

CM684R (Desk) CM684B (Bridge) CM684RC (Credenza)

Desk: 72"W x 30"D x 30"H Bridge: 50"W x 24"D x 30"H Credenza: 72"W x 24"D x 30"H

List: \$4,580.00 (Desk) List: \$2,031.00 (Bridge) List: \$4,067.00 (Credenza)



MH Mahogany





ROWLAND

F Open Bookcase CM3072

30"W x 14"D x 72"H List: \$2,323.00

G 48"W Conference Table CM2048

48"W x 48"D x 30"H List: \$3,075.00

Multiple tables can be put together to create your desired length.

H L Shape Desk w/Right Return CM684R (Desk) CM684RR (Return)

Desk: 72"W x 30"D x 30"H Return: 50"W x 24"D x 30"H List: \$4,580.00 (Desk)

List: \$3,305.00 (Return)

Note: Must purchase both desk & return. Return is <u>not</u> reversible.

L Shape Desk w/Left Return CM684L (Desk) CM684LR (Return)

Desk: 72"W x 30"D x 30"H Return: 50"W x 24"D x 30"H List: \$4,580.00 (Desk) List: \$3,305.00 (Return)

Note: Must purchase both desk & return. Return is <u>not</u> reversible.







UNIQUE FINISH PULLS

Mahogany wood veneer with antique brass finished traditional pulls



MH Mahogany





A 68"W Executive Desk FL680

68¼"W x 32"D x 30"H List: \$5,580.00

B Executive Hutch FL682

69¼"W x 13"D x 42"H List: \$2,955.00

C Knee Space Credenza FL689

68¼"W x 24"D x 30"H List: \$4,735.00

D 2 Drawer Lateral File FL450

32"W x 21"D x 30"H List: \$2,645.00

E Open Bookcase FL3072

30"W x 13½"D x 72"H List: \$2,265.00



UNIQUE FINISH PULLS

Rich espresso wood veneer with satin nickel finished traditional pulls

ADDITIONAL PRODUCTS



30"W x 131/2"D x 72"H

List: \$2,650.00



Create a classy storage option with both bookcases side-by-side together.



•

QS = QUICKSHIP

Items in this collection come fully assembled.







FEATURES

- Modern office that blends traditional design elements with contemporary influences
- Crown molding with picture frame detailing
- · Satin nickel hardware complements the rich, espresso hardwood veneer finish



F L Shape Desk w/Right Return FL684R (Desk) FL684RR (Return)

Desk: 68¼"W x 28"D x 30"H Return: 47¼"W x 22"D x 30"H List: \$5,152.00 (Desk) List: \$3,803.00 (Return)

Note: Must purchase both desk & return. Return is <u>not</u> reversible.

G L Shape Desk w/Left Return FL684L (Desk) FL684LR (Return)

Desk: 68¼"W x 28"D x 30"H Return: 47¼"W x 22"D x 30"H List: \$5,152.00 (Desk) List: \$3,803.00 (Return)

Note: Must purchase both desk & return. Return is <u>not</u> reversible.



PRODUCT FEATURES

Crown molding edges on the bottom of casegoods



Satin nickel hardware set on picture frame detailing for drawers





RE Rich Espresso

QS = QUICKSHIP

Items in this collection come fully assembled.



A 70"W Executive Desk IMHF680W

70"W x 30"D x 31"H List: \$7,099.00

B Executive Hutch IMHF682W

71"W x 14"D x 49"H List: \$5,397.00

C Knee Space Credenza IMHF689W 70"W x 21"D x 31"H

List: \$5,671.00

D 2 Drawer Lateral File IMHF450W

36"W x 21"D x 31"H List: \$3,403.00

E Bookcase w/Doors QSIMHF4078DW

40"W x 14"D x 78"H List: \$5,182.00

Open Bookcase QSIMHF4078W

40"W x 14"D x 78"H List: \$4,674.00

ADDITIONAL PRODUCTS



60"W Writing Desk IMHF384W

60"W x 28"D x 31"H List: \$3,598.00



VL Vintage Linen w/Dry Gray Tops

QS = QUICKSHIP

Items in this collection come fully assembled.





L Shape Desk w/Right Return IMHF684RW (Desk) IMHF684RRW (Return)

Desk: 69½"W x 30"D x 31"H Return: 47½"W x 21"D x 31"H List: \$6,473.00 (Desk) List: \$4,732.00 (Return)

Note: Must purchase both desk & return. Return is <u>not</u> reversible.

L Shape Open Desk w/Right Return IMHF386RW (Desk) IMHF386RRW (Return)

Desk: 60"W x 28"D x 31"H Return: 47½"W x 21"D x 31"H List: \$3,403.00 (Desk) List: \$2,229.00 (Return)

Note: Must purchase both desk & return. Return is <u>not</u> reversible.





A 70"W Executive Desk IMHF680

70"W x 30"D x 31"H List: \$7,099.00

B Executive Hutch IMHF682

71"W x 14"D x 49"H List: \$5,397.00

C Knee Space Credenza IMHF689

70"W x 21"D x 31"H List: \$5,671.00

D 2 Drawer Lateral File IMHF450

36"W x 21"D x 31"H List: \$3,403.00

ADDITIONAL PRODUCTS



60"W Writing Desk QSIMHF384

60"W x 28"D x 31"H List: \$3,598.00

60"W Sit/Stand Desk QSIMHF384T (Top Only)

60"W x 28"D x 6"H List: \$2,972.00

See Pages 74-76 for available 48" HAT Units

Bookcase w/Doors QSIMHF4078D

40"W x 14"D x 78"H List: \$5,182.00

Open Bookcase QSIMHF4078

40"W x 14"D x 78"H List: \$4,674.00



L Shape Desk w/Right Return IMHF684R (Desk) IMHF684RR (Return)

Desk: 69½"W x 30"D x 31"H Return: 47½"W x 21"D x 31"H List: \$6,473.00 (Desk) List: \$4,732.00 (Return)

Note: Must purchase both desk & return. Return is <u>not</u> reversible.

L Shape Open Desk w/Right Return QSIMHF386R (Desk) OSIMHF386RR (Return)

Desk: 60"W x 28"D x 31"H Return: 47½"W x 21"D x 31"H

List: \$3,403.00 (Desk) List: \$2,229.00 (Return)

Note: Must purchase both desk & return. Return is <u>not</u> reversible.

QS = QUICKSHIP

Items in this collection come fully assembled.









A 68"W Executive Desk IMCA680

68"W x 28"D x 30"H List: \$5,975.00

B Executive Hutch IMCA682

70"W x 15"D x 46"H List: \$4,475.00

C Knee Space Credenza IMCA689

68"W x 19"D x 30"H List: \$5,145.00

D 2 Drawer Lateral File IMCA450

36"W x 21"D x 31"H List: \$3,045.00

E Open Bookcase IMCA4076

40"W x 15"D x 76"H List: \$3,570.00

ADDITIONAL PRODUCTS



60"W Sit/Stand Desk QSIMCA384T (Top Only)

60"W x 27"D x 6"H List: \$2,845.00

See Pages 74-76 for available 48" HAT Units

54"W Writing Desk QSIMCA384

54"W x 27"D x 30"H List: \$3,050.00

QS = QUICKSHIP

Items in this collection come fully assembled.



GR Weathered Dove Gray

L Shape Desk w/Right Return IMCA684R (Desk) IMCA684RR (Return)

Desk: 68"W x 28"D x 30"H Return: 48"W x 24"D x 30"H List: \$4,510.00 (Desk) List: \$3,265.00 (Return)

Note: Must purchase both desk & return. Return is **not** reversible.



L Shape Open Desk w/Right Return OSIMCA386R (Desk) QSIMCA386RR (Return)

Desk: 60"W x 27"D x 30"H Return: 48"W x 21"D x 30"H List: \$2,600.00 (Desk)

List: \$2,245.00 (Return)

Note: Must purchase both desk & return. Return is not reversible.





A 66"W Executive Desk IMKN680

66"W x 28"D x 30"H List: \$5,472.00

B Executive Hutch IMKN682

66"W x 14"D x 48"H List: \$4,448.00

C Knee Space Credenza IMKN689

66"W x 22"D x 30"H List: \$4,927.00

D Bookcase w/Doors QSIMKN3678D

36"W x 14"D x 78"H List: \$4,016.00

Open Bookcase IMKN3678

36"W x 14"D x 78"H List: \$3,820.00

ADDITIONAL PRODUCTS

60"W Writing Desk QSIMKN384

60"W x 28"D x 30"H List: \$2,734.00

60"W Sit/Stand Desk QSIMKN384T (Top Only)

60"W x 28"D x 6"H List: \$2,113.00

See Pages 74-76 for available 48" HAT Units

QS = QUICKSHIP

Items in this collection come fully assembled.

2 Drawer Lateral File IMKN450

36"W x 22"D x 30"H List: \$3,154.00

4 Door Console QSIMKN370

70"W x 18"D x 32"H List: \$4,037.00



DC Dark Chocolate



UNIQUE DETAILS

Raised criss-cross inlays gives this collection a stately and refined look



L Shape Desk w/Right Return IMKN684R (Desk) IMKN684RR (Return)

Desk: 66"W x 28"D x 30"H Return: 44"W x 21"D x 30"H List: \$5,141.00 (Desk) List: \$3,278.00 (Return)

Note: Must purchase both desk & return. Return is <u>not</u> reversible.





A 68"W Executive Desk QSIMTE680 68"W x 30"D x 30"H

68"W x 30"D x 30"H List: \$6,032.00

B 2 Drawer Lateral File QSIMTE450 36"W x 22"D x 30"H

List: \$3,276.00

C Open Bookcase QSTE4094

40"W x 15"D x 94"H List: \$5,642.00

D Metal Ladder QSIMTE402

14½"W x 3"D x 90"H List: \$1,799.00 Use with TE4094

ADDITIONAL PRODUCTS



72"W Writing Desk QSIMTE38472"W x 30"D x 30"H
List: \$3,305.00



Buffet Credenza QSIMTE689 68"W x 18"D x 30"H List: \$4,996.00



QS = QUICKSHIP

Items in this collection come fully assembled.









A 68"W Executive Desk IMSA680

68"W x 28"D x 30"H List: \$8,430.00

B Executive Hutch IMSA682

68"W x 14"D x 48"H List: \$6,510.00

C Knee Space Credenza IMSA689

68"W x 24"D x 30"H List: \$7,470.00

D 2 Drawer Lateral File IMSA450

36"W x 22"D x 30"H List: \$3,920.00

ADDITIONAL PRODUCTS



Left Tall Bookcase QSIMSA4094L

40"W x 14"D x 94"H List: \$7,605.00

Center Tall Bookcase QSIMSA4094C

40"W x 14"D x 94"H List: \$7,605.00

Right Tall Bookcase QSIMSA4094R

40"W x 14"D x 94"H List: \$7,605.00



Wood Ladder QSIMSA402

14¾"W x 3"D x 75"H List: \$961.00 Use with IMSA4094

Open Bookcase IMSA3678

36"W x 14"D x 78"H List: \$4,955.00

54"W Writing Desk QSIMSA384

54"W x 28"D x 30"H List: \$3,390.00

Bookcase w/Doors QSIMSA3678D

36"W x 14"D x 78"H List: \$6,154.00

QS = QUICKSHIP

Items in this collection come fully assembled.



L Shape Desk w/Right Return QSIMSA684R (Desk) QSIMSA684RR (Return)

Desk: 68"W x 28"D x 30"H Return: 44"W x 22"D x 30"H List: \$7,395.00 (Desk) List: \$4,535.00 (Return)

Note: Must purchase both desk & return. Return is **not** reversible.



DR Dark Roast w/Wood Tops





A 60"W Double Pedestal Steel Desk QSOSDP6030

60"W x 30"D x 291/2"H

List: \$2,864.00

C 66"W Single Right Pedestal Desk QSOSSP6630

66"W x 30"D x 291/2"H List: \$2,832.00

48"W Single Right Pedestal Desk QSOSSP4830

48"W x 30"D x 291/2"H List: \$2,456.00

45"W Single Right Pedestal Desk QSOSSP4524

45"W x 24"D x 291/2"H List: \$2,290.00

B Steel Bookcase - 4 Shelves OSOSB4SLF60

34½"W x 13"D x 60"H List: \$1,098.00

See Page 221 For Additional Steel Bookcase Sizes





ADDITIONAL PRODUCTS



42"W Single Pedestal Steel Return **QSOSR4224**

42"W x 24"D x 291/2"H List: \$2,006.00



PRODUCT FEATURES

Center drawer has core-removable locks with a central locking system



Fully extending file & box pedestal drawers with precision ball-bearing suspension



PO Oak w/Putty



BW Walnut w/Black



CM Mahogany w/Charcoal



Items in this collection come fully assembled.





A 72"W Double Pedestal Desk QSOSMD7236

72"W x 36"D x 29½"H List: \$4,170.00

60"W Double Pedestal Desk QSOSMD6030

60"W x 30"D x 29½"H List: \$3,663.00

B 72"W Double Pedestal Credenza QSOSMCD7224

72"W x 24"D x 29½"H List: \$3,622.00

60"W Double Pedestal Credenza QSOSMCD6024

60"W x 24"D x 29½"H List: \$3,556.00

ADDITIONAL PRODUCTS

72"W Single Right Pedestal Credenza QSOSMC7224

72"W x 24"D x 29½"H List: \$3,385.00

48"W Single Right Pedestal Desk QSOSMS4830

48"W x 30"D x 29½"H List: \$3,127.00

48"W Single Right Pedestal Return QSOSMR4824

48"W x 24"D x 29½"H List: \$2,855.00

FEATURES

- Durable, 1½" thick laminate work surface top
- · Full-height end panels with leveling glides included
- · Wire management grommets included
- Precision, ball-bearing suspensions with full extension file & box drawers
- Core-removable locks included






BW Walnut w/Black

CM Mahogany w/Charcoal

OS = QUICKSHIP

Items in this collection come fully assembled.

WHITLEY



A 60"W Mobile Double Pedestal Teacher's Desk QSOSTDM6030

60"W x 30"D x 29½"H List: \$3,099.00

B 48"W Mobile Single Pedestal Teacher's Desk QSOSTSM4830

48"W x 30"D x 29½"H List: \$2,550.00



WP White w/Platinum



BW Walnut w/Black



QS = QUICKSHIP

Items in this collection come fully assembled.





Now Available in the - New! Arcadia White Finish

Arcadia White is a bright white-tone wood finish that breathes freshness and vitality into any office setting. This elegant, minimalist finish enhances natural light, making your space feel more open and invigorating. Embrace the simplicity and elegance of Arcadia White - because your environment matters as much as your work does.



This exceptional line offers a wide array of components and sizes, allowing you to effortlessly customize your workspace to meet your every need. Elevate your office - inspire your work.







Private Offices • Home Offices • Reception • Conference • Training • Collaboration & Breakroom



UL GREENGUARD Gold Certified products help to create a healthier indoor environment.

Our **OS Laminate**, and many other products sold exclusively by COE, are **GreenGuard Gold** or **GreenGuard** certified.







NEW FINISH! OSTYP264† | Components

SKU#	QTY	DESCRIPTION	WxDxH
OS189†	1	Bow Front Desk Shell	71 x 36/41 x 29½
OS170†	1	Bridge	47 x 24 x 29½
OS143†	1	Credenza Shell	71 x 24 x 29½
OS166†	2	Deluxe Full Pedestal - B/B/F	15½ x 22 x 28½
OS144OH†	1	Open Hutch	71 x 15 x 36
OS44LD†	2	Laminate Door (Set of 2)	17 x ¾ x 15¾

NEW FINISH! U Shape Typical OSTYP264†

Total List: \$4,359.00 71"W x 112"D x 651/2"H Excludes Seating & Accessories Pictured w/Palma & NEW! Sutton **Guest Seating**

NEW! OSTYP343† | Components

SKU#	QTY	DESCRIPTION	WxDxH
OS105†	1	Desk Shell	71 x 30 x 29½
OS145†	1	Reversible Return	47 x 24 x 29½
OS166†	1	Deluxe Full Pedestal - B/B/F	15½ x 22 x 28½
OS175†	1	Deluxe Full Pedestal - F/F	15½ x 22 x 28½
OS144OH†	1	Open Hutch	71 x 15 x 36
OS44SLIDESGD	2	Sliding Glass Doors	18 x ½ x 15¾
OS44RAIL	1	Rails For Sliding Glass Doors	69 x 1 x 1
OS118	1	Tack Board (Gray Fabric)	68% x ½ x 16½

Standard Pull Options Customize Your Pull Options - See Page 35



NEW! AR Arcadia White w/Silver Pulls (†Select SKUs)

AE American Elm



w/Silver Pulls (†Select SKUs)











ES Espresso w/Silver Pulls

MW Modern Walnut w/Silver Pulls

MH Mahogany w/Black Pulls







CH Cherry w/Black Pulls

WH White w/Silver Pulls

MA Maple w/Black Pulls

Note: NEW! Arcadia White & American Elm only available for select SKUs. Select SKUs are notated by a \dagger mark at the end of their SKU.







NEW! OSTYP355† | Components

SKU#	QTY	DESCRIPTION	WxDxH
OS181L†	1	Credenza w/Corner Ext - Lt	66 x 24/36 x 29½
OS196†	1	Reversible Return	42 x 24 x 29½
OS166†	1	Deluxe Full Pedestal - B/B/F	15½ x 22 x 28½
OSPULLBARBK	3	Modern Bar Black Pulls	7 x 1 x 1

Note: Typical Sold With Optional Pulls - See Page 35 for All Pull Options.

NEW! L Shape Typical OSTYP355†

Total List: \$2,166.00 66"W x 78"D x 291/2"H **Excludes Seating & Accessories** Pictured w/NEW! Starlight Seating

NEW! OSTYP344† | Components

SKU#	QTY	DESCRIPTION	WxDxH
OS101†	1	Desk Shell	71 x 36 x 29½
OS170†	1	Bridge	47 x 24 x 29½
OS143†	1	Credenza Shell	71 x 24 x 29½
OS144OH†	1	Open Hutch	71 x 15 x 36
OS118	1	Tack Board (Gray Fabric)	68% x ½ x 16½
OS44LD†	2	Laminate Hutch Doors (Set of 2)	17 x ¾ x 15¾
OS112†	1	2 Drawer Lateral File	35½ x 22 x 29½
OSOT36RB	1	Kora Table Black Base	36 x 36 x 1
OST36R†	1	36" Laminate Round Table Top	36 x 36 x 1

Standard Pull Options

Customize Your Pull Options - See Page 35



(†Select SKUs)

(†Select SKUs)

ES Espresso

w/Silver Pulls

w/Black Pulls

w/Silver Pulls









w/Black Pulls





CH Cherry

WH White w/Silver Pulls

MA Maple w/Black Pulls

Note: **NEW!** Arcadia White & American Elm only available for select SKUs. Select SKUs are notated by a \dagger mark at the end of their SKU.







NEW FINISH! OSTYP148† | Components

SKU #	QTY	DESCRIPTION	WxDxH
OS169NTT†	4	Reception Desk Shell	71 x 30 x 40½
OS180†	4	Reception Reversible Return	42 x 24 x 40½
OS107†	8	Hanging 3/4 Pedestal - B/F	15½ x 22 x 19

NEW FINISH! Multi-Person Typical OSTYP148†

Total List: \$9,952.00 142"W x 144"D x 40½"H Excludes Seating & Accessories Pictured w/Oslo Seating

NEW FINISH! OSTYP323† | Components

SKU#	QTY	DESCRIPTION	WxDxH
OST3072†	1	Rectangular Top	72 x 30 x 1
OS110†	1	Credenza Top	71 x 22 x 1
OS109†	1	Credenza Top	35½ x 22 x 1
OS152†	1	Storage Cabinet	35½ x 22 x 37¼
OS1012†	2	2 Drawer Personal Cabinet	35½ x 22 x 22
OS2013†	2	Open Shelf Cabinet	35½ x 22 x 22
OS208OH†	2	Wall Mount - Open Hutch	36½ x 15 x 17
OSTLEGBV30	1	Beveled Leg Base	30 x 3 x 28%
OSTDR2430	1	Desk Riser	2313/16 x 2 x 61/2
OSCUSH2136	1	Top Cushion	35½ x 22 x 1½
OSTADJMDB4872	1	Adj. Support Beam - For Top	43 x 1 x 2
OSTCBBEV	1	Connector Beam Bracket	

Additional Pull Options

Customize Your Pull Options - See Page 35







Rectangular Pull Silver Only

Modern Bar Pull Silver

Modern Bar Pull Black







Modern Metro Pull











Mid-Century Pull Silver

Mid-Century Pull Black

Mid-Century Pull Gray

Note: **NEW!** Arcadia White & American Elm **only** available for select SKUs. Select SKUs are notated by a † mark at the end of their SKU.





OSTYP306† | Components

SKU#	QTY	DESCRIPTION	WxDxH
OS189†	1	Bow Front Desk Shell	71 x 36/41 x 29½
OS170†	1	Bridge	47 x 24 x 29½
OS143†	1	Credenza Shell	71 x 24 x 29½
OS166†	1	Deluxe Full Pedestal - B/B/F	15½ x 22 x 28½
OS112†	2	2 Drawer Lateral File	35½ x 22 x 29½
OS152†	2	Storage Cabinet	35½ x 22 x 37¼
OS1440H†	1	Open Hutch	71 x 15 x 36
OS44LD†	2	Laminate Hutch Doors (Set of 2)	17 x ¾ x 15¾
OS118	1	Tack Board (Gray Fabric)	68% x ½ x 16½

U Shape Typical OSTYP306†

Total List: \$8,618.00 142"W x 112"D x 651/2"H Excludes Seating & Accessories Pictured w/Palma Seating

OSTYP21† | Components

SKU#	QTY	DESCRIPTION	WxDxH
OS189†	1	Bow Front Desk Shell	71 x 36/41 x 29½
OS170†	1	Bridge	47 x 24 x 29½
OS143†	1	Credenza Shell	71 x 24 x 29½
OS166†	1	Deluxe Full Pedestal - B/B/F	15½ x 22 x 28½
OS144OH†	1	Open Hutch	71 x 15 x 36
OS44SGD	1	Silver Frame Glass Doors (Set of 2)	17 x ¾ x 15¾
OS112†	1	2 Drawer Lateral File	35½ x 22 x 29½
OS152†	1	Storage Cabinet	35½ x 22 x 37¼
OS152SGD	1	Silver Frame Glass Doors (Set of 2)	17½ x ½ x 36¼
OSGBM1769	1	Magnetic Glass White Board	68½ x ½ x 16½

Standard Pull Options

Customize Your Pull Options - See Page 35



NEW! AR Arcadia White w/Silver Pulls (†Select SKUs)



w/Silver Pulls (†Select SKUs)



CG Coastal Gray w/Silver Pulls



ES Espresso

w/Silver Pulls













MH Mahogany



WH White w/Silver Pulls

MW Modern Walnut

w/Silver Pulls

MA Maple w/Black Pulls

Note: NEW! Arcadia White & American Elm only available for select SKUs. Select SKUs are notated by a \dagger mark at the end of their SKU.







OSTYP86† | Components

SKU#	QTY	DESCRIPTION	WxDxH
OS101†	1	Desk Shell	71 x 36 x 29½
OS145†	1	Reversible Return	47 x 24 x 29½
OS166†	1	Deluxe Full Pedestal - B/B/F	15½ x 22 x 28½
OS175†	1	Deluxe Full Pedestal - F/F	15½ x 22 x 28½
OS144OH†	1	Open Hutch	71 x 15 x 36
OS44LD†	1	Laminate Hutch Doors (Set of 2)	17 x ¾ x 15¾
OS118	1	Tack Board (Gray Fabric)	68% x ½ x 16½

L Shape Typical OSTYP86†

Total List: \$3,943.00 71"W x 83"D x 651/2"H Excludes Seating & Accessories Pictured w/Palma Seating

OSTYP307† | Components

SKU#	QTY	DESCRIPTION	WxDxH
OS143†	1	Credenza Shell	71 x 24 x 29½
OS114†	1	Combo Lateral File - B/B/F	31 x 22 x 29½
OS144OH†	1	Open Hutch	71 x 15 x 36
OS44LD†	1	Laminate Hutch Doors (Set of 2)	17 x ¾ x 15¾
OS170†	1	Bridge	47 x 24 x 29½
OS105†	1	Desk Shell	71 x 30 x 29½
OS118	1	Tack Board (Gray Fabric)	68% x ½ x 16½

Additional Pull Options Customize Your Pull Options - See Page 35











Silver Only





Modern Metro Pull Silver

Modern Metro Pull Black

Modern Metro Pull Gray







Mid-Century Pull Silver

Mid-Century Pull Black

Mid-Century Pull Gray

Note: **NEW!** Arcadia White & American Elm only available for select SKUs. Select SKUs are notated by a † mark at the end of their SKU.

















WH White

MA Maple (Select SKUs)

AR Arcadia White **NEW!** (†Select SKUs) AE American Elm (†Select SKUs)

CG Coastal Gray

ES Espresso

MW Modern Walnut

MH Mahogany

CH Cherry

(Select SKUs)

Note: NEW! Arcadia White & American Elm only available for select SKUs. Select SKUs are notated by a † mark at the end of their SKU.

A Desk Shell - 291/2"H

OS104†	47"W x 24"D x 291/2"H	\$497.00
OS121†	47"W x 30"D x 291/2"H	\$533.00
OS103†	60"W x 30"D x 291/2"H	\$541.00
OS102†	66"W x 30"D x 291/2"H	\$585.00
OS105†	71"W x 30"D x 29½"H	\$726.00
OS101†	71"W x 36"D x 29½"H	\$739.00

B Desk Shell w/Corner Extension - 291/2"H

OS178R† (Rt) 71"W x 30/42"D x 29½"H \$1,174.00 OS178L† (Lt) 71"W x 30/42"D x 291/2"H \$1,174.00

C End Panel Leg (For Bullet Tops)

OSTEP30	30"W (For OST131T)	\$289.00
OSTEP36	36"W (For OST147T)	\$338.00

D Half Gable (For End Panel or Credenza Shell)

12%"W x 1"D x 28"H \$104.00 OS142†*

*Note: **OS142** replaces the full gable so that a credenza shell can be used in a return application.

E Credenza Shell - 291/2"H

OS129†	60"W x 24"D x 29½"H	\$547.00
OS111†	66"W x 24"D x 291/2"H	\$562.00
OS143†	71"W x 24"D x 29½"H	\$593.00

ADDITIONAL PRODUCTS



Bow Front Desk Shell - 291/2"H

OS187† 66"W x 30/35½"D x 29½"H \$946.00 OS189† 71"W x 36/41"D x 291/2"H \$946.00

Bow Front Desk Shell w/Corner Ext. - 291/2"H

OS177R (Rt) 71"W x 30/36/42/48"D x 291/2"H \$1,174.00 **OS177L** (Lt) 71"W x 30/36/42/48"D x 29½"H \$1,174.00 F Bullet Tops (Top Only - Must Order Leg, Half Gable & End Panel)

OST131T	66"W x 30"D x 1"H	\$472.00
OST147T	72"W x 36"D x 1"H	\$578.00

OST131T is available in ES Espresso, MA Maple, MW Modern Walnut & CG Coastal Gray Only.

OST147T is available in ES Espresso, MA Maple, MW Modern Walnut & CG Coastal Gray Only.

G Post Leg (For OST131T & OST147T Only)

OS720 Single Post Leg \$235.00 Available in **BK** Matte Black or **SI** Silver

Note: OS720 can be shipped by a small package carrier.

H Corner Desk Shell - 291/2"H

OS134	42"W x 42"D x 291/2"H	\$776.00
OS163	36"W x 36"D x 291/2"H	\$880.00

OS134 & OS163 are available in CH Cherry, MH Mahogany, ES Espresso, MW Modern Walnut & CG Coastal Gray Only.

I Reversible Return - 291/2"H

OS194†	24"W x 24"D x 291/2"H	\$344.00
OS179†	30"W x 24"D x 291/2"H	\$359.00
OS198	35"W x 20"D x 291/2"H	\$377.00
OS192†	35"W x 24"D x 291/2"H	\$377.00
OS146†	42"W x 20"D x 291/2"H	\$487.00
OS196†	42"W x 24"D x 291/2"H	\$487.00
OS145+	47"W × 24"D × 291/4"H	\$501.00

Note: OS194 & OS179 do not have grommets.





OS181R† (Rt) 66"W x 24/36"D x 29½"H \$845.00 **OS181L**† (Lt) 66"W x 24/36"D x 29½"H \$845.00 **OS182R**† (Rt) 71"W x 24/36"D x 29½"H \$859.00 **OS182L**† (Lt) 71"W x 24/36"D x 29½"H \$859.00

Credenza w/Corner Extension - 291/2"H



Bridge - 291/2"H

OS188 30"W x 24"D x 29½"H \$341.00 **OS193**† 35"W x 24"D x 29½"H \$344.00 **OS197**† 42"W x 24"D x 29½"H \$368.00 **OS170**† 47"W x 24"D x 29½"H \$411.00

OS177R & OS177L are available in CH Cherry, ES Espresso, MH Mahogany, MW Modern Walnut, CG Coastal Gray & WH White Only.

PULL OPTIONS



Crescent Pull OSPULLHL List: \$46.00 ea. SI Silver or BK Black



Rectangular Pull OSPULLR List: \$46.00 ea. SI Silver



Modern Metro Pull OSPULLCYL List: \$46.00 ea. SI Silver, BK Black



List: \$46.00 ea. SI Silver or BK Black



Mid-Century Pull OSPULLMC

List: \$46.00 ea. SI Silver, BK Black or **GR** Gray



Mix & Match Your Pull Options Effortlessly

Note: All OS Laminate finishes come standard with crescent pulls. Additional optional pulls are available sold separately.

or **GR** Gray

STEP FRONT DESKS



A Bow Top w/Modesty Panel

OS489†* 71"W x 35½/41"D \$761.00

B Glass Modesty Panel (For OS401 & OS489) **OS71SGM** 40"W x 28"H

\$724.00

Available in FR Frosted Glass

C False Pedestals

OS46836†** 15¾"W x 35½"D x 28½"H \$472.00 (For OS401 & OS489)

**Note: (2) False pedestals are required under OS401 & OS489.

D Desk Top w/Modesty Panel

OS401* 71"W x 35½"D

\$625.00

*Note: Step front desk tops require (2) false pedestals for support.

All work surfaces are 29½"H. Top Thickness: (OS) 1" Thick. Measurements are approximate as they are rounded up to the next full inch.

AR Arcadia White **AE** American Elm

(†Select SKUs)






CG Coastal Gray

ES Espresso

Note: NEW! Arcadia White & American Elm only available for select SKUs. Select SKUs are notated by a † mark at the end of their SKU.

STANDING HEIGHT DESKS



Standing Table - 41"H

OST4172† 72"W x 30"D x 41%"H \$1,266.00

Note: **OST4172** is not compatible with attachable pedestals.





AR Arcadia White NEW! (†Select SKUs)

(†Select SKUs)





CG Coastal Gray

ES Espresso





MW Modern Walnut

WH White



OS LAMINATE

HUTCHES WITH LAMINATE DOORS



Hutch w/Laminate Doors

OS125 47¼"W x 15"D x 36"H \$915.00

Note: OS125 is not available in WH White.









OPTIONAL TACK BOARDS

Add a fabric tack board for an easy solution to post messages and reminders while you work

HUTCHES WITHOUT DOORS



 Open Hutch - 15" Depth
 \$802.00

 OS141OH† 60"W x 15"D x 36"H
 \$830.00

 OS144OH† 71"W x 15"D x 36"H
 \$851.00

Wall Mounted Open Hutch

OS209OH 31"W x 15"D x 17"H \$519.00 **OS208OH**† 36½"W x 15"D x 17"H \$562.00 **OS2044OH**† 71"W x 15"D x 17"H \$946.00



Open Hutch - 14" Depth OS153† 35½"W x 14"D x 36"H \$608.00





Open Hutch (Requires Supports)
OS1044OH† 71"W x 15"D x 17"H \$950.00
Note: OS1044OH can not be wall mounted.

Hutch Supports (Sold as Pair)

 OSTLPHS20
 20"H
 \$341.00

 OSTLPHS27
 27"H
 \$405.00

Available in **BK** Matte Black or **SI** Silver

Note: **Hutch Supports** are only for **OS1044OH** & cannot work with wall mounted units.

OPTIONAL HUTCH ACCESSORIES







Fabric Tack Boards

 OS115 (Fits OS141)
 58"W x ½"D x 16½"H
 \$315.00

 OS116 (Fits OS125)
 45¼"W x ½"D x 16½"H
 \$299.00

 OS117 (Fits OS140)
 64"W x ½"D x 16½"H
 \$330.00

 OS118 (Fits OS144)
 68%"W x ½"D x 16½"H
 \$359.00

Magnetic Glass White Board

OSGBM1769 (Fits OS144) 68½"W x ½"D x 16½"H \$445.00



(VS) Visconti Fabric (WH) Magnetic Glass White Board

Note: NEW! Arcadia White & American Elm only available for select SKUs. Select SKUs are notated by a † mark at the end of their SKU.



OS LAMINATE











Note: Hutch doors come in Sets of 2. This allows the hutch to have a partial open storage. If you want a fully closed storage hutch, you will need (2) door kits.

OPTIONAL DOOR KITS FOR OPEN HUTCHES



Optional Laminate Doors (Set of 2) **OS40LD**† (For OS140) \$82.00 OS41LD† (For OS141 & OS209) \$80.00 OS44LD*† (See Below) \$83.00

*Note: OS44LD is for OS144OH, OS208OH & OS2044OH.



Optional Silver Framed Glass Doors (Set of 2) OS40SGD (For OS140) \$373.00 **OS41SGD** (For OS141 & OS209) \$373.00 OS44SGD* (See Below) \$373.00

*Note: OS44SGD is for OS144OH, OS208OH & OS2044OH.



Optional Sliding Glass Doors OS44SLIDESGD* (See Below) OS44RAIL**

(See Below) \$150.00

\$256.00

Available in **SI** Silver

Note: OS44SLIDESGD & OS44RAIL is for OS144OH & OS2044OH.

*Doors only, you must order rails.

**Requires (1) OS44RAIL per (2) OS44SLIDESGD.



OPTIONAL HUTCH LOCK Hutch Door Lock OSLDLOCKKIT List: \$59.00 ea.

Available in **BK** Black or **SI** Silver



Optional Sliding Glass Doors - OSTYP127 Typical Complements Well With American Elm Finish & Optional Black Pulls



Optional Laminate Doors - NEW! OSTYP344 Typical Complements Well With NEW! Arcadia White Finish & Silver Pulls



NEW! (†Select SKUs)



(†Select SKUs)



CG Coastal Gray



ES Espresso











Note: **NEW!** Arcadia White & American Elm <u>only</u> available for select SKUs. Select SKUs are notated by a \dagger mark at the end of their SKU.





A Storage Cabinet OS113+

351/2"W x 22"D x 291/2"H List: \$726.00

OS152†

351/2"W x 22"D x 371/4"H List: \$1,050.00

OS151†

351/2"W x 22"D x 651/2"H List: \$1,733.00

ADDITIONAL PRODUCTS



Combo Lateral File OS114† (Box/Box/File w/Drawer) 31"W x 22"D x 291/2"H \$1,409.00

Buffet Credenza (Top Drawer & Doors) OS172+

351/2"W x 22"D x 373/4"H \$1,696.00

Wardrobe Unit (2 Drawer & Coat Rod)

24¼"W x 23¾"D x 65½"H \$2,507.00

Personal Unit (4 Adj. Shelves & Coat Rod) OS150

17¾"W x 23¾"D x 65½"H \$1,329.00

B 2 Drawer Lateral File OS112+

351/2"W x 22"D x 291/2"H List: \$1,248.00

C Credenza Top OS110†

71"W x 22"D x 1"H List: \$325.00

OS110 sits on top of/can be applied to (2) **OS112**, (2) OS172, (2) OS113, (2) OS1012, (2) OS2013 or (2) OS152.



3 Drawer Lateral File OS183+

35½"W x 22"D x 42"H \$2,948.00

4 Drawer Lateral File OS184†

351/2"W x 22"D x 541/2"H \$3,612.00

31½"W Bookcases

OS154† 14"D x 29½"H \$359.00 OS155† 14"D x 471/4"H \$472.00 OS156† 14"D x 71"H \$670.00

Optional Door Kit (For Bookcases) OSBCDK† 16"W x 3/4"D x 26"H \$253.00

D Tempered Glass Silver Framed Cabinet Doors **OS152SGD** (Set of 2 - For OS152)

List: \$737.00

OS113SGD (Set of 2 - For OS113)

List: \$432.00

Available in **FR** Frosted Glass

Some items in this collection come ready-to-assemble.

Casters Hidden Behind Laminate (For OS148 & OS149)



Mobile Pedestals

OS148† (Box/Box/File) 16"W x 221/2"D x 281/2"H \$946.00 OS149 (File/File) \$988.00 16"W x 22½"D x 28½"H OS1007† (Box/File)

16"W x 221/2"D x 221/2"H **Optional Top Cushion**

OSCUSH2136 (For OS112 & OS113) \$445.00 **OSCUSH1623** (For OS1007) \$237.00

Tempered Glass Silver Framed Cabinet Doors (For OS150 & OS151) **OS150151SGD** (1) Per Box \$450.00 E Deluxe Full Pedestal OS166† (Box/Box/File) 151/2"W x 22"D x 281/2"H

List: \$696.00

Deluxe Full Pedestal OS175† (File/File)

151/2"W x 22"D x 281/2"H

List: \$714.00

Top Panel

OS66T† (For OS166 & OS175) 16"W x 22"D x 1"H List: \$110.00







34" Hanging Pedestals OS107† (Box/File)

151/2"W x 22"D x 19"H \$501.00 OS108† (Box/File)

151/2"W x 19"D x 19"H \$501.00 (For use with OS146 & OS198)

Corner Bookcases

OS161 15"W x 36"H \$519.00 **OS160** 24"W x 29½"H \$716.00

Note: OS161 & OS160 are not available in MA Maple or WH White.

Note: OS150151SGD - (1) Per Box, Order (2) for complete coverage on OS151.

OPTIONAL CORES & KEYS



Lock Core Kit (Set of 2) **OSLOCKCOREKIT** List: \$50.00

Master Key **OSMKEY**

List: \$31.00



Blank Key (Set of 2) **OSKEYBLANK**

List: \$29.00

Note: Please ask your Sales Rep about keying-alike or differently for **OSLOCKCOREKIT**.

Note: OSMKEY, OSLOCKCOREKIT & OSKEYBLANK can be shipped by a small package carrier.



\$769.00

Shown w/OS110 on top of (2) OS172

Note: NEW! Arcadia White & American Elm only available for select SKUs. Select SKUs are notated by a † mark at the end of their SKU.



OS LAMINATE

DESK PACKAGES

Single Pedestal Desk Packages

- 3/4 Pedestal (1) OS107

3/ 11 cacstal, (1) 0311	07	
SGLHDOS104†	48"W x 24"D	\$998.00
SGLHDOS121†	48"W x 30"D	\$1,034.00
SGLHDOS103†	60"W x 30"D	\$1,042.00
SGLHDOS102†	66"W x 30"D	\$1,086.00
SGLHDOS105†	71"W x 30"D	\$1,227.00
SGLHDOS101+	71"W x 36"D	\$1,240.00



Single Pedestal "L" Desk Packages

- 24" x 47" Return, (1) OS145

- 3/4 Pedestal, (1) OS107

SGLHLOS103†	60"W x 30"D	\$1,543.00
SGLHLOS102†	66"W x 30"D	\$1,587.00
SGLHLOS105†	71"W x 30"D	\$1,728.00
SGLHLOS101+	71"W x 36"D	\$1,741.00



Double Pedestal Desk Packages

3/4 Pedestal (2) OS107

3/41 cacstal, (2) 0311	07	
DBLHDOS103†	60"W x 30"D	\$1,543.00
DBLHDOS102†	66"W x 30"D	\$1,587.00
DBLHDOS105†	71"W x 30"D	\$1,728.00
DBLHDOS101†	71"W x 36"D	\$1,741.00



Double Pedestal "L" Desk Packages

- 24" x 47" Return, (1) OS145

- 3/4 Pedestal, (2) OS107

DBLHLOS103†	60"W x 30"D	\$2,044.00
DBLHLOS102†	66"W x 30"D	\$2,088.00
DBLHLOS105†	71"W x 30"D	\$2,229.00
DRI HI OS101+	71"W v 36"D	\$2.242.00



Double Pedestal Desk Packages

- Full Pedestal, (1) OS166, (1) OS175

DBLFDOS103†	60"W x 30"D	\$1,951.00
DBLFDOS102†	66"W x 30"D	\$1,995.00
DBLFDOS105†	71"W x 30"D	\$2,136.00
DBLFDOS101†	71"W x 36"D	\$2,149.00



Double Pedestal "L" Desk Packages

- 24" x 47" Return, (1) OS145

- Full Pedestal, (1) OS166, (1) OS175

DBLFLOS103†	60"W x 30"D	\$2,452.00
DBLFLOS102†	66"W x 30"D	\$2,496.00
DBLFLOS105†	71"W x 30"D	\$2,637.00
DBLFLOS101†	71"W x 36"D	\$2,650.00

Note: OS Laminate finishes come standard with standard pulls. Additional optional pulls are available separately - See Page 35.

"L" & "U" CONFIGURATIONS W/HUTCH



Desk w/Corner Extension, Return & Open Hutch OSTYP208†

Includes: OS182R†/OS166†/OS179†/OS144OH† 71"W x 66"D x 651/2"H List: \$2,765.00



Desk w/Corner Extension, Return & Hutch w/Laminate Doors OSTYP209†

Includes: OS182R†/OS166†/OS179†/OS144OH†/OS44LD† 71"W x 66"D x 651/2"H List: \$2,848.00



& Hutch w/Glass Doors OSTYP210†

Includes: OS182R†/OS166†/OS179†/OS144OH†/OS44SGD 71"W x 66"D x 651/2"H

List: \$3,138.00





Bow Front Desk, Bridge, Credenza w/Corner Extension & Open Hutch OSTYP211†

Includes: OS189†/OS182R†/OS166†/OS193†/OS144OH† 71"W x 1071/2"D x 651/2"H List: \$3,696.00



Includes: OS189†/OS182R†/OS166†/OS193†/OS144OH†/OS44SGD 71"W x 1071/2"D x 651/2"H

List: \$4,069.00







OSTYP211+













NEW! AR Arcadia White w/Silver Pulls (†Select SKUs)

AE American Elm (†Select SKUs)

CG Coastal Gray

ES Espresso

MW Modern Walnut

MH Mahogany

CH Cherry

WH White

MA Maple

Note: NEW! Arcadia White & American Elm only available for select SKUs. Select SKUs are notated by a † mark at the end of their SKU.





NEW! L Shape Typical

Total List: \$12,088.00

71"W x 142"D x 651/2"H

Excludes Seating & Accessories

Pictured w/Palma & Mira Seating

OSTYP354



NEW! OSTYP354 | Components

SKU#	QTY	DESCRIPTION	WxDxH
OS177R	1	Desk w/Corner Extension - Rt	71 x 30/36/42/48 x 29½
OS145†	1	Reversible Return	47 x 24 x 29½
OS114†	1	Combo Lateral File - B/B/F	31 x 22 x 29½
OS166†	1	Deluxe Full Pedestal - B/B/F	15½ x 22 x 28½
OS112†	4	2 Drawer Lateral File	35½ x 22 x 29½
OS152†	2	Storage Cabinet	35½ x 22 x 37¼
OS153†	2	Open Hutch	35½ x 14 x 36

OSTYP354 available in CH Cherry, ES Espresso, MH Mahogany, MW Modern Walnut, CG Coastal Gray & WH White Only.

OSTYP148† | Components

SKU#	QTY	DESCRIPTION	WxDxH
OS169NTT†	4	Reception Desk Shell	71 x 30 x 40½
OS180†	4	Reception Reversible Return	42 x 24 x 40½
OS107†	8	Hanging 3/4 Pedestal - B/F	15½ x 22 x 19

Standard Pull Options

Customize Your Pull Options - See Page 35



NEW! AR Arcadia **AE** American Elm w/Silver Pulls White w/Silver Pulls (†Select SKUs) (†Select SKUs)



CG Coastal Gray w/Silver Pulls



ES Espresso MW Modern Walnut



MH Mahogany

w/Silver Pulls w/Silver Pulls

w/Black Pulls





CH Cherry w/Black Pulls

WH White w/Silver Pulls

MA Maple w/Black Pulls

Note: **NEW!** Arcadia White & American Elm <u>only</u> available for select SKUs. Select SKUs are notated by a † mark at the end of their SKU.





L Shape Typical OSTYP318 Total List: \$2,496.00 72"W x 72"D x 291/2"H

Excludes Seating & Accessories

Pictured w/Oslo Seating



OSTYP318 | Components

SKU#	QTY	DESCRIPTION	WxDxH
OS134	1	Corner Desk Shell	42 x 42 x 29½
OS179†	2	Reversible Return	30 x 24 x 29½
OS107†	2	Hanging 3/4 Pedestal - B/F	15½ x 22 x 19

OSTYP318 available in CH Cherry, MH Mahogany, ES Espresso, MW Modern Walnut & CG Coastal Gray Only.

OSTYP318 is not available in NEW! AR Arcadia White or AE American Elm.

QTY	DESCRIPTION	WxDxH
1	Bow Front Desk Shell	71 x 36/41 x 29½
1	Bridge	42 x 24 x 29½
1	Credenza Shell	71 x 24 x 29½
2	Deluxe Full Pedestal - B/B/F	15½ x 22 x 28½
2	Storage Cabinet	35½ x 22 x 37¼
2	2 Drawer Lateral File	35½ x 22 x 29½
1	Open Hutch	71 x 15 x 36
2	Silver Frame Glass Doors (Set of 2)	17 x ¾ x 15¾
1	Tack Board (Visconti Fabric) 68% x ½ x 16½	
	1 1 1 2 2 2 1	1 Bow Front Desk Shell 1 Bridge 1 Credenza Shell 2 Deluxe Full Pedestal - B/B/F 2 Storage Cabinet 2 2 Drawer Lateral File 1 Open Hutch 2 Silver Frame Glass Doors (Set of 2)

Additional Pull Options Customize Your Pull Options - See Page 35





Rectangular Pull Silver Only

Modern Bar Pull

Modern Bar Pull Black







Modern Metro Pull

Modern Metro Pull

Modern Metro Pull







Mid-Century Pull Silver

Mid-Century Pull Black

Mid-Century Pull Gray

Note: **NEW!** Arcadia White & American Elm only available for select SKUs. Select SKUs are notated by a † mark at the end of their SKU.







OSTYP308† | Components

SKU#	QTY	DESCRIPTION	WxDxH
OS178L†	1	Desk w/Corner Extension - Lt	71 x 30/42 x 29½
OS179†	1	Reversible Return	30 x 24 x 29½
OS166†	1	Deluxe Full Pedestal - B/B/F	15½ x 22 x 28½
OS208OH†	1	Wall Mount - Open Hutch	36½ x 15 x 17
OS44SGD	1	Silver Frame Glass Doors (Set of 2)	17 x ¾ x 15¾

L Shape Typical OSTYP308†

Total List: \$3,164.00 71"W x 72"D x 65½"H **Excludes Seating & Accessories** Pictured w/Oslo Seating

OSTYP266 | Components

SKU#	QTY	DESCRIPTION	WxDxH
OST147T/OSTEP36/OS142	1	Bullet Top Unit*	72 x 36 x 29½
OS192†	1	Reversible Return	35 x 24 x 29½
OS166†	1	Deluxe Full Pedestal - B/B/F	15½ x 22 x 28½
OS720	1	Silver Post Leg	3"Dia x 28½

*Bullet Top Unit - All (3) SKUs must be ordered together (top + end panel + half gable/leg).

OSTYP266 available in ES Espresso, MA Maple, MW Modern Walnut & CG Coastal Gray Only.

Standard Pull Options Customize Your Pull Options - See Page 35



AE American Elm w/Silver Pulls



CG Coastal Grav w/Silver Pulls (†Select SKUs)



w/Silver Pulls



w/Silver Pulls













CH Cherry w/Black Pulls

WH White w/Silver Pulls

MA Maple w/Black Pulls

Note: **NEW!** Arcadia White & American Elm only available for select SKUs. Select SKUs are notated by a † mark at the end of their SKU.







OSTYP322† | Components

SKU#	QTY	DESCRIPTION W x D x H		
OS189†	1	Bow Front Desk Shell	71 x 36/41 x 29½	
OS193†	1	Bridge	35 x 24 x 29½	
OS143†	1	Credenza Shell	71 x 24 x 29½	
OS112†	1	2 Drawer Lateral File	35½ x 22 x 29½	
OS144OH†	1	Open Hutch	71 x 15 x 36	
OS44SGD	2	Silver Frame Glass Doors (Set of 2)	17 x ¾ x 15¾	
OS118	1	fack Board (Gray Fabric) 68% x ½ x 16½		

U Shape Typical OSTYP322†

Total List: \$5,087.00 71"W x 107"D x 65½"H Excludes Seating & Accessories Pictured w/Obsidian Seating

OSTYP322 available in **NEW!** AR Arcadia White, **AE** American Elm, **CH** Cherry, **ES** Espresso, **MH** Mahogany, **MW** Modern Walnut, **CG** Coastal Gray & **WH** White Only.

OSTYP112 | Components

SKU#	QTY	DESCRIPTION	WxDxH	
OS177R	1	Desk w/Corner Extension - Rt	71 x 30/36/42/48 x 29½	
OS145†	1	Reversible Return	47 x 24 x 29½	
OS166†	1	Deluxe Full Pedestal - B/B/F	15½ x 22 x 28½	
OS114†	1	Combo Lateral File - B/B/F	31 x 22 x 29½	

OSTYP112 available in CH Cherry, ES Espresso, MH Mahogany, MW Modern Walnut, CG Coastal Gray & WH White Only.

Additional Pull Options

Customize Your Pull Options - See Page 35



1



Rectangular PullSilver Only

Modern Bar Pull Silver

Modern Bar Pull Black







Modern Metro Pull Silver

Modern Metro Pull

Black

Modern Metro Pull Gray








Mid-Century Pull Silver

Mid-Century Pull Black

Mid-Century Pull Gray

Note: **NEW!** Arcadia White & American Elm <u>only</u> available for select SKUs. Select SKUs are notated by a † mark at the end of their SKU.







OSTYP328† | Components

¢Η
x 29½
x 28½
¢ 28
29½
29½
28½
36
29½
15¾
371/4
36¼
161/2

SKU#	QTY	DESCRIPTION	WxDxH
OS178L†	1	Desk w/Corner Extension - Lt	71 x 30/42 x 29½
OS179†	1	Reversible Return	30 x 24 x 29½
OS166†	1	Deluxe Full Pedestal - B/B/F	15½ x 22 x 28½

Standard Pull Options Customize Your Pull Options - See Page 35



NEW! AR Arcadia **AE** American Elm



White w/Silver Pulls (†Select SKUs)

w/Silver Pulls (†Select SKUs)

CG Coastal Gray w/Silver Pulls



ES Espresso w/Silver Pulls

MW Modern Walnut w/Silver Pulls

MH Mahogany w/Black Pulls







CH Cherry w/Black Pulls

WH White w/Silver Pulls

MA Maple w/Black Pulls

U Shape Typical OSTYP328†

Total List: \$8,833.00 112"W x 107"D x 651/2"H Excludes Seating & Accessories Pictured w/Orion Seating Stocked in NEW! AR, AE, CG & ES Only

Note: **NEW!** Arcadia White & American Elm only available for select SKUs. Select SKUs are notated by a † mark at the end of their SKU.

OSTYP328 available in NEW! AR Arcadia White, AE American Elm, ES Espresso & CG Coastal Gray Only.







OSTYP24† | Components

SKU#	QTY	DESCRIPTION	WxDxH
OS181R†	1	Credenza w/Corner Ext - Rt	66 x 24/36 x 29½
OS179†	1	Reversible Return	30 x 24 x 29½
OS166†	1	Deluxe Full Pedestal - B/B/F	15½ x 22 x 28½
OS140OH†	1	Open Hutch	66 x 15 x 36
OS40SGD	1	Silver Frame Glass Doors (Set of 2)	18 x ½ x 15¾
OS117	1	Tack Board (Visconti Fabric)	64 x ½ x 16½
OS207†	1	Wardrobe Unit	24¼ x 23¾ x 65½

Note: **NEW!** Arcadia White & American Elm <u>only</u> available for select SKUs. Select SKUs are notated by a † mark at the end of their SKU.

L Shape Typical OSTYP24†

Total List: \$5,940.00 90¼"W x 66"D x 65½"H Excludes Seating & Accessories Pictured w/NEW! Starlight Seating

OSTYP316 | Components

SKU#	QTY	DESCRIPTION	WxDxH
OS143†	1	Credenza Shell	71 x 24 x 29½
OSTULEG30	2	Unite Leg Base	29½ x 115/16 x 28½
OSTCBBSINGLE	2	Connector Beam Bracket	
OSTADJMDB4872	1	Adj. Support Beam - For Top	43 x 1 x 2
OST2436†	1	Return Top	36 x 24 x 1
OST3072†	1	Rectangular Top	72 x 30 x 1
OS166†	1	Deluxe Full Pedestal - B/B/F	15½ x 22 x 28½
OS144OH†	1	Open Hutch	71 x 15 x 36
OS44LD†	1	Laminate Doors (Set of 2)	17 x ¾ x 15¾
OSGBM1769	1	Magnetic Glass White Board	68½ x ½ x 16½
OSTFBBK	4	Black Flat Brackets	
OSTLMP66	1	Laminate Modesty Panel	66 x ¾ x 18

OSTYP316 is <u>not available</u> in NEW! AR Arcadia White or AE American Elm.

Additional Pull Options

Customize Your Pull Options - See Page 35







Rectangular PullSilver Only

Modern Bar Pull Silver

Modern Bar Pull Black







Modern Metro Pull Silver

Modern Metro Pull Black

Modern Metro Pull Gray







Mid-Century Pull Silver

Mid-Century Pull Black

Mid-Century Pull







OSTYP317† | Components

SKU#	QTY	DESCRIPTION	WxDxH
OST4172†	4	Standing Table	72 x 30 x 41%

OSTYP317 available in NEW! AR Arcadia White, AE American Elm, ES Espresso, MW Modern Walnut, CG Coastal Gray & WH White Only.

Multi-Person Typical OSTYP317†

Total List: \$5,064.00 144"W x 60"D x 41"H **Excludes Seating & Accessories** Pictured w/NEW! Shay Seating

Note: **NEW!** Arcadia White & American Elm **only** available for select SKUs. Select SKUs are notated by a † mark at the end of their SKU.

OSTYP170 | Components

SKU#	QTY	DESCRIPTION	WxDxH
OS178L†	1	Desk w/Corner Extension - Lt	71 x 30/42 x 29½
OS178R†	1	Desk w/Corner Extension - Rt	71 x 30/42 x 29½
OS143†	2	Credenza Shell	71 x 24 x 29½
OS142†	4	Half Legs	12% x 1 x 28
OS166†	2	Deluxe Full Pedestal - B/B/F	15½ x 22 x 28½
OST147T	1	Bullet Top	72 x 36 x 1
OS720	1	Silver Post Leg	3"Dia x 28½
OST72MSBK	1	Black Stiffener Support (Set of 2)	60¼ x 2¼ x 1
OSTFBBK	3	Black Flat Brackets	

OSTYP170 available in CG Coastal Gray, ES Espresso, MA Maple & MW Modern Walnut Only.

Note: **OSTYP170** is based on a two-person workstation set-up. For a four-person workstation, please double the amount as needed.

Standard Pull Options Customize Your Pull Options - See Page 35



NEW! AR Arcadia White w/Silver Pulls (†Select SKUs)



AE American Elm w/Silver Pulls (†Select SKUs)



CG Coastal Gray w/Silver Pulls







w/Silver Pulls

CH Cherry

w/Black Pulls





MW Modern Walnut w/Silver Pulls









w/Silver Pulls

MA Maple w/Black Pulls





OSTYP154† | Components

SKU#	QTY	DESCRIPTION	WxDxH
OS143†	1	Credenza Shell	71 x 24 x 29½
OS114†	1	Combo Lateral File - B/B/F	31 x 22 x 29½
OS207†	1	Wardrobe Unit	24¼ x 23¾ x 65½
OS144OH†	1	Open Hutch	71 x 15 x 36
OS44SGD	1	Silver Frame Glass Doors (Set of 2)	17 x ¾ x 15¾
OSGBM1769	1	Magnetic Glass White Board	68½ x ½ x 16½

Simple Desk Typical OSTYP154†

Total List: \$6,178.00 951/4"W x 24"D x 651/2"H Excludes Accessories

NEW! OSTYP340† | Components

SKU#	QTY	DESCRIPTION	WxDxH
OS189†	1	Bow Front Desk Shell	71 x 36/41 x 29½
OS170†	1	Bridge	47 x 24 x 29½
OS143†	1	Credenza Shell	71 x 24 x 29½
OS144OH†	1	Open Hutch	71 x 15 x 36
OS118	1	Tack Board (Visconti Fabric)	64 x ½ x 16½
OS44SGD	2	Silver Frame Glass Doors (Set of 2)	17 x ¾ x 15¾
OS166†	1	Deluxe Full Pedestal - B/B/F	15½ x 22 x 28½
OS8363	1	3 Drawer Metal File	35½ x 19¾ x 39¾

Additional Pull Options

Customize Your Pull Options - See Page 35







Rectangular PullSilver Only

Modern Bar Pull Silver

Modern Bar Pull Black







Modern Metro Pull Silver

Modern Metro Pull Black

Modern Metro Pull







Mid-Century Pull

Mid-Century Pull Black

Mid-Century Pull Gray

Note: **NEW!** Arcadia White & American Elm <u>only</u> available for select SKUs. Select SKUs are notated by a † mark at the end of their SKU.



L Shape Typical OSTYP31†

Seating

Total List: \$2,577.00 71"W x 71"D x 291/2"H

Excludes Seating & Accessories

Pictured w/Interchangeable



OSTYP31† | Components

SKU#	QTY	DESCRIPTION	WxDxH
OS182R†	1	Credenza w/Corner Ext Rt	71 x 24/36 x 29½
OS192†	1	Reversible Return	35 x 24 x 29½
OS166†	1	Deluxe Full Pedestal - B/B/F	15½ x 22 x 28½
OS208OH†	1	Wall Mount - Open Hutch	36½ x 15 x 17
OS44LD†	1	Laminate Door (Set of 2)	17 x ¾ x 15¾

^{*}Height does not include wall mounted hutches.

Note: **NEW!** Arcadia White & American Elm <u>only</u> available for select SKUs. Select SKUs are notated by a † mark at the end of their SKU.

OSTYP239 | Components

SKU#	QTY	DESCRIPTION	WxDxH
OST147T/OSTEP36/OS142	1	Bullet Top Unit*	72 x 36 x 29½
OS720	1	Silver Post Leg	3"Dia x 28½
OS197†	1	Bridge	42 x 24 x 29½
OS143†	1	Credenza Shell	71 x 24 x 29½
OS107†	1	Hanging 3/4 Pedestal - B/F	15½ x 22 x 19
OS144OH†	1	Open Hutch	71 x 15 x 36
OS44SGD	1	Silver Frame Glass Doors (Set of 2)	17 x ¾ x 15¾
OSGBM1769	1	Magnetic Glass White Board	68½ x ½ x 16½

*Bullet Top Unit - All (3) SKUs must be ordered together (top + end panel + half gable/leg).

OSTYP239 available in **ES** Espresso, **MA** Maple, **MW** Modern Walnut & **CG** Coastal Gray Only.

Standard Pull OptionsCustomize Your Pull Options - See Page 35





-









ES Espresso

w/Silver Pulls





CH Cherry w/Black Pulls

WH White w/Silver Pulls

MA Maple w/Black Pulls







OSTYP89† | Components

SKU#	QTY	DESCRIPTION	WxDxH	
OS101†	1	Desk Shell	71 x 36 x 29½	
OS145†	1	Reversible Return	47 x 24 x 29½	
OS166†	1	Deluxe Full Pedestal - B/B/F	15½ x 22 x 28½	
OS175†	1	Deluxe Full Pedestal - F/F	15½ x 22 x 28½	
OS144OH†	1	Open Hutch	71 x 15 x 36	
OS44SGD	1	Silver Frame Glass Doors (Set of 2)	17 x ¾ x 15¾	
OS118	1	Tack Board (Visconti Fabric)	68% x ½ x 16½	

L Shape Typical OSTYP89†

Total List: \$4,233.00 71"W x 83"D x 65½"H Excludes Seating & Accessories Pictured w/Ryde Big & Tall Seating

OSTYP88† | Components

SKU#	QTY	DESCRIPTION	WxDxH
OS189†	1	Bow Front Desk Shell	71 x 36/41 x 29½
OS193†	1	Bridge	35 x 24 x 29½
OS182R†	1	Credenza w/Corner Ext Rt	71 x 24/36 x 29½
OS166†	1	Deluxe Full Pedestal - B/B/F	15½ x 22 x 28½
OS144OH†	1	Open Hutch	71 x 15 x 36
OS44SGD	1	Silver Frame Glass Doors (Set of 2)	17 x ¾ x 15¾
OSGBM1769	1	Magnetic Glass White Board	68½ x ½ x 16½

Additional Pull Options

Customize Your Pull Options - See Page 35



-



Rectangular Pull Mo Silver Only

Modern Bar Pull
Silver
Modern Bar Pull
Black







Modern Metro Pull Silver

Modern Metro Pull Black

Modern Metro Pull Gray







Mid-Century Pull Silver

Mid-Century Pull Black

Mid-Century Pull Gray

Note: **NEW!** Arcadia White & American Elm <u>only</u> available for select SKUs. Select SKUs are notated by a † mark at the end of their SKU.





U Shape Typical OSTYP263†Total List: \$2,615.00
66"W x 106½"D x 29½"H

Excludes Seating & Accessories

Pictured w/Interchangeable Seating



OSTYP263† | Components

SKU#	QTY	DESCRIPTION	WxDxH
OS187†	1	Bow Front Desk Shell	66 x 30/35½ x 29½
OS166†	1	Deluxe Full Pedestal - B/B/F	15½ x 22 x 28½
OS170†	1	Bridge	47 x 24 x 29½
OS111†	1	Credenza Shell	66 x 24 x 29½

Note: **NEW!** Arcadia White & American Elm <u>only</u> available for select SKUs. Select SKUs are notated by $a \dagger mark$ at the end of their SKU.

OSTYP329 | Components

SKU#	QTY	DESCRIPTION	WxDxH
OS207†	1	Wardrobe Unit	24¼ x 23¾ x 65½
OS143†	1	Credenza Shell	71 x 24 x 29½
OS114†	1	Combo Lateral File - B/B/F	31 x 22 x 29½
OS144OH†	1	Open Hutch	71 x 15 x 36
OS118	1	Tack Board (Gray Fabric)	68% x ½ x 16½
OS193†	1	Bridge	35 x 24 x 29½
OS177L	1	Desk w/Corner Extension - Lt	71 x 30/36/42/48 x 29½
OS44SGD	1	Silver Frame Glass Doors (Set of 2) 17 x ¾ x 1	

OSTYP329 available in CH Cherry, ES Espresso, MH Mahogany, MW Modern Walnut, CG Coastal Gray & WH White Only.

Standard Pull OptionsCustomize Your Pull Options - See Page 35





AE American Elm w/Silver Pulls (†Select SKUs)



CG Coastal Gray w/Silver Pulls





ES Espresso w/Silver Pulls

MW Modern Walnut w/Silver Pulls

MH Mahogany w/Black Pulls







CH Cherry w/Black Pulls

WH White w/Silver Pulls

MA Maple w/Black Pulls





OSTYP238 | Components

SKU#	QTY	DESCRIPTION	WxDxH
OS177L	1	Desk w/Corner Extension - Lt	71 x 30/36/42/48 x 29½
OS193†	1	Bridge	35 x 24 x 29½
OS143†	1	Credenza Shell	71 x 24 x 29½
OS166†	1	Deluxe Full Pedestal - B/B/F	15½ x 22 x 28½
OS144OH†	1	Open Hutch	71 x 15 x 36
OS44SGD	2	Silver Frame Glass Doors (Set of 2)	17 x ¾ x 15¾
OS118	1	Tack Board (Gray Fabric)	68% x ½ x 16½
OS161	1	Corner Bookcase	15 x 15 x 36
OS160	1	Corner Bookcase	24 x 24 x 29½

U Shape Typical OSTYP238

Total List: \$5,998.00 95"W x 107"D x 65½"H Excludes Accessories

OSTYP238 available in CH Cherry, ES Espresso, MH Mahogany, MW Modern Walnut & CG Coastal Gray Only.

OSTYP245† | Components

SKU#	QTY	DESCRIPTION	WxDxH
OS189†	1	Bow Front Desk Shell	71 x 36/41 x 29½
OS193†	1	Bridge	35 x 24 x 29½
OS182R†	1	Credenza w/Corner Ext Rt	71 x 24/36 x 29½
OS166†	1	Deluxe Full Pedestal - B/B/F	15½ x 22 x 28½
OS144OH†	1	Open Hutch	71 x 15 x 36
OS44LD†	2	Laminate Door (Set of 2)	17 x ¾ x 15¾
OS118	1	Tack Board (Gray Fabric)	68% x ½ x 16½

Additional Pull Options

Customize Your Pull Options - See Page 35







Rectangular Pull Silver Only

Modern Bar Pull Silver

Modern Bar Pull Black







Modern Metro Pull Silver

Modern Metro Pull Black

Modern Metro Pull Gray







Mid-Century Pull Silver

Mid-Century Pull Black

Mid-Century Pull Gray

Note: **NEW!** Arcadia White & American Elm <u>only</u> available for select SKUs. Select SKUs are notated by a † mark at the end of their SKU.







OSTYP246† | Components

SKU#	QTY	DESCRIPTION	WxDxH
OS182R†	1	Credenza w/Corner Ext Rt	71 x 24/36 x 29½
OS192†	1	Reversible Return	35 x 24 x 29½
OS144OH†	1	Open Hutch	71 x 15 x 36
OS44SGD	1	Silver Frame Glass Doors (Set of 2)	17 x ¾ x 15¾
OS118	1	Tack Board (Gray Fabric)	68% x ½ x 16½
OS166†	1	Deluxe Full Pedestal - B/B/F	15½ x 22 x 28½

L Shape Typical OSTYP246†


Total List: \$3,515.00 71"W x 71"D x 65½"H Excludes Seating & Accessories Pictured w/Ryde Big & Tall Seating

OSTYP200† | Components

SKU#	QTY	DESCRIPTION	WxDxH
OS169NTT†	3	Reception Desk Shell	71 x 30 x 40½
OS107†	3	Hanging 3/4 Pedestal - B/F	15½ x 22 x 19

Standard Pull Options

Customize Your Pull Options - See Page 35





CH Cherry w/Black Pulls **WH** White w/Silver Pulls

MA Maple w/Black Pulls

Note: **NEW!** Arcadia White & American Elm <u>only</u> available for select SKUs. Select SKUs are notated by a†mark at the end of their SKU.







OSTYP265† | Components

SKU#	QTY	DESCRIPTION	WxDxH
OS2044OH†	2	Wall Mounted Open Hutch	71 x 15 x 17
OS44LD†	4	Laminate Door (Set of 2)	17 x ¾ x 15¾
OS182L†	2	Credenza w/Corner Ext Lt.	71 x 24/36 x 29½
OS192†	2	Reversible Return	35 x 24 x 29½
OS166†	2	Deluxe Full Pedestal - B/B/F	15½ x 22 x 28½

Note: **NEW!** Arcadia White & American Elm **only** available for select SKUs. Select SKUs are notated by a † mark at the end of their SKU.

Multi-Person Typical OSTYP265†

Total List: \$6,088.00 142"W x 71"D x 291/2"H **Excludes Seating & Accessories** Pictured w/Oslo Seating

OSTYP74 | Components

SKU#	QTY	DESCRIPTION	WxDxH
OS189†	1	Bow Front Desk Shell	71 x 36/41 x 29½
OS166†	2	Deluxe Full Pedestal - B/B/F	15½ x 22 x 28½
OS150	2	Personal Unit	17¾ x 23¾ x 65½
OS150151SGD	2	Glass Cabinet Doors	18 x ½ x 65½
OS113†	2	Storage Cabinet	35½ x 22 x 29½
OS113SGD	2	Glass Cabinet Doors (Set of 2)	17¾ x ½ x 29½
OS110†	1	Credenza Top	71 x 22 x 1
OS2044OH†	1	Wall Mounted Open Hutch	71 x 15 x 17
OS44SGD	2	Silver Frame Glass Doors (Set of 2)	17 x ¾ x 15¾
OS118	1	Tack Board (Gray Fabric)	68% x ½ x 16½
OSPULLHLSI	12	Silver Crescent Pulls	7 x 1 x 1

Note: Typical sold with optional pulls - See Page 35 for standard pulls.

OSTYP74 is not available in NEW! AR Arcadia White or **AE** American Elm.

Additional Pull Options Customize Your Pull Options - See Page 35







Rectangular Pull Silver Only

Modern Bar Pull Silver

Modern Bar Pull Black







Modern Metro Pull

Modern Metro Pull

Modern Metro Pull Gray







Mid-Century Pull Silver

Mid-Century Pull

Mid-Century Pull





OSTYP56† | Components

SKU#	QTY	DESCRIPTION	WxDxH
OS101†	1	Desk Shell	71 x 36 x 29½
OS170†	1	Bridge	47 x 24 x 29½
OS143†	1	Credenza Shell	71 x 24 x 29½
OS112†	1	2 Drawer Lateral File	35½ x 22 x 29½
OS144OH†	1	Open Hutch	71 x 15 x 36
OS44LD†	2	Laminate Door (Set of 2)	17 x ¾ x 15¾
OS118	1	Tack Board (Gray Fabric)	68% x ½ x 16½

U Shape Typical OSTYP56†

Total List: \$4,367.00 71"W x 107"D x 65½"H Excludes Seating & Accessories Pictured w/Oslo Seating

OSTYP127† | Components

SKU#	QTY	DESCRIPTION	WxDxH
OS101†	1	Desk Shell	71 x 36 x 29½
OS145†	1	Reversible Return	47 x 24 x 29½
OS166†	1	Deluxe Full Pedestal - B/B/F	15½ x 22 x 28½
OS175†	1	Deluxe Full Pedestal - F/F	15½ x 22 x 28½
OS144OH†	1	Open Hutch	71 x 15 x 36
OS44SLIDESGD	2	Sliding Glass Doors	18 x ½ x 15¾
OS44RAIL	1	Rails For Sliding Glass Doors	69 x 1 x 1
OS118	1	Tack Board (Visconti Fabric)	68% x ½ x 16½

Standard Pull Options

Customize Your Pull Options - See Page 35



NEW! AR Arcadia White w/Silver Pulls (†Select SKUs)

ES Espresso

w/Silver Pulls

AE American Elm w/Silver Pulls (†Select SKUs)

CG Coastal Gray w/Silver Pulls



_



MH Mahogany







WH White



CH Cherry w/Black Pulls

WH White w/Silver Pulls

MA Maple

Note: **NEW!** Arcadia White & American Elm <u>only</u> available for select SKUs. Select SKUs are notated by a† mark at the end of their SKU.







OSTYP233† | Components

SKU#	QTY	DESCRIPTION	WxDxH
OS189†	1	Bow Front Desk Shell	71 x 36/41 x 29½
OS193†	1	Bridge	35 x 24 x 29½
OS182R†	1	Credenza w/Corner Ext Rt	71 x 24/36 x 29½
OS144OH†	1	Open Hutch	71 x 15 x 36
OS44SGD	1	Silver Frame Glass Doors (Set of 2)	17 x ¾ x 15¾
OS166†	1	Deluxe Full Pedestal - B/B/F	15½ x 22 x 28½
OSGBM1769	1	Magnetic Glass White Board	68½ x ½ x 16½

U Shape Typical OSTYP233†

Total List: \$4,514.00 71"W x 112"D x 651/2"H Excludes Seating & Accessories Pictured w/Orion & NEW! Guest Seating

OSTYP244† | Components

SKU#	QTY	DESCRIPTION	WxDxH
OS207†	1	Wardrobe Unit	24¼ x 23¾ x 65½
OS181R†	1	Credenza w/Corner Ext Rt	66 x 24/36 x 29½
OS179†	1	Reversible Return	30 x 24 x 29½
OS166†	1	Deluxe Full Pedestal - B/B/F	15½ x 22 x 28½
OS140OH†	1	Open Hutch	66 x 15 x 36
OS40LD†	1	Laminate Door (Set of 2)	16 x ½ x 15¾
OS117	1	Tack Board (Gray Fabric)	64 x ½ x 16½

Additional Pull Options

Customize Your Pull Options - See Page 35



-



Rectangular Pull Silver Only

Modern Bar Pull Silver

Modern Bar Pull Black







Modern Metro Pull Silver

Pull Modern Metro Pull Black

Modern Metro Pull Gray







Mid-Century Pull Silver

Mid-Century Pull Black

Mid-Century Pull

Note: **NEW!** Arcadia White & American Elm <u>only</u> available for select SKUs. Select SKUs are notated by a† mark at the end of their SKU.







OSTYP264† | Components

SKU#	QTY	DESCRIPTION	WxDxH
OS189†	1	Bow Front Desk Shell	71 x 36/41 x 29½
OS170†	1	Bridge	47 x 24 x 29½
OS143†	1	Credenza Shell	71 x 24 x 29½
OS166†	2	Deluxe Full Pedestal - B/B/F	15½ x 22 x 28½
OS144OH†	1	Open Hutch	71 x 15 x 36
OS44LD†	2	Laminate Door (Set of 2)	17 x ¾ x 15¾

U Shape Typical OSTYP264†

Total List: \$4,359.00 71"W x 112"D x 651/2"H Excludes Seating & Accessories Pictured w/Merak Seating

OSTYP243† | Components

SKU#	QTY	DESCRIPTION	WxDxH
OS189†	1	Bow Front Desk Shell	71 x 36/41 x 29½
OS170†	1	Bridge	47 x 24 x 29½
OS143†	1	Credenza Shell	71 x 24 x 29½
OS166†	1	Deluxe Full Pedestal - B/B/F	15½ x 22 x 28½
OS144OH†	1	Open Hutch	71 x 15 x 36
OS44SGD	2	Silver Frame Glass Doors (Set of 2)	17 x ¾ x 15¾
OS118	1	Tack Board (Gray Fabric)	68% x ½ x 16½
OS112†	1	2 Drawer Lateral File	35½ x 22 x 29½
OS152†	1	Storage Cabinet	35½ x 22 x 37¼
OS152SGD	1	Silver Frame Glass Doors (Set of 2)	17½ x ½ x 36¼

Standard Pull Options

Customize Your Pull Options - See Page 35



NEW! AR Arcadia White w/Silver Pulls (†Select SKUs)



AE American Elm w/Silver Pulls (†Select SKUs)



CG Coastal Gray w/Silver Pulls



ES Espresso

w/Silver Pulls







w/Black Pulls

MW Modern Walnut w/Silver Pulls







CH Cherry w/Black Pulls

WH White w/Silver Pulls

MA Maple w/Black Pulls

Note: NEW! Arcadia White & American Elm only available for select SKUs. Select SKUs are notated by a † mark at the end of their SKU.





OSTYP235† | Components

SKU#	QTY	DESCRIPTION	WxDxH
OS101†	1	Desk Shell	71 x 36 x 29½
OS166†	1	Deluxe Full Pedestal - B/B/F	15½ x 22 x 28½
OS175†	1	Deluxe Full Pedestal - F/F	15½ x 22 x 28½

Note: **NEW!** Arcadia White & American Elm <u>only</u> available for select SKUs. Select SKUs are notated by a† mark at the end of their SKU.

Simple Desk Typical OSTYP235†

Total List: \$2,149.00 71"W x 36"D x 29½"H Excludes Seating & Accessories Pictured w/Orion & **NEW!** Guest Seating

OSTYP234† | Components

SKU#	QTY	DESCRIPTION	WxDxH
OS105†	1	Desk Shell	71 x 30 x 29½
OS166†	1	Deluxe Full Pedestal - B/B/F	15½ x 22 x 28½
OS144OH†	1	Open Hutch	71 x 15 x 36
OS44LD†	1	Laminate Door (Set of 2)	17 x ¾ x 15¾
OSGBM1769	1	Magnetic Glass White Board	68½ x ½ x 16½
OST2448†	1	Return Top	48 x 24 x 1
OST3072†	1	Rectangular Top	72 x 30 x 1
OSTULEG30	2	Unite Leg Base	29½ x 1½/6 x 28½
OSTADJMDB4872	1	Adj. Support Beam - For Top	43 x 1 x 2
OSTFBBK	4	Black Flat Brackets	
OSTCBBSINGLE	2	Connector Beam Bracket	
OST72MSBK	1	Black Stiffener Support (Set of 2)	60¼ x 2¼ x 1

Additional Pull Options

Customize Your Pull Options - See Page 35



1



Rectangular Pull Modern Bar Pull
Silver Only Silver

Modern Bar Pull Black





Modern Metro Pull Silver

Modern Metro Pull Black

Modern Metro Pull







Mid-Century Pull Silver

Mid-Century Pull Black

Mid-Century Pull

Note: Must specify color(s) when ordering combination typicals.





We take space seriously. It's why we make it easy to create a defined space with your own style utilizing Variant by OfficeSource®. Consider us the most customizable furniture experience out there. And when your office space matches comfort and self-expression, we know there's no place you'd rather be. From shoe box spaces to open floor plans, Variant will define any space with furniture that feels good,

looks good and is customized just for you. All leg options come standard with adjustable glides.



UL GREENGUARD Gold Certified products help to create a healthier indoor environment.

Configuration Examples - (Unite & Oblique Leg Styles Pictured Below) - Add any top of your choice to the below!





▲ 24"D Return Tops w/Riser + Storage

OSTYP334 Typical OSTYP335 Typical w/Ext. Support ▲ w/Oblique Leg ▶

Configuration Diagram #1

Single Desk (28½"H - Silver or Black) Single Desk (41"H - Unite Leg Only) Note: 41"H Leg (Silver Only)



w/U Support Brackets ▲

Configuration Diagram #2

L Shape Desk Available in 28½"H



w/Multi-Person Workstations

Configuration Diagram #3

L Shape Desk Available in 28½"H



Back-to-Back Workstations ▲

Configuration Diagram #4

U Shape Desk Available in 28½"H

Configuration Diagram #5

Multi-Person Workstations Available in 28½"H

 $Note: Tops, Legs \& Supports \ are \ sold \ separately \ to \ create \ more \ flexible \ work station \ options.$

Configuration Diagram #6

Back-to-Back Desks (Oblique Leg) Available in 281/2"H

Note: Gap can be left in center for wire management.



Multi-Person Workstation Pictured w/OSTYP301 Typical - Page 71



1. Choose Your Configuration

Pick a setup that works best for you and your space with Single Desk, L Shape Desk, L Shape Desk w/Desk Riser + Storage, U Shape Desk, Multi-Person Workstations & Back-To-Back Workstations options.

3. Choose Your Base Style

The skies are the limit with our **three unique leg base styles** to choose from: Unite Leg, Oblique Leg & Beveled Leg. Additional leg base options include offset square post legs, half legs and inset legs.

5. Add Additional Storage

Based on your personal storage needs, we offer several complementing options such as mobile pedestals, benching cabinets, hutches, wardrobes, lateral files, bookcases, and more!

2. Choose Your Work Surface

We have **two top shapes** and **several sizes** to choose from that are available in nine premium-grade laminate finishes.

4. Check for Available Supports

Make sure that when you are ordering certain work surface tops or bases that you are ordering the necessary beams and brackets for your desired configuration.


6. Organize With Accessories

If you don't enjoy the look of wires cluttering your defined space or clients staring at your legs, we offer several wire management and modesty panel options for your privacy and comfort.





Note: NEW! Arcadia White & American Elm only available for select SKUs. Select SKUs are notated by a † mark at the end of their SKU.







UNITE STYLE BASES

Unite Legs available in two heights: 281/2 & 41"H. Also, available with an adjustable height base - 24-281/2"H.



A Unite Leg Bases - 281/2"H

OSTULEG24	(For 24"D Tops)	\$326.00
OSTULEG30	(For 30"D Tops)	\$341.00
OSTULEG36	(For 36"D Tops)	\$464.00
OSTULEG48	(For (2) 24"D Tops)	\$492.00
OSTULEG60	(For (2) 30"D Tops)	\$522.00

Available in **BK** Matte Black or **SI** Silver



OPTIONAL CASTERS

Optional Leg Casters (For Unite Adj. Height Leg Bases Only)

OSTULEGCASTERS

Available in **BK** Black



B Unite Leg Bases - 41"H

OSTULEG2441A1 (For 24"D Tops)	\$375.00
OSTULEG3041 (For 30"D Tops)	\$384.00
OSTULEG3641 (For 36"D Tops)	\$506.00

Available in SI Silver

Note: 41"H Legs require additional **OSTADJMDB4872** adjustable beam.

C Unite Adjustable Height Leg Bases - 24 - 28½"H OSTULEG2485H (For 24"D Tops) \$362.00 ea.

Available in BK Matte Black or SI Silver

DESK RISERS

Desk risers are used when using modular storage.

D Desk Riser

OSTDR2430 (For 24"D & 30"D Tops) \$207.00 Available in **BK** Matte Black or **SI** Silver
Note: **OSTCBBSINGLE** is included with the desk riser.

E Low Desk Riser - 31/4"H
OSTLDR2430 (For 24"D & 30"D Tops) \$174.00

Available in BK Matte Black or SI Silver







Adjustable Beam OSTADJMDB4872

(Extends for Desks 48-72"W) List: \$181.00 ea.

OSTADJMDB7896

(Extends for Desks 78-96"W & 48"W Bridge Tops)
List: \$224.00 ea.



Beam Cover OSTMDB72C

(Cover to Conceal Adj. Beam & Hardware - For 72"W Tops Only) List: \$154.00 ea.



Return Bracket

OSTRBB (For Adjustable Beams) List: \$64.00 ea. Note: Includes (2) OSTFB.



Connector Beam Bracket OSTCBBSINGLE

(Required For Unite Leg Bases) List: \$56.00 ea.

Note: 1 or 2 required depending on usage.



Connector Beam Bracket OSTCBBEV

(Required For Beveled Leg Bases) List: \$83.00 ea.

Note: 1 or 2 required depending on usage.

Note: All bases require beams & brackets. See Page 117.

BEVELED STYLE LEG BASES

F Beveled Leg Bases - 28%6"H

beveled Leg bases - 20716 H			
OSTLEGBV24	(For 24"D Tops)	\$448.00	
OSTLEGBV30	(For 30"D Tops)	\$501.00	
OSTLEGBV36	(For 36"D Tops)	\$626.00	
OSTLEGBV48	(For (2) 24"D Tops)	\$750.00	
OSTLEGBV60	(For (2) 30"D Tops)	\$827.00	

Available in **BK** Matte Black or **SI** Silver

OFFSET SQUARE POST LEG

Offset post legs are used for bullet tops & other freestanding/training tables

G Offset Square Leg OSTSQPOSTLEG

List: \$253.00 ctn.

Available in **BK** Matte Black or **SI** Silver Note: Priced and sold as (2) per carton.



Metal Finishes



SI Silver



OBLIQUE STYLE BASES

Oblique Legs available in two heights: 281/2 & 41"H. Oblique legs sold separately from leg mounts. Note: Please be sure to order both legs and mounts at time of purchase.







Metal Oblique Legs With Mounts

Wood Oblique Legs With Mounts

Metal 41"H Oblique Legs With Mounts & Support Leg Kit

A Oblique Leg Bases - 281/2"H

OSTVAMETLEG \$140.00 (Metal Legs) **OSTVAWLEG** (Wood Legs) \$154.00

Available in **BK** Matte Black, **SI** Silver, **MW** Modern Walnut & CG Coastal Grav.

Note: Oblique legs require OSTVALEGM leg mounts.

B Oblique Leg Bases - 41"H **OSTVAMETLEG41A1** (Metal Legs)

Available in BK Matte Black or SI Silver

Note: 41"H Metal Oblique Legs require support leg kits. Legs require at least (2) Adjustable Beams when used.

REQUIRED SUPPORTS - 41"H LEGS

Support Leg Kit (For 41"H Oblique Legs Only)

OSTVALEGM243041CB (24-30")\$245.00 OSTVALEGM364241CB (36-42")\$332.00 OSTVALEGM486041CB \$451.00 (48-60")

Available in **BK** Matte Black or **SI** Silver Note: Contains cross beam & leg mount.



HALF & INSET LEGS

E Half Leg - 281/2"H **OSTULEGHALF**

\$271.00

\$737.00

(For 24"D & 30"D Tops)

F Inset Lea - 28½"H

& OSTMBMBC Brackets)

Available in **SI** Silver

OSTULEG4860ILCMB

Available in BK Matte Black or SI Silver

(Includes a removable wire management cover

Ideal For Shared Single Depth Work Surfaces. Allows More Leg Room.

Ideal For Shared Double Depth Work Surfaces. Allows More Leg Room.

Note: Flat Bracket can be shipped by a small package carrier. 🌆



Inset Legs Pair Well With Unite Leg Bases

Oblique Wood Leg Base Finishes

ADDITIONAL SUPPORTS

G Return Support **OSTRETSUPPORT**

10%"W x 7"D x 2%"H List: \$87.00 ea.



H

Includes (2) Flat Plates

Return supports are to make a table under 42" or any other configuration where a beam cannot be used due to shorted or odd lengths.

H Stiffener Support

OST60MSBK (For 60"D Tops)

List: \$112.00 ctn.

OST72MSBK (For 72"D Tops) List: \$140.00 ctn.

Stiffener is a beam used to prevent any sagging of table tops. Note: OST60MSBK & OST72MSBK priced (2) per carton.

| Flat Bracket **OSTFBBK**

List: \$28.00 ea.



Note: All bases require beams & brackets. See Page 117.

AVAILABLE SUPPORTS

Adjustable Beam OSTADJMDB4872 (Extends for Desks 48-72"W) List: \$181.00 ea. OSTADJMDB7896 (Extends for Desks 78-96"W & 48"W Bridge Tops) List: \$224.00 ea.

Beam Cover

OSTMDB72C

List: \$154.00 ea.

Return Bracket

List: \$64.00 ea.

Note: Includes (2) OSTFB.

Oblique Leg Mounts

OSTVALEGM2430 (For 24-30"D Tops)

OSTVALEGM3642

List: \$140.00 ea.

(For 36-42"D Tops)

(For 48-60"D Tops)

List: \$253.00 ea.

Wood Oblique Leas.

OSTMBMBC (Pair)

List: \$70.00 ea.

Note: Required for both Metal &

(Required For Oblique Only When Shared)

Connector Beam Bracket

List: \$169.00 ea. OSTVALEGM4860

(Cover to Conceal Adj. Beam

& Hardware - For 72"W Tops Only)

OSTRBB (For Adjustable Beams)

Metal Leg Base Finishes









MW Modern Walnut





RECTANGULAR DESK TOPS

OST2436†	36"W x 24"D	\$315.00
OST2448†	48"W x 24"D	\$360.00
OST2460†	60"W x 24"D	\$405.00
OST2466†	66"W x 24"D	\$443.00
OST2472†	72"W x 24"D	\$443.00
OST3048†	48"W x 30"D	\$393.00
OST3060†	60"W x 30"D	\$487.00
OST3066†	66"W x 30"D	\$519.00
OST3072†	72"W x 30"D	\$519.00
OST3672†	72"W x 36"D	\$628.00

RETURN TOPS

(36 - 48" Wic	le)			
OST2436†	36"W x 24"D	\$315.00		
OST2442†	42"W x 24"D	\$344.00		
OST2448†	48"W x 24"D	\$360.00		
(60 - 72" Wide)				

OST2460†	60"W x 24"D	\$405.00
OST2466†	66"W x 24"D	\$443.00
OST2472†	72"W x 24"D	\$443.00



OST131T 66"W x 30"D \$472.00 **OST147T** 72"W x 36"D \$578.00

OST131T is available in ES Espresso, MA Maple, MW Modern Walnut & CG Coastal Gray Only.

OST147T is available in ES Espresso, MA Maple, MW Modern Walnut & CG Coastal Gray Only.

Note: Rectangular Desk & Return Tops Require Beams & Brackets. See Page 117.





CABLE MANAGEMENT ACCESSORIES

CMS03 (Spine)

30" Flexible Cord Concealer \$103.00 Available in SI Silver

OSWTSINGLE

18" Single Wire Mesh Tray \$239.00 Available in **BK** Black

OSTPC18

18" Power Trough w/Cover \$93.00 Available in **BK** Black





Easily Conceal Your Troublesome Wires & Cords With A Flexible 30" Spine Cord Concealer!

MODESTY PANELS

Metal Perforated Modesty Panels - 11/2"D x 15"H

(18"H w/Included Brackets)

OSMMP1853 53" Wide \$183.00 OSMMP1865 65" Wide \$213.00

Available in **BK** Matte Black & **SI** Silver

Laminate Modesty Panels - 3/4"D x 18"H

54" Wide OSTLMP54 \$240.00 OSTLMP66 \$255.00 66" Wide

Available in CH Cherry, MH Mahogany, ES Espresso, MA Maple, MW Modern Walnut, CG Coastal Gray & WH White Only.





(Includes Brackets)

(Includes L Brackets)





















AR Arcadia White NEW! (†Select SKUs)

AE American Elm (†Select SKUs)

CG Coastal Gray

ES Espresso

MW Modern Walnut

MH Mahogany

CH Cherry (Select SKUs)

WH White

MA Maple (Select SKUs)



LAMINATE LATERALS



2 Drawer Cabinet OS1012+* 351/2"W x 22"D x 22"H

List: \$1,359.00



OS2013†* 351/2"W x 22"D x 22"H

List: \$824.00

Top Cushion

List: \$445.00

OSCUSH2136**

**Requires OS109 or OS110

Available in BL Celestial

Blue & GK Dark Gray

*OS1012 & OS2013 - Top not included. Requires OS109 or OS110 if freestanding.



File Top (For OS1012 or OS2013) OS109† - 351/2"W List: \$239.00

Credenza Top (For OS1012 or OS2013) OS110+ - 71"W List: \$325.00

OS110 sits on top of/can be applied to (2) **OS112**, (2) **OS172**, (2) **OS113**, (2) OS1012. (2) OS2013 or (2) OS152.

Note: OS109 is available in NEW! AR Arcadia White, AE American Elm, ES Espresso, MW Modern Walnut, CG Coastal Gray & WH White Only.

Laminate finishes available in NEW! AR Arcadia White, AE American Elm, CH Cherry, MH Mahogany, ES Espresso, MA Maple, MW Modern Walnut, CG Coastal Gray & WH White.

LAMINATE PEDESTALS





Top Cushion D

Mobile Laminate Pedestal w/Ontional

A OS166† (Box/Box/File) 151/2"W x 22"D x 281/2"H List: \$696.00

B OS175† (File/File) 151/2"W x 22"D x 281/2"H List: \$714.00

C Mobile Laminate Pedestal OS1007† (Box/File) (Casters Included) 16"W x 221/2"D x 221/2"H List: \$769.00

BL Celestial Blue

GK Dark Gray

D Pedestal Top Cushion **OSCUSH1623** (For OS1007) List: \$237.00

Available in **BL** Celestial Blue & **GK** Dark Gray

Laminate finishes available in NEW! AR Arcadia White, AE American Elm, CH Cherry, MH Mahogany, ES Espresso, MA Maple, MW Modern Walnut, CG Coastal Gray & WH White.

MINI LEG BASES



Angled Wood Mini Legs OSTAWRLEG (Set of 4) List: \$120.00

Available in NO Natural Oak, MW Modern Walnut & CG Coastal Gray.



Straight Metal Mini Legs **OSTSMRLEG** (Set of 4) List: \$171.00

Available in BK Matte Black or SI Silver

Note: Mini Legs can be shipped by a small package carrier.







METAL PEDESTALS



Metal Pedestals OSCPSBBF (Box/Box/File) OSCPSFF (File/File) 15"W x 22"D x 26¾"H List: \$676.00 ea.

Pedestal Top Cushion OSCUSH1522 (For OSCPS Peds)

List: \$221.00

Available in **BL** Celestial Blue & GK Dark Gray



Includes counter weights on all metal pedestal units

Mobile Metal Pedestal **OSCPSBF**

(Casters Included) 15"W x 22"D x 221/4"H List: \$602.00

Optional Casters (Set of 4) **OSCPPCASTERS**


List: \$54.00



Available in **BK** Black, **CR** Charcoal, **GT** Light Gray, **SI** Silver & **WH** White. CPSBF: WH White, BK Black & SI Silver Only.



Note: NEW! Arcadia White & American Elm only available for select SKUs. Select SKUs are notated by a † mark at the end of their SKU.



WALL MOUNTED OPEN HUTCHES





15"D x 17"H List: \$562.00

Note: Doors not included.









Open Hutch (71" Wide)

Open Hutch - 31"W OS209OH

15"D x 17"H List: \$519.00

Note: Doors not included.

OS2044OH† 15"D x 17"H List: \$946.00

Note: Doors not included.

Open Hutch - 71"W

Available in NEW! AR Arcadia White, AE American Elm, CH Cherry, MH Mahogany, ES Espresso, MA Maple, MW Modern Walnut, CG Coastal Gray & WH White.

OPEN HUTCHES & REQUIRED SUPPORTS



A Open Hutch (Requires Supports)

OS1044OH† 71"W x 15"D x 17"H \$950.00

Note: Doors & supports not included.

Note: **OS1044OH** is not compatible with the optional sliding glass doors.

B Hutch Supports (Pair) **OSTLPHS27** - 27"H

OSTLPHS20 - 20"H

\$405.00 \$341.00

Available in **BK** Matte Black or **SI** Silver



Pre-drilled holes for easy support assembly.

OPTIONAL HUTCH DOORS



Optional Laminate Doors OS41LD† (For OS209OH & OS141OH - Set of 2) List: \$80.00

OS44LD†* (Set of 2) List: \$83.00

*Note: All hutch door SKUs beginning with **OS44** are for OS144OH, OS1044OH, OS2044OH & OS208OH.

Available in NEW! AR Arcadia White, AE American Elm, CH Cherry, MH Mahogany, ES Espresso, MA Maple, MW Modern Walnut, CG Coastal Gray & WH White.

Note: NEW! Arcadia White & American Elm only available for select SKUs. Select SKUs are notated by a † mark at the end of their SKU.



Optional Silver Framed Glass Doors OS41SGD (For OS209OH & OS141OH) OS44SGD* (Set of 2) List: \$373.00 ea.

Optional Sliding Glass Doors OS44SLIDESGD* (2 Door Span)

List: \$256.00

OS44RAIL (Rails for OS144OH & OS2044OH) List: \$150.00

Note: **OS1044OH** are not compatible with the sliding glass doors.



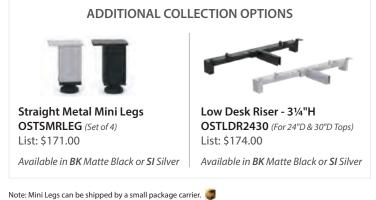




72" x 71" Unite Leg L Shape Workstation:

Rectangular Top: OST3072†, Unite Leg Base: OSTULEG30, Adjustable Beam: OSTADJMDB4872, Connector Beam Bracket: OSTCBBSINGLE, Low Desk Riser: OSTLDR2430, Open Shelf Cabinet: OS2013†, 2 Drawer Personal Cabinet: OS1012†, Credenza Top: OS110†, Straight Metal Mini Legs: OSTSMRLEG (2) (Set of 4).







Note: NEW! Arcadia White & American Elm only available for select SKUs. Select SKUs are notated by a † mark at the end of their SKU.

(†Select SKUs)



72" x 71" Unite Leg L Shape Workstation:

Rectangular Top: OST3072†, Unite Leg Base: OSTULEG30, Adjustable Beam: OSTADJMDB4872, Connector Beam Bracket: OSTCBBSINGLE, Desk Riser: OSTDR2430, Open Shelf Cabinet: OS2013†, 2 Drawer Personal Cabinet: OS1012†, Credenza Top: OS110†, Open Hutch: OS1044OH†, Hutch Supports: OSTLPHS27, Laminate Hutch Doors: OS44LD† (Set of 2).



OfficeSource



144" x 72" Unite Leg Multi-Person Workstation:

Rectangular Tops: OST2472† (4) & OST2448† (4), Unite Leg Bases: OSTULEG48 (5), Adjustable Beams: OSTADJMDB4872 (8), Connector Beam Brackets: OSTCBBSINGLE (12), Return Brackets: OSTRBB (4), Frosted Acrylic Shields: OSTAP2466S (2), Shield Brackets: OSTSBUDMDUAL (2), Mobile Pedestal: OS1007† (4), Flat Brackets: OSTFBBK (8).





















NEW! AR Arcadia AE American Elm White w/Silver Pulls (†Select SKUs)

CG Coastal Gray **ES** Espresso MW Modern Walnut

MH Mahogany

CH Cherry

MA Maple

Note: NEW! Arcadia White & American Elm only available for select SKUs. Select SKUs are notated by a † mark at the end of their SKU.



72" x 2041/2" Unite Leg Two-Person Workstation:

Rectangular Tops: OST3072† (2), Rectangular Tops: OST2448† (2), Unite Metal Leg Bases: OSTULEG30 (6), Adjustable Beams: OSTADJMDB4872 (4), Connector Beam Brackets: OSTCBBSINGLE (6), Return Brackets: OSTRBB (2), Wardrobe Unit: OS207† (2), Mobile Pedestals: OS1007† (2).



NEW! OSTYP347† | Components (For 2 Workstations Pictured Above)



















NEW! AR Arcadia AE American Elm White w/Silver Pulls (†Select SKUs) (†Select SKUs)

CG Coastal Gray ES Espresso

MW Modern Walnut

MH Mahogany

CH Cherry

WH White

MA Maple

Note: NEW! Arcadia White & American Elm only available for select SKUs. Select SKUs are notated by a \dagger mark at the end of their SKU.



72" x 36" Oblique Metal Leg Workstation:

Rectangular Top: OST3072†, Oblique Metal Leg Bases: OSTVAMETLEG (2), Leg Mounts: OSTVALEGM2430 (2), Adjustable Beam: OSTADJMDB4872, 2 Drawer Lateral File: OS112†, Laminate Modesty Panel: OSTLMP54 & Open Hutch: OS153†.







AE American Elm

(†Select SKUs)















MA Maple

Note: **NEW!** Arcadia White & American Elm <u>only</u> available for select SKUs. Select SKUs are notated by a † mark at the end of their SKU.

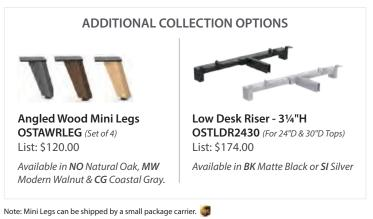
White w/Silver Pulls



72" x 71" Oblique Leg L Shape Workstation:

Rectangular Top: OST3072†, Oblique Wood Leg Base: OSTVAWLEG, Adjustable Beam: OSTADJMDB4872, Leg Mount: OSTVALEGM2430, Low Desk Riser: OSTLDR2430, Open Shelf Cabinet: OS2013†, 2 Drawer Personal Cabinet: OS1012†, Credenza Top: OS110†, Angled Wood Mini Legs: OSTAWRLEG (2).





Note: **OSTVAWLEG** is **not available** in the **NO** Natural Oak.



Note: **NEW!** Arcadia White & American Elm <u>only</u> available for select SKUs. Select SKUs are notated by a \dagger mark at the end of their SKU.





144" x 72" Unite Leg Two-Person Workstation:

Rectangular Top: OST3072† (2), Unite Leg Bases: OSTULEG30 (2), Adjustable Beam: OSTADJMDB4872 (2), Desk Riser: OSTDR2430 (2), Open Shelf Cabinet: OS2013† (2), 2 Drawer Personal Cabinet: OS1012† (2), Credenza Top: OS110† (2), Open Hutch: OS1044OH† (2), Hutch Supports: OSTLPHS27 (2), Laminate Hutch Doors: OS44LD† (Set of 2) - (2), Connector Beam Brackets: OSTCBBSINGLE (2), Shield Brackets: OSTSBUDMSGL (Set of 2) (2), Clear Acrylic Shields: QSACRV2430C (2).

QSOSTYP301† | Components

(For 2 Workstations Pictured Above)



Additional Pull Options

Customize Your Pull Options - See Page 35







Note: NEW! Arcadia White & American Elm only available for select SKUs. Select SKUs are notated by a † mark at the end of their SKU.

White w/Silver Pulls

(†Select SKUs)



72" x 90" Beveled Leg L Shape Workstation:

Rectangular Top: OST3072†, Beveled Leg Base: OSTLEGBV30, Adjustable Beam: OSTADJMDB4872, Connector Beam Bracket: OSTCBBEV, Desk Riser: OSTDR2430, Open Shelf Cabinet: OS2013†, 2 Drawer Personal Cabinet: OS1012†, Credenza Top: OS110†, Open Hutch: OS1044OH†, Hutch Supports: OSTLPHS27, Laminate Hutch Doors: OS44LD† (Set of 2), Magnetic Glass White Board: OSGBM1769.







White w/Silver Pulls

(†Select SKUs)

AE American Elm

(†Select SKUs)



CG Coastal Gray



ES Espresso







CH Cherry





MA Maple

Note: NEW! Arcadia White & American Elm only available for select SKUs. Select SKUs are notated by a † mark at the end of their SKU.

VARIANT Desking & Benching



Multi-Person Typical OSTYP321†

Total List: \$7,915.00 144"W x 50"D x 29½"H Excludes Seating & Accessories Pictured w/Orion Seating

OSTYP321† | Components

SKU#	QTY	DESCRIPTION	WxDxH
OST3072†	2	Rectangular Top	72 x 30 x 1
OS1012†	2	2 Drawer Personal Cabinet	35½ x 22 x 22
OS2013†	2	Open Shelf Cabinet	35½ x 22 x 22
OS110†	2	Credenza Top	71 x 22 x 1
OSTDR2430	2	Desk Riser	23 ¹³ / ₁₆ x 2 x 6 ¹ / ₂
OSTULEG60	1	Unite Leg Base (For (2) 30"D Tops)	60 x 115/16 x 281/2
OSTCBBSINGLE	2	Connector Beam Bracket	
OSTADJMDB4872	2	Adj. Support Beam - For Top	43 x 1 x 2
OSTSBUDMDUAL	1	Shield Bracket (Set of 2)	
OSTFP1566	1	Fabric Shield	66 x ½ x 15



Multi-Person Typical OSTYP300†

Total List: \$17,938.00 144"W x 144"D x 44½"H Excludes Seating & Accessories Pictured w/Oslo Seating

OSTYP300† | Components

SKU#	QTY	DESCRIPTION	WxDxH
OST2472†	4	Rectangular Top	72 x 24 x 1
OS1012†	4	2 Drawer Personal Cabinet	35½ x 22 x 22
OS2013†	4	Open Shelf Cabinet	35½ x 22 x 22
OS110†	4	Credenza Top	71 x 22 x 1
OSCUSH2136	4	Top Cushion	35½ x 22 x 1½
OSTLEGBV48	2	Beveled Leg Base	48 x 3 x 28%
OSTCBBEV	4	Connector Beam Bracket	
OSTDR2430	4	Desk Riser	23 ¹³ / ₁₆ x 2 x 6½
OSTADJMDB4872	4	Adj. Support Beam - For Top	43 x 1 x 2
OSTSBUDMDUAL	2	Shield Bracket (Set of 2)	
OSTAP1566S	2	Frosted Acrylic Shield	66 x ¼ x 15



Multi-Person Typical OSTYP302†

Total List: \$13,768.00 144"W x 144"D x 65½"H Excludes Seating & Accessories Pictured w/Orion Seating

OSTYP302† | Components

SKU#	OTY	DESCRIPTION	WxDxH
3KU #	QII	DESCRIPTION	WXDXH
OST2472†	4	Rectangular Top	72 x 24 x 1
OST2448†	4	Rectangular Top	48 x 24 x 1
OSTLEGBV48	3	Beveled Leg Base	48 x 3 x 28%
OSTLEGBV24	4	Beveled Leg Base	24 x 3 x 28%
OSTADJMDB4872	8	Adj. Support Beam - For Top	43 x 1 x 2
OSTCBBEV	12	Connector Beam Bracket	
OSTRBB	4	Return Bracket	
OSTSBUDMDUAL	2	Shield Bracket (Set of 2)	
OSTAP2466S	2	Frosted Acrylic Shield	66 x 1/4 x 24
OSCPSBF	4	Mobile Metal Pedestal - B/F	15 x 22 x 22¼

Note: **NEW!** Arcadia White & American Elm <u>only</u> available for select SKUs. Select SKUs are notated by a \dagger mark at the end of their SKU.



Boost Health & Productivity

The Benefits of Height Adjustable Desks in the Modern Office

Incorporating height adjustable desks into your office environment offers numerous health and productivity benefits. Alternating between sitting and standing throughout the day helps reduce the risks associated with prolonged sitting, such as cardiovascular disease, obesity, and back pain. Studies have shown that standing desks can improve posture, reduce musculoskeletal discomfort, and even boost mood and energy levels. Furthermore, employees who use standing desks often report higher productivity and focus. Regular movement, enabled by our height adjustable desks, can also enhance circulation and decrease fatigue, making for a more dynamic and healthier work environment.

OfficeSource® Height Adjustable desks are easy, quick and quiet to operate and offer the optimal vertical range to accommodate people of all sizes.


Configure Your Way!

Two Top Shapes • Several Top Sizes
Nine Top Finishes

Laminate Top Finishes



Note: **NEW!** Arcadia White & American Elm <u>only</u> available for select SKUs. Select SKUs are notated by a † mark at the end of their SKU.







Custom Build Your Standing Workstation By Combining Table Tops & Bases

HEIGHT ADJUSTABLE BASES

Five different options to choose from. See Page 76 for details.







3-Stage Deluxe Electric

(Tri Motor, 3-Stage) w/3-Position Programmable Remote



HAT Base Finishes

w/3-Position Programmable Remote



Laminate Deluxe Casing
For Executive Offices Or When You
Would Like To Hide
The Height Adjustable Base Frame

Adjustable Height Ranges:

Dual Stage Electric - 26 - 45¾"

2-Stage Electric - 21 - 47¼"

3-Stage Electric - 21 - 47¼"

3-Stage Deluxe Electric - 26 - 45¾"

Laminate Deluxe Casing - 26% - 49%"





SEVERAL TOP SHAPES & SIZES

Two top shapes, several different sizes & nine top finishes to choose from. See Page 77 for details.







NEW! Arcadia White Finish (Shown in **OST2448**)

Laminate Top Finishes



NEW! (†Select SKUs)



(†Select SKUs)















Note: **NEW!** Arcadia White & American Elm <u>only</u> available for select SKUs. Select SKUs are notated by a † mark at the end of their SKU.

Note: OST131T Available In ES Espresso, MA Maple, MW Modern Walnut & CG Coastal Gray Only.

OST147T Available in ES Espresso, MA Maple, MW Modern Walnut & CG Coastal Gray Only.



HEIGHT ADJUSTABLE DESKS



Available in BK Matte Black & SI Silver

A NEW! Dual Stage, Single Motor **Electric Height Adjustable Base** w/24" Feet

(For 24"D Tops)

OSHA2001

48-66"W x 24"D x 26-453/4"H

List: \$880.00

B NEW! 2-Stage, Dual Motor **Electric Height Adjustable Base** w/24" Feet

(For 24"D & 30"D Tops)

OSHA2002

48-72"W x 24-30"D x 21-471/4"H List: \$1,579.00

C NEW! 3-Stage, Dual Motor **Electric Height Adjustable Base** w/24" Feet

(For 24"D & 30"D Tops)

OSHA2003

48-72"W x 24-30"D x 21-471/4"H List: \$1,985.00

D NEW! 3-Stage, Tri Motor, Deluxe **Electric Height Adjustable Base** w/24" Feet

(For 24"D & 30"D Tops)

Some items in this collection come ready-to-assemble.

OSHA2004

60-72"W x 60"D x 26-453/4"H List: \$2,954.00

Note: HAT Bases A-D Include 24" Feet Available in BK Matte Black & SI Silver Metal Finishes.

E Laminate Deluxe Desk Casing

(Includes Height Adjustable Electric Base & Rectangular Top)

OSTHAT5172†

72"W x 75%"D x 263/16-495%"H

List: \$3,605.00

OSTHAT5172 Available In NEW! AR Arcadia White, AE American Elm, CH Cherry, MH Mahogany, ES Espresso, MA Maple, MW Modern Walnut, CG Coastal Gray & **WH** White Only.



w/Frosted Acrylic Modesty Panel (OSTAP1554S)

NEW! Optional 30" Feet (Set of 2) (36"D Tops Can Be Used with 30" Feet)

OSHA2005

31/2"W x 29"D x 1"H List: \$181.00

Available in BK Matte Black & SI Silver





Note: NEW! Arcadia White & American Elm only available for select SKUs. Select SKUs are notated by a † mark at the end of their SKU.



HEIGHT ADJUSTABLE DESKS

Choose Work Surface Style, Size & Shape (Rectangular or Bullet Top)





Rectangular Return Tops

OST2436† 36"W x 24"D \$315.00 **OST2442**† 42"W x 24"D \$344.00 **OST2448**† 48"W x 24"D \$360.00 **OST2460**† 60"W x 24"D \$405.00



Bullet Tops

OST131T 66"W x 30"D \$472.00 72"W x 36"D \$578.00 **OST147T**

Note: OST131T Available In ES Espresso, MA Maple, MW Modern Walnut & CG Coastal Gray Only.

Note: OST147T Available in ES Espresso, MA Maple, MW Modern Walnut & CG Coastal Gray Only.



Add A Mini-Pedestal Easily To Your HAT Unit!

LAMINATE STORAGE





A Open Shelf Cabinet (For Use With HAT Unit) OS2013+

35½"W x 22"D x 22"H List: \$824.00


B Optional HAT Top

(For OS2013) OS109HAT†

351/2"W x 22"D x 1"H List: \$255.00

OS110HAT† 71"W x 22"D x 1"H

List: \$344.00



Note: OS109HAT & OS110HAT is available in NEW! AR Arcadia White, AE American Elm, **ES** Espresso, **MW** Modern Walnut & **CG** Coastal Gray Only.

Note: OS2013 comes with an extra shelf that has not been pre-holed for possible use without the HAT unit involved.

MODESTY PANELS



(Includes Brackets)



(Includes L Brackets)

Metal Perforated Modesty Panels - 11/2"D x 15"H

(18"H w/Included Brackets)

OSMMP1853 53"Wide \$183.00 OSMMP1865 65"Wide \$213.00

Available in **BK** Matte Black & **SI** Silver

Laminate Modesty Panels - 34"D x 18"H

OSTLMP54 54"Wide \$240.00 OSTLMP66 66"Wide \$255.00

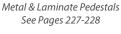
Available in **CH** Cherry, **MH** Mahogany, **ES** Espresso, **MA** Maple, MW Modern Walnut, CG Coastal Gray & WH White Only.

MINI PEDESTALS



Mini Pedestals

OSCMPBF (Box/File)





Hanging Bracket w/USB OSCMPHBUSB (For OSCMPBF)

10"W x 201/4"D x 21"H List: \$242.00 List: \$571.00

Available In BK Black, SI Silver & WH White



Shown With Optional **Top Cushion & Casters**

Pedestal Top Cushion OSCUSH1019 (For OSCMPBF)

List: \$216.00

Available In BL Celestial Blue & GK Dark Gray

Optional Casters (Set of 4) **OSCPPCASTERS** List: \$54.00



















AR Arcadia White **NEW!** (†Select SKUs)

AE American Elm (†Select SKUs)

CG Coastal Gray ES Espresso

MW Modern Walnut

MH Mahogany (Select SKUs)

CH Cherry

(Select SKUs)

WH White



Note: NEW! Arcadia White & American Elm only available for select SKUs. Select SKUs are notated by a† mark at the end of their SKU.





FEATURES

- Reduce the Risk of Obesity Standing from time-to-time introduces a variety of natural little movements to your day.
- Reduce the Risk of Disease Sitting for extended periods contributes to metabolic problems including type 2 diabetes.
- $\bullet \ \ \textbf{Less Cardiovascular Disease} \ \ \textbf{Simply put, sitting all day is bad for the heart.}$
- Lowered Cancer Risk Recent studies potentially link prolonged sitting with increased breast and colon cancer risks.

OSTYP174† | Components

SKU#	QTY	DESCRIPTION	WxDxH
OSTHAT5172†	1	Laminate Desk Casing	72 x 75% x 26¾6-49%
OS143†	1	Credenza Shell	71 x 24 x 29½
OS142†	1	Credenza Half Leg	12% x 1 x 28
OS170†	1	Bridge	47 x 24 x 29½
OS114†	1	Combo Lateral File - B/B/F	31 x 22 x 29½
OS144OH†	1	Open Hutch	71 x 15 x 36
OS44SGD	1	Silver Frame Glass Doors (Set of 2)	17 x ¾ x 15¾
OSTAP1554S	1	Frosted Acrylic Shield	54 x ¼ x 15
OS401LX	2	Desk Mount Shield Bracket	

Height Adjustable Typical OSTYP174†

Total List: \$7,761.00 72"W x 101"D x 65½"H Excludes Seating & Accessories Pictured w/Obsidian Seating

Note: **NEW!** Arcadia White & American Elm <u>only</u> available for select SKUs. Select SKUs are notated by a \dagger mark at the end of their SKU.

OSTYP164† | Components

SKU#	QTY	DESCRIPTION	WxDxH
OSTHAT5172†	1	Laminate Desk Casing	72 x 75% x 26¾6-49%
OS112†	1	2 Drawer Lateral File	35½ x 22 x 29½
OS113†	1	Storage Cabinet	35½ x 22 x 29½
OS110†	1	Credenza Top	71 x 22 x 1
OSTAP1554S	1	Frosted Acrylic Shield	54 x ¼ x 15
OS401LX	2	Desk Mount Shield Bracket	
OS1044OH†	1	Open Hutch	71 x 15 x 17
OS44SGD	1	Silver Frame Glass Doors (Set of 2)	17 x ¾ x 15¾
OSTLPHS27	1	Hutch Supports (Set of 2)	27"H









NEW! OSTYP356† | Components

SKU#	QTY	DESCRIPTION	WxDxH
OSHA2004	1	3-Stage Height Adjustable Base	60-72 x 60 x 26-45¾
OST3072†	1	Rectangular Top	72 x 30 x 1
OST2442†	1	Rectangular Top	42 x 24 x 1
OS1007†	1	Mobile Laminate Pedestal - B/F	16 x 22½ x 22½
OSCUSH1623	1	Pedestal Top Cushion	15 x 22% x 1%
OS401LX	2	Desk Mount Shield Bracket	
OSTAP1566S	1	Frosted Acrylic Shield	66 x ¼ x 15

Metal Base Finishes



Note: **NEW!** Arcadia White & American Elm <u>only</u> available for select SKUs. Select SKUs are notated by a † mark at the end of their SKU.

NEW! OSTYP357† | Components

SKU#	QTY	DESCRIPTION	WxDxH
OSHA2002	2	2-Stage Height Adjustable Base	48-72 x 24-30 x 21-471/4
OST2472†	2	Rectangular Top	72 x 24 x 1
OS110HAT†	2	Credenza Top	71 x 35½ x 1
OS1012†	2	2 Drawer Personal Cabinet	35½ x 22 x 22
OS2013†	2	Open Shelf Cabinet	35½ x 22 x 22
OSCUSH2136	2	Top Cushion	35½ x 22 x 1½


Note: OS109HAT & OS110HAT is available in NEW! AR Arcadia White, AE American Elm, ES Espresso, MW Modern Walnut & CG Coastal Gray Only.

NEW! Height Adjustable Typical OSTYP357†

Total List: \$9,988.00 144"W x 72"D x 29½-45"H Excludes Seating & Accessories Pictured w/**NEW!** Starlight Stool Seating

OSTYP357 available in NEW! AR Arcadia White, AE American Elm, CG Coastal Gray, ES Espresso & MW Modern Walnut Only.



















White MA M

AR Arcadia White **NEW!** (†Select SKUs)

AE American Elm (†Select SKUs)

CG Coastal Gray

ES Espresso

MW Modern Walnut

MH Mahogany

CH Cherry

WH White

MA Maple

A Reception Desk Shell OS169NTT†

71"W x 30"D x 40½"H

List: \$915.00

OS180† 42"W x 24"D x 40½"H

List: \$571.00

B Optional Reversible Return

Note: Reception desk shells do not require transaction tops.



C Optional Curved Glass Transaction Top OS169TTGLASS

71"W x 17¾"D List: \$737.00

Available in **FR** Frosted Glass w/Metal Risers Included

E Optional Curved Laminate Transaction Top OS169TT†

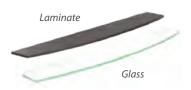
71"W x 17¾"D List: \$198.00

D Optional Metal Risers (Included w/OS169TTGLASS)

OS169RISER

List: \$119.00

Available in **BA**Brushed Aluminum



Note: **NEW!** Arcadia White & American Elm <u>only</u> available for select SKUs. Select SKUs are notated by a † mark at the end of their SKU.

ADDITIONAL PRODUCTS



Reversible Reception Overlay (For OS169NTT) OS169DELTT

59"W x 11¹³/₁₆"D x 27%₁₆"H List: \$812.00





RISER FEATURES

Metal risers help to elevate laminate and glass transaction tops for a floating, sleek look



Note: When purchasing an optional transaction top, metal counter risers are not required.



WH White



OS LAMINATE RECEPTION







Reception Typical OSTYP36†

Total List: \$3,795.00 72"W x 72"D x 42"H Excludes Accessories Transaction Top Only In NEW! AR, AE, CG or ES

OSTYP36 | Components

SKU#	QTY	DESCRIPTION	WxDxH
OS181R†	1	Credenza w/Corner Ext Rt	66 x 24/36 x 29½
OS179†	1	Reversible Return	30 x 24 x 29½
OS166†	1	Deluxe Full Pedestal - B/B/F	15½ x 22 x 28½
OSBTC66L†	1	Corner Transaction Top - Left	66 x 12 x 1
OSBTC66R†	1	Corner Transaction Top - Right	66 x 12 x 1
OSBP12	3	Posts	1¾ x 1¾ x 12
OSB21266ACR	2	Acrylic Panel	66 x % x 12

OSTYP36 available in **NEW! AR** Arcadia White, **AE** American Elm, **ES** Espresso & **CG** Coastal Gray Only.

Reception Typical OSTYP232†

Total List: \$2,380.00 71"W x 78"D x 41½"H Excludes Seating & Accessories Pictured w/NEW! Harper Seating

OSTYP232† | Components

SKU#	QTY	DESCRIPTION	WxDxH
OS169NTT†	1	Reception Desk Shell	71 x 30 x 40½
OS180†	1	Reception Return Shell	42 x 24 x 40½
OS169TT†	1	Transaction Top	71 x 17¾ x 1
OS166†	1	Deluxe Full Pedestal - B/B/F	15½ x 22 x 28½

Reception Typical OSTYP77†

Total List: \$2,234.00 71"W x 35½"D x 42½"H Excludes Seating & Accessories Pictured w/Oslo Seating

OSTYP77† | Components

SKU#	QTY	DESCRIPTION	WxDxH
OS169NTT†	1	Reception Desk Shell	71 x 30 x 40½
OS169TT†	1	Transaction Top	71 x 17¾ x 1
OS169RISER	1	Metal Counter Riser	34 Dia x 1
OS107†	2	Hanging 3/4 Pedestal - B/F	15½ x 22 x 19

Note: **NEW!** Arcadia White & American Elm <u>only</u> available for select SKUs. Select SKUs are notated by a \dagger mark at the end of their SKU.





A Reception Desk (Desk Only) EVRC1L (Left) EVRC1R (Right) 87½"W x 37"D x 47½"H List: \$4,939.00 B Optional Reversible Return EVRC2

47¹/₁₆"W x 23⁷/₁₆"D x 41¹/₄"H List: \$950.00



Tempered Glass Transaction Top B B EVRC1R - Profile Side Optional Reversible Return

FEATURES

- Laminate is water, scratch, stain, fade & mildew resistant
- Sharp, contemporary design with a smoky Gauntlet Gray laminate finish for a sleek, modern look
- Base frame is made from durable metal with a graphite finish
- Boasts a $\frac{1}{2}$ " thick, tempered glass transaction top over graphite metal standoffs
- Pedestals house an optional power module that seamlessly integrates with two standard outlets and two USB outlets



PRODUCT FEATURES

Laminate tops have a 1.65" thick PVC edge and floating look



Modern graphite pulls complement the frame finish completely



GG Gauntlet Gray w/Graphite Metal





A 63"W Reception Desk w/Straight Glass Counter RCN6331

63"W x 31"D x 41"H List: \$3,289.00 B 47"W Reception Desk w/Straight Glass Counter RCN4731

47"W x 31"D x 41"H List: \$3,033.00 C Curved Reception Corner w/Curved Glass Counter RCN3131C

31½"W x 31½"D x 41"H List: \$3,157.00 D 32"W Reversible ADA Return RCN32ADA

31½"W x 31½"D x 29½"H List: \$985.00

FEATURES

- Top panel is a 25mm thick MDF board with edge banding
- 8mm Tempered glass counter tops
- Laminate work surface resists scratches, stains & spills
- Two grommets per work station





CB Cordova Brown

SG Steely Gray

Some items in this collection come ready-to-assemble.

Recept COSMC Total Li



Reception Typical COSMO2

Total List: \$15,413.00 111"W x 79½"D x 41"H Excludes Seating & Accessories

COSMO2 | Components

SKU#	QTY	DESCRIPTION	WxDxH
RCN4731	3	47" Reception Desk	47 x 31 x 41
RCN3131C	2	Curved Reception Corner	31½ x 31½ x 41





E Bookcase Hutch

(Available in Cordova Brown Only)

RCN3222BC

31½"W x 22"D x 39"H List: \$1,546.00

F Storage Cabinet RCN3222STG

31½"W x 22"D x 29½"H List: \$1,268.00

G 2 Drawer Lateral File RCN3222LAT

31½"W x 22"D x 29½"H List: \$1,963.00

H Wardrobe & Bookcase Hutch RCN3222WB

31½"W x 22"D x 39"H List: \$1,595.00

ADDITIONAL PRODUCTS



See Page 227 for full collection of laminate pedestals

Casters hidden behind laminate

Mobile Pedestal Box/Box/File OS148†

16"W x 22½"D x 28½"H List: \$946.00

Note: OS148 is only available in NEW! AR Arcadia White, AE American Elm, CH Cherry, ES Espresso, MH Mahogany, MA Maple, MW Modern Walnut, CG Coastal Gray & WH White.

Espresso finish complements the Cordova Brown Coastal Gray finish complements the Steely Gray



CB Cordova Brown



SG Steely Gray

Reception Typical COSMO4

Total List: \$7,431.00 94½"W x 63"D x 41"H Includes: RCN6331, RCN3131C & RCN32ADA Excludes Accessories



Some items in this collection come ready-to-assemble.





Reception Typical COSMO5

Total List: \$13,877.00 126"W x 94½"D x 41"H Excludes Seating & Accessories

COSMO5 | Components

SKU#	QTY	DESCRIPTION	WxDxH
RCN6331	2	63" Reception Desk	63 x 31 x 41
RCN3131C	2	Curved Reception Corner	31½ x 31½ x 41
RCN32ADA	1	Reversible ADA Return	31½ x 31½ x 29½



Reception Typical COSMO6

Total List: \$7,175.00 79½"W x 63"D x 41"H Excludes Seating & Accessories

COSMO6 | Components

SKU#	QTY	DESCRIPTION	WxDxH
RCN4731	1	47" Reception Desk	47 x 31 x 41
RCN3131C	1	Curved Reception Corner	31½ x 31½ x 41
RCN32ADA	1	Reversible ADA Return	31½ x 31½ x 29½



Reception Typical COSMO7

Total List: \$15,669.00 126"W x 79½"D x 41"H Excludes Seating & Accessories

COSMO7 | Components

SKU#	QTY	DESCRIPTION	WxDxH
RCN4731	2	47" Reception Desk	47 x 31 x 41
RCN3131C	2	Curved Reception Corner	31½ x 31½ x 41
RCN6331	1	63" Reception Desk	63 x 31 x 41





Design Your Own Reception

with OfficeSource®

Configurable – Keep it simple with an individual reception desk or combine components to create multi-user desks with panels.

- Mix & Match 24"H Panels can be combined with 12"H panels to make 36"H panels; 12"H panels can be combined by 2's or 3's to create 24"H or 36"H panels
- Clear Acrylic Panels 12"H, 24"H & 36"H; Also 24" & 36"H panels with or without transaction space.

Privacy Features – Upgrade to fabric tack board panels on divider walls to create more work space off the table top.

Additional Space Options – Add transaction tops to the privacy panel for additional functionality and workspace.

Storage – Customize filing options to maximize your space.

Stylish – Choose from 9 rich woodgrain laminate finishes in stock.

Quality Materials - GreenGuard certification means low-emission materials for a healthier office.

Note: NEW! Arcadia White & American Elm only available for select SKUs. Select SKUs are notated by a † mark at the end of their SKU.





UL GREENGUARD Gold Certified products help to create a healthier indoor environment

Solid Fabric Panels



VS Visconti

Acrylic

Transaction Top Finishes

AR Arcadia White **AE** American Elm **NEW!** (†Select SKUs) (†Select SKUs)

CG Coastal Gray

ES Espresso

Frames & Posts



SI Silver



BORDERS II





(Frosted)

Frosted Acrylic F	Panels - 12"H	
OSB21224ACR	24"W x 12"H	\$148.00
OSB21230ACR	30"W x 12"H	\$178.00
OSB21236ACR	36"W x 12"H	\$221.00
OSB21242ACR	42"W x 12"H	\$258.00
OSB21248ACR	48"W x 12"H	\$297.00
OSB21260ACR	60"W x 12"H	\$354.00
OSB21266ACR	66"W x 12"H	\$377.00
OSB21271ACR	71"W x 12"H	\$414.00



Fabric Panels	- 12"H	
OSB21224	24"W x 12"H	\$148.00
OSB21230	30"W x 12"H	\$162.00
OSB21236	36"W x 12"H	\$191.00
OSB21248	48"W x 12"H	\$264.00
OSB21260	60"W x 12"H	\$324.00
OSB21266	66"W x 12"H	\$354.00
OSB21271	71"W x 12"H	\$398.00

Note: When ordering panels above, please indicate upholstery option.



Note: Frosted acrylic and fabric panels already come with filler panels.









Clear Acrylic Panels - 12"H

QSCAB21224	24"W x 12"H	\$374.00
QSCAB21230	30"W x 12"H	\$453.00
QSCAB21236	36"W x 12"H	\$556.00
QSCAB21248	48"W x 12"H	\$688.00
QSCAB21260	60"W x 12"H	\$951.00
QSCAB21266	66"W x 12"H	\$1,013.00
QSCAB21272	72"W x 12"H	\$1,136.00



QSCAB2424	24"W x 24"H	\$439.00
QSCAB2430	30"W x 24"H	\$526.00
QSCAB2436	36"W x 24"H	\$637.00
QSCAB2442	42"W x 24"H	\$718.00
QSCAB2448	48"W x 24"H	\$859.00
QSCAB2460	60"W x 24"H	\$1,097.00
QSCAB2466	66"W x 24"H	\$1,286.00
QSCAB2472	72"W x 24"H	\$1,449.00



QSCAB3624	24"W x 36"H	\$439.00
QSCAB3630	30"W x 36"H	\$526.00
QSCAB3636	36"W x 36"H	\$637.00
QSCAB3642	42"W x 36"H	\$754.00
QSCAB3648	48"W x 36"H	\$887.00
QSCAB3660	60"W x 36"H	\$1,097.00



Rectangular Transaction Top

OSBTR30†	30"W x 12"D	\$201.00
OSBTR36†	36"W x 12"D	\$251.00
OSBTR48†	48"W x 12"D	\$265.00
OSBTR60†	60"W x 12"D	\$295.00
OSBTR66†	66"W x 12"D	\$311.00
OSBTR71†	71"W x 12"D	\$326.00

Available In NEW! AR Arcadia White, AE American Elm, CG Coastal Gray & ES Espresso



Corner Transaction Top

OSBTC30L† (Left)	30"W x 12"D	\$222.00
OSBTC30R† (Right)	30"W x 12"D	\$222.00
OSBTC36L† (Left)	36"W x 12"D	\$265.00
OSBTC36R† (Right)	36"W x 12"D	\$265.00
OSBTC66L† (Left)	66"W x 12"D	\$326.00
OSBTC66R† (Right)	66"W x 12"D	\$326.00
OSBTC71L† (Left)	71"W x 12"D	\$341.00
OSBTC71R† (Right)	71"W x 12"D	\$341.00

Available In NEW! AR Arcadia White, AE American Elm, CG Coastal Gray & ES Espresso

Optional Clear Acrylic Filler - 1/4" Thick

QSACRFILLER24 For 24"H Posts \$267.00 QSACRFILLER36 For 36"H Posts \$267.00

Available In SI Silver

Transaction Top Finishes



NEW! (†Select SKUs)

AE American Elm

(†Select SKUs)



Panel Posts

OSBP12 12" Post \$163.00 OSBP24 24" Post \$251.00 OSBP36 36" Post \$417.00

Note: 24"H Panels can be stacked on top of 12" panels to create 36"H panels. 12"H panels can be stacked 2 or 3 inches high. Available In **SI** Silver





Used for temporary mounting of panels on work surfaces. Also, works for non-OS Laminate application.

Offset Clamp Mount (Set of 2) **OSBPOCLMPPR** \$65.00 ea.

Post Plate Mount OSBPPLATE \$28.00 ea.

Available In SI Silver







CG Coastal Gray

ES Espresso

QS = QUICKSHIP



SI Silver



BORDERS II

Clear Acrylic Panels w/Transaction Spacing

(FUI USE WILLI 24 FIFUS	13 - 74 THICK)		(FOI USE WILLI SO FIFUS	LS = 74 TTHCK)	
QSCABTS2424	24"W x 24"H	\$439.00	QSCABTS3624	24"W x 36"H	\$439.00
QSCABTS2430	30"W x 24"H	\$526.00	QSCABTS3630	30"W x 36"H	\$525.00
QSCABTS2436	36"W x 24"H	\$637.00	QSCABTS3636	36"W x 36"H	\$638.00
QSCABTS2442	42"W x 24"H	\$718.00	QSCABTS3642	42"W x 36"H	\$718.00
QSCABTS2448	48"W x 24"H	\$858.00	QSCABTS3648	48"W x 36"H	\$859.00
QSCABTS2460	60"W x 24"H	\$1,097.00	QSCABTS3660	60"W x 36"H	\$1,189.00

Note: The transaction spacing is 3"H from the top of the table in order to be able to slide papers through underneath the bottom of the screen. Posts sold separately.

Optional Clear Acrylic Filler - 1/4" Thick

QSACRFILLER24 For 24"H Posts \$267.00 QSACRFILLER36 For 36"H Posts \$267.00

Available In **SI** Silver







Optional Clear Acrylic Filler

REQUIRED SUPPORTS

Panel Posts

OSBP12 12" Post \$163.00 OSBP24 24" Post \$251.00 OSBP36 36" Post \$417.00

Note: 24"H Panels can be stacked on top of 12" panels to create 36"H panels. 12"H panels can be stacked 2 or 3 inches high.

Available In SI Silver



OPTIONAL BRACKETS

Clear Acrylic Panels w/Transaction Spacing

Used for temporary mounting of panels on work surfaces. Also, works for non-OS Laminate application.

Offset Clamp Mount (Set of 2) **OSBPOCLMPPR** \$65.00 ea.

Post Plate Mount

OSBPPLATE \$28.00 ea.

Available In SI Silver

Mounting Brackets

Purchase these optional mounting brackets for temporary or mobile applications. Easily attach them to your work surface top



QSOSTYPB27† | Components

SKU#	QTY	DESCRIPTION	WxDxH
OS103†	1	Desk Shell	60 x 30 x 29½
OS145†	1	Reversible Return	47 x 24 x 29½
OS107†	1	Hanging 3/4 Pedestal - B/F	15½ x 22 x 19
OSBP24	6	Panel Posts	134 x 134 x 24
QSCABTS2460	1	Clear Acrylic w/Transaction Space	60 x 1/4 x 24
QSCABTS2430	2	Clear Acrylic w/Transaction Space	30 x 1/4 x 24
QSCABTS2448	1	Clear Acrylic w/Transaction Space	48 x 1/4 x 24
OSBPOCLMPPR	1	Offset Clamp Mount (Set of 2)	
OSBPPLATE	6	Post Plate Mount	
QSACRFILLER24	1	Clear Acrylic Filler	2½ x ¼ x 24

QS = QUICKSHIP

Typical Available In NEW! AR Arcadia White, AE American Elm, CH Cherry, MH Mahogany, ES Espresso, MA Maple, MW Modern Walnut, CG Coastal Gray, WH White. L Shape Typical QSOSTYPB27†

Total List: \$6,556.00 60"W x 77"D x 54"H

Solid Fabric Panels



VS Visconti

Acrylic



AE American Elm **NEW!** (†Select SKUs) (†Select SKUs)



CG Coastal Gray



Note: NEW! Arcadia White & American Elm only available for select SKUs. Select SKUs are notated by a † mark at the end of their SKU.



Reception Typical OSTYPB21† Total List: \$4,704.00

71"W x 83"D x 42"H Excludes Seating & Accessories Pictured w/**NEW!** Orion White

Managers Seating

AR, AE, CG or ES

Transaction Top Only In **NEW!**



OSTYPB21† | Components

SKU#	QTY	DESCRIPTION	WxDxH
OS105†	1	Desk Shell	71 x 30 x 29½
OS145†	1	Reversible Return	47 x 24 x 29½
OS166†	1	Deluxe Full Pedestal - B/B/F	15½ x 22 x 28½
OSBTR71†	1	Rectangular Transaction Top	71 x 12 x 1
OSBP12	8	Panel Posts	1¾ x 1¾ x 12
OSB21236ACR	2	Frosted Acrylic Panel	36 x % x 12
OSB21230ACR	2	Frosted Acrylic Panel	30 x % x 12
OSB21248ACR	1	Frosted Acrylic Panel	48 x % x 12
OSTEBBK	2	Black Flat Brackets	

OSBTR71 available in NEW! AR Arcadia White, AE American Elm, ES Espresso & CG Coastal Gray Only.

QSOSTYPB22† | Components

SKU#	QTY	DESCRIPTION	WxDxH
OST3060†	4	Rectangular Top	60 x 30 x 1
OSCPSBF	4	Mobile Metal Pedestal	15 x 22 x 221⁄4
QSCABTS2430	6	Clear Acrylic w/Transaction Space	30 x 1/4 x 24
QSCABTS2460	2	Clear Acrylic w/Transaction Space	60 x 1/4 x 24
OSCUSH1522	4	Pedestal Top Cushion	15 x 22% x 1%
OSTULEG60	3	Unite Leg Base (For (2) 30"D Tops)	60 x 115/16 x 281/2
OSTCBBSINGLE	8	Connector Beam Bracket	
OSTADJMDB4872	4	Adj. Support Beam - For Top	43 x 1 x 2
OSBP24	13	Panel Posts	1¾ x 1¾ x 24
QSACRFILLER24	4	Clear Acrylic Filler	2½ x ¼ x 24

QS = QUICKSHIP

Standard Pull Options Customize Your Pull Options - See Page 35



NEW! AR Arcadia White w/Silver Pulls (†Select SKUs)

AE American Elm

w/Silver Pulls (†Select SKUs)



w/Silver Pulls



ES Espresso

w/Silver Pulls



MW Modern Walnut

w/Silver Pulls

















CH Cherry w/Black Pulls

WH White w/Silver Pulls

MA Maple w/Black Pulls

Note: **NEW!** Arcadia White & American Elm only available for select SKUs. Select SKUs are notated by a † mark at the end of their SKU.





Reception Typical

NEW! AR, AE, CG or ES

OSTYPB20† Total List: \$4,715.00 77"W x 83½"D x 42½"H Excludes Accessories Transaction Top Only In



OSTYPB20† | Components

SKU#	QTY	DESCRIPTION	WxDxH
OS105†	1	Desk Shell	71 x 30 x 29½
OS145†	1	Reversible Return	47 x 24 x 29½
OS166†	1	Deluxe Full Pedestal - B/B/F	15½ x 22 x 28½
OSBTC30R†	1	Corner Transaction Top - Rt	30 x 12 x 1
OSBTR48†	1	Rectangular Transaction Top	48 x 12 x 1
OSBTC71L†	1	Corner Transaction Top - Lt	71 x 12 x 1
OSBP12	6	Panel Posts	1¾ x 1¾ x 12
OSB21271	1	Fabric Panel (Cool Gray)	71 x 5% x 12
OSB21230	2	Fabric Panel (Cool Gray)	30 x 5% x 12
OSB21248	1	Fabric Panel (Cool Gray)	48 x 5% x 12

OSBTC30R, OSBTR48 & OSBTC71L available in NEW! AR Arcadia White, AE American Elm, ES Espresso & CG Coastal Gray Only.

SKU#	QTY	DESCRIPTION	WxDxH	
OS145†	2	Reversible Return	47 x 24 x 29½	
OS163	1	Corner Desk Shell	36 x 36 x 29½	
OS166†	1	Deluxe Full Pedestal - B/B/F	15½ x 22 x 28½	
OS175†	1	Deluxe Pedestal Full - F/F	15½ x 22 x 28½	
OSBP12	8	Panel Posts	1¾ x 1¾ x 12	
OSB21224ACR	1	Frosted Acrylic Panel	24 x % x 12	
OSB21236ACR	2	Frosted Acrylic Panel	36 x % x 12	
OSB21248ACR	2	Frosted Acrylic Panel	48 x % x 12	
OSBTR36†	1	Rectangular Transaction Top	36 x 12 x 1	
OSBTR48†	1	Rectangular Transaction Top	48 x 12 x 1	

OSBTR36 & OSBTR48 available in NEW! AR Arcadia White, AE American Elm, **ES** Espresso & **CG** Coastal Gray Only.

Standard Pull Options Customize Your Pull Options - See Page 35







(†Select SKUs)

CG Coastal Gray w/Silver Pulls





ES Espresso w/Silver Pulls

MW Modern Walnut w/Silver Pulls

MH Mahogany w/Black Pulls







CH Cherry w/Black Pulls

WH White w/Silver Pulls

MA Maple w/Black Pulls

Note: **NEW!** Arcadia White & American Elm only available for select SKUs. Select SKUs are notated by a† mark at the end of their SKU.







OSTYPB25 | Components

SKU#	QTY	DESCRIPTION	WxDxH
OS145†	2	Reversible Return	47 x 24 x 29½
OS163	2	Corner Desk Shell	36 x 36 x 29½
OS188	1	Bridge	30 x 24 x 29½
OS166†	1	Deluxe Full Pedestal - B/B/F	15½ x 22 x 28½
OS175†	1	Deluxe Pedestal Full - F/F	15½ x 22 x 28½
OSBP12	12	Panel Posts	1¾ x 1¾ x 12
OSB21230	1	Fabric Panel (Cool Gray)	30 x % x 12
OSB21236	4	Fabric Panel (Cool Gray)	36 x % x 12
OSB21248	2	Fabric Panel (Cool Gray)	48 x % x 12
OSBTR48†	2	Rectangular Transaction Top	48 x 12 x 1
OSBTR30†	1	Rectangular Transaction Top	30 x 12 x 1
OSBTC36L†	2	Corner Transaction Top - Lt	36 x 12 x 1
OSBTC36R†	2	Corner Transaction Top - Rt	36 x 12 x 1

OSBTR48, OSBTR30, OSBTC36L & OSBTC36R available in NEW! AR Arcadia White, AE American Elm, ES Espresso & CG Coastal Gray Only.

Solid Fabric Panels

NEW! OSTYPB349† | Components

SKU#	QTY	DESCRIPTION	WxDxH
OSB21236	6	Fabric Panel (Cool Gray)	36 x % x 12
OS182R†	1	Credenza w/Corner Ext Rt	71 x 24/36 x 29½
OSBP12	6	Panel Posts	1¾ x 1¾ x 12
OSBP24	5	Panel Posts	1¾ x 1¾ x 24
OS182L†	1	Credenza w/Corner Ext Lt	71 x 24/36 x 29½
OS192†	2	Reversible Return	35 x 24 x 29½
OS166†	2	Deluxe Full Pedestal - B/B/F	15½ x 22 x 28½
OSB21236ACR	3	Frosted Acrylic Panel	36 x % x 12

NEW! Multi-Person Typical OSTYPB349†

Total List: \$7,906.00 142"W x 71"D x 54"H **Excludes Accessories**

Typical Available In NEW! AR Arcadia White, AE American Elm, CH Cherry, MH Mahogany, **ES** Espresso, **MA** Maple, **MW** Modern Walnut, **CG** Coastal Gray, **WH** White.

Note: **NEW!** Arcadia White & American Elm <u>only</u> available for select SKUs. Select SKUs are notated by a \dagger mark at the end of their SKU.





Transaction Top Finishes





CG Coastal Gray ES Espresso





NEW! OSTYPB350 | Components

SKU#	QTY	DESCRIPTION	WxDxH
OSB21236	6	Fabric Panel (Cool Gray)	36 x % x 12
OSB21236ACR	9	Frosted Acrylic Panel	36 x % x 12
OSBP12	2	Panel Posts	1¾ x 1¾ x 12
OSBP24	1	Panel Posts	1¾ x 1¾ x 24
OSBP36	8	Panel Posts	1¾ x 1¾ x 36
OSBTR36†	1	Rectangular Transaction Top	36 x 12 x 1
OS182R†	1	Credenza w/Corner Ext Rt	71 x 24/36 x 29½
OS182L†	1	Credenza w/Corner Ext Lt	71 x 24/36 x 29½
OS145†	2	Reversible Return	47 x 24 x 29½
OS166†	2	Deluxe Full Pedestal - B/B/F	15½ x 22 x 28½
OS160	2	Corner Bookcase	24 x 24 x 29½

NEW! Multi-Person Typical OSTYPB350

Total List: \$12,843.00 142"W x 95"D x 66"H **Excludes Accessories** Transaction Top Only In **NEW!** AR, AE, CG or ES

QSOSTYP327† | Components

SKU#	QTY	DESCRIPTION	WxDxH
OS182R†	1	Credenza w/Corner Ext Rt	71 x 24/36 x 29½
OS182L†	1	Credenza w/Corner Ext Lt	71 x 24/36 x 29½
OS192†	2	Reversible Return	35 x 24 x 29½
OS166†	2	Deluxe Full Pedestal - B/B/F	15½ x 22 x 28½
OSBP24	10	Panel Posts	1¾ x 1¾ x 24
QSCABTS2436	4	Clear Acrylic w/Transaction Space	36 x 1/4 x 24
QSCABTS2472	2	Clear Acrylic w/Transaction Space	72 x 1/4 x 24
QSACRFILLER24	3	Clear Acrylic Filler	2½ x ¼ x 24

QS = QUICKSHIP

Standard Pull Options Customize Your Pull Options - See Page 35





AE American Elm w/Silver Pulls (†Select SKUs)

CG Coastal Gray w/Silver Pulls
















CH Cherry w/Black Pulls

WH White w/Silver Pulls

MA Maple w/Black Pulls

Note: **NEW!** Arcadia White & American Elm <u>only</u> available for select SKUs. Select SKUs are notated by a † mark at the end of their SKU.

OSBTR36 available in NEW! AR Arcadia White, AE American Elm, ES Espresso & CG Coastal Gray Only.



SAFEGUARD BARRIER







SAFEGUARD BARRIER STRAIGHT PRIVACY SHIELDS

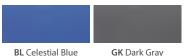


Tackable

15" Fabric Shields

- ½"D x 15"H (Desk Top Mountable)

OSTFP1524	24"Wide	\$183.00
OSTFP1530	30"Wide	\$183.00
OSTFP1536	36"Wide	\$196.00
OSTFP1548	48"Wide	\$255.00
OSTFP1554	54"Wide	\$285.00
OSTFP1566	66"Wide	\$323.00



GK Dark Gray



15" Frosted Acrylic Shields

- ¼"D x 15"H (Desk Top & Under Desk Mountable)						
OSTAP1524S	24"Wide	\$239.00				
OSTAP1530S	30"Wide	\$239.00				
OSTAP1536S	36"Wide	\$254.00				
OSTAP1542S	42"Wide	\$290.00				
OSTAP1548S	48"Wide	\$313.00				
OSTAP1554S	54"Wide	\$341.00				
OSTAP1566S	66"Wide	\$357.00				

Note: Frosted Acrylic Shields come with rounded corners & are 1/4" thick.

Available In FR Frosted Acrylic



24" Frosted Acrylic Shields

- ¼"D x 24"H (Desk Top Mountable)

OSTAP2424S	24"Wide	\$261.00
OSTAP2430S	30"Wide	\$288.00
OSTAP2436S	36"Wide	\$345.00
OSTAP2442S	42"Wide	\$408.00
OSTAP2448S	48"Wide	\$450.00
OSTAP2454S	54"Wide	\$470.00
OSTAP2466S	66"Wide	\$575.00

Available In FR Frosted Acrylic



Note: The transaction spacing for shields using the **FLAT** brackets is 5%"H from the top of the table to be able to slide paper underneath.

> Shield Brackets See Page 95

CLEAR ACRYLIC SHIELDS

15" Clear Acrylic Shields		24" Clear Acrylic S	Shields		30" Clear Acrylic	c Shields	
- ¼"D x 15"H (Desk Top Mountable)		- ¼"D x 24"H (Desk Top	Mountable)		- 1/4"D x 30"H (Desk To	op Mountable)	
QSACRV1524C 24"Wide	\$196.00	QSACRV2424C 2	24"Wide	\$232.00	QSACRV3024C	24"Wide	\$282.00
QSACRV1530C 30"Wide	\$216.00	QSACRV2430C 3	80"Wide	\$267.00	QSACRV3030C	30"Wide	\$335.00
QSACRV1536C 36"Wide	\$259.00	QSACRV2436C 3	86"Wide	\$335.00	QSACRV3036C	36"Wide	\$411.00
QSACRV1542C 42"Wide	\$267.00	QSACRV2442C 4	l2"Wide	\$359.00	QSACRV3042C	42"Wide	\$463.00
QSACRV1548C 48"Wide	\$299.00	QSACRV2448C 4	l8"Wide	\$411.00	QSACRV3048C	48"Wide	\$513.00
QSACRV1554C 54"Wide	\$324.00	QSACRV2454C 5	54"Wide	\$472.00	QSACRV3054C	54"Wide	\$564.00
QSACRV1560C 60"Wide	\$345.00	QSACRV2460C	60"Wide	\$513.00	QSACRV3060C	60"Wide	\$642.00
QSACRV1566C 66"Wide	\$382.00	QSACRV2466C	66"Wide	\$564.00	QSACRV3066C	66"Wide	\$693.00
QSACRV1572C 72"Wide	\$397.00	QSACRV2472C 7	72"Wide	\$616.00	QSACRV3072C	72"Wide	\$745.00

Note: Clear Acrylic Shields come with square corners & are 1/4" thick.

Jo Cicai Aciyii	c Jilicias	
- ¼"D x 30"H (Desk T	op Mountable)	
QSACRV3024C	24"Wide	\$282.00
QSACRV3030C	30"Wide	\$335.00
QSACRV3036C	36"Wide	\$411.00
QSACRV3042C	42"Wide	\$463.00
QSACRV3048C	48"Wide	\$513.00
QSACRV3054C	54"Wide	\$564.00
QSACRV3060C	60"Wide	\$642.00
QSACRV3066C	66"Wide	\$693.00
QSACRV3072C	72"Wide	\$745.00

QS = QUICKSHIP

Cleaning Instructions: Acrylic can be safely cleaned and disinfected with most non-abrasive cleaners such as:

- Windex is considered a harsh and abrasive substance on acrylic
- Recommended cleanina solution is Dawn or equal dish soap with warm water used with a soft/ Microfiber cloth

CLEAR ACRYLIC SHIELDS W/CUT-OUT

24" Clear Acrylic Shields w/Optional Cut-Out - 1/4"D x 24"H

QSACRV2424CCO 24"Wide \$319.00 QSACRV2430CCO 30"Wide \$356.00 QSACRV2436CCO 36"Wide \$422.00 OSACRV2442CCO 42"Wide \$448.00 QSACRV2448CCO 48"Wide \$498.00 QSACRV2454CCO 54"Wide \$560.00 QSACRV2460CCO 60"Wide \$601.00 QSACRV2466CCO 66"Wide \$653.00 **QSACRV2472CCO** 72"Wide \$704.00

30" Clear Acrylic Shields

w/Optional Cut-Out - 1/4"D x 30"H QSACRV3024CCO 24"Wide \$371.00 QSACRV3030CCO 30"Wide \$422.00 QSACRV3036CCO 36"Wide \$498.00 OSACRV3042CCO 42"Wide \$549.00 QSACRV3048CCO 48"Wide \$601.00 QSACRV3054CCO 54"Wide \$653.00 **QSACRV3060CCO** 60"Wide \$729.00 QSACRV3066CCO 66"Wide \$780.00 QSACRV3072CCO 72"Wide \$832.00



Available In CL Clear Acrylic



TWO TIER SHIELD W/FOOT

Clear Acrylic/Laminate Two Tier Shield LHI6153L

2%"W x 601/4"D x 515/8"H List: \$942.00



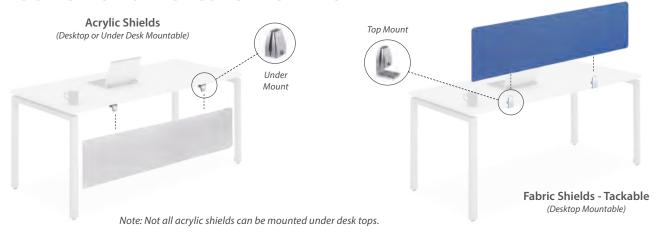
DB Distressed Brown





SAFEGUARD BARRIER

SHIELD BRACKETS - FOR FABRIC & ACRYLIC PANELS



FABRIC & ACRYLIC SHIELD BRACKETS



Desk Mount Bracket (Mounts to Desk Top) OS401LX (Silver Only) List: \$37.00 ea.



Under Desk Mount Bracket (Set of 2 - Mounts to 1" Work Surface) **OSTSBUDMSGL**

List: \$94.00

Note: Requires work surface overhang.



Dual Under Desk Mount Bracket (Set of 2 - Mounts Between Work Surfaces) **OSTSBUDMDUAL**

List: \$128.00

Note: Requires work surface overhang.



Note: Fabric & Acrylic Brackets can be shipped by a small package carrier.



TEMPORARY SHIELD BRACKETS



Work Surface Clamp Bracket (For 1-1½" Thick Tops) **OSCLMB**

List: \$102.00 ea.



Free-Standing Panel Foot OSFSPB List: \$89.00 ea.

Note: These brackets include an anti-slip, textured bottom to prevent movement when mounted to desk top surface.

Note: Temporary Brackets can be shipped by a small package carrier.



SHIELD STABILIZER BRACKETS

Acrylic Stabilizer Brackets can be used on the top or bottom of acrylic shields to connect multiple shields together for added stability.



Corner Bracket OSSSL List: \$56.00 ea.



Straight Bracket OSSS List: \$51.00 ea.



X-Shaped Bracket OSSSX List: \$70.00 ea.



T-Shaped Bracket OSSST List: \$66.00 ea.



SI Silver

Note: Stabilizer Brackets can be shipped by a small package carrier.





Explore the endless possibilities of configuring your office space through the use of office partitions, office dividers and panel systems. We do not align ourselves with one exclusive panel manufacturer, but distribute the products of several manufacturers, allowing our sales professionals to offer our customers more options at better pricing. View our gallery of office partitions to see how partitions and panels can transform your office into a functional, practical and stylish environment.



PANELS

Α	Upholstered	Panels	
	SP4224	24"W x 42"H	\$407.00
	SP4230	30"W x 42"H	\$436.00
	SP4236	36"W x 42"H	\$491.00
	SP6624	24"W x 66"H	\$492.00
	SP6630	30"W x 66"H	\$549.00
	SP6636	36"W x 66"H	\$593.00
	SP6648	48"W x 66"H	\$725.00
	SP6660	60"W x 66"H	\$844.00
	SP6672	72"W x 66"H	\$999.00

B Opaque View-Through Panels

 SPG6624
 24"W x 66"H
 \$584.00

 SPG6630
 30"W x 66"H
 \$640.00

 SPG6636
 36"W x 66"H
 \$725.00

Note: Freestanding panels require end caps.

FEATURES

- Easily create a functional & productive workspace with the use of office partitions
- Durable, pewter fabric upholstery with a 2½" extruded aluminum external frame in a charcoal finish
- Panel systems include cubicle panels
- Ready-to-assemble

ADDITIONAL ACCESSORIES

SP242	2 Way Corner connector 42"	\$107.00
3F 2 4 2	2 way conner connector 42	3107.00
SP266	2 Way Corner connector 66"	\$149.00
SP342	3 Way T connector 42"	\$137.00
SP366	3 Way T connector 66"	\$190.00
SP442	4 Way + connector 42"	\$142.00
SP466	4 Way + connector 66"	\$198.00
SPPG24	24" Filler For 42" to 66"	\$52.00
SPCAP24	End Cap 24"	\$38.00
SPCAP42	End Cap 42"	\$52.00
SPCAP66	End Cap 66"	\$65.00

Note: **SPPG24** is a filler piece when using a 3-way connector & dropping from 66" to 42" panels.

Note: All accessories on this page can be shipped by a small package carrier.

SPBASE1	Support Foot	\$79.00
SPWM42	Wall Mount Kit 42"	\$101.00
SPWM66	Wall Mount Kit 66"	\$136.00
SPTB	Tie Bracket for Stabilizing	\$14.00
	Straight Run of Panels	












PW Pewter Fabric w/CR Charcoal Frame





COMPLETE PACKAGE 8† | Components

SKU#	QTY	DESCRIPTION	WxDxH
OS178L†	3	Desk w/Corner Extension - Lt	71 x 30/42x 29½
OS178R†	3	Desk w/Corner Extension - Rt	71 x 30/42x 29½
OS179†	6	Reversible Return	30 x 24 x 29½
OS166†	6	Deluxe Full Pedestal - B/B/F	15½ x 22 x 28½
OS175†	6	Deluxe Full Pedestal - F/F	15½ x 22 x 28½
SP366	3	3 Way T Connector	
SP6672	6	Upholstered Panel	72 x 2½ x 66
SPWM66	3	Wall Mount	
SPCAP66	6	End Cap 66"	
SPG6636	12	Opaque View-Through Panel	36 x 2½ x 66

Note: Panel System 8 lists left hand/top side of image only - double for complete room.

Note: **NEW!** Arcadia White & American Elm <u>only</u> available for select SKUs. Select SKUs are notated by a† mark at the end of their SKU.

COMPLETE PACKAGE 1† | Components

SKU#	QTY	DESCRIPTION	WxDxH
OS1012†	1	2 Drawer Personal Cabinet	35½ x 22 x 22
OS2013†	1	Open Shelf Cabinet	35½ x 22 x 22
OS110†	1	Credenza Top	71 x 22 x 1
OS1044OH†	1	Open Hutch	71 x 15 x 17
OS44LD†	1	Laminate Doors (Set of 2)	17 x ¾ x 15¾
OSTLPHS20	1	Hutch Supports (Pair)	14 x 2 x 20
OST2472†	2	Rectangular Top	72 x 24 x 1
OSTDR2430	1	Desk Riser	23 ¹³ / ₁₆ x 6½ x 2
OSTULEG24	3	Unite Leg Base	24 x 2 x 28½
OSTADJMDB4872	2	Adj. Support Beam - For Top	43 x 1 x 2
OSTCBBSINGLE	3	Connector Beam Bracket	
OS207†	1	Wardrobe Storage Unit	24¼ x 23¾ x 65½
SP6624	3	Upholstered Panel	24 x 2½ x 66
SP6672	1	Upholstered Panel	72 x 2½ x 66
SPG6636	4	Opaque View-Through Panel	36 x 2½ x 66
SP266	3	2 Way Corner Connector	
SPCAP66	2	End Cap 66"	



Panel System 1 (Panels Only)
Total List: \$5,952.00
Complete Package 1† (w/Desks)
Total List: \$14,942.00
Excludes Accessories



PW Pewter Fabric w/CR Charcoal Frame







NEW! COMPLETE PACKAGE 11† Components

SKU#	QTY	DESCRIPTION	WxDxH
OST3072†	4	Rectangular Top	72 x 30 x 1
OS1012†	4	2 Drawer Personal Cabinet	35½ x 22 x 22
OS2013†	4	Open Shelf Cabinet	35½ x 22 x 22
OS110†	4	Credenza Top	71 x 22 x 1
OS207†	4	Wardrobe Storage Unit	24¼ x 23¾ x 65½
SP6648	2	Upholstered Panel	48 x 2½ x 66
SP6636	2	Upholstered Panel	36 x 2½ x 66
SP4236	12	Upholstered Panel	36 x 2½ x 42
SPG6636	2	Opaque View-Through Panel	36 x 2½ x 66
SP366	2	3 Way T Connector	
SP466	1	4 Way T Connector	
SPCAP42	6	End Cap 42"	
OSHA2003	4	3-Stage Height Adjustable Base	48-72 x 24-30 x 21-471/4

Note: **NEW!** Arcadia White & American Elm **only** available for select SKUs. Select SKUs are notated by a † mark at the end of their SKU.

COMPLETE PACKAGE 7+ | Components

		AGE 71 Componen	
SKU#	QTY	DESCRIPTION	WxDxH
OS183†	7	3 Drawer Lateral File	35½ x 22 x 42
OS109†	7	Credenza Top	35½ x 22 x 1
OS166†	4	Deluxe Full Pedestal - B/B/F	15½ x 22 x 28½
OSTULEG24	4	Unite Leg Base	24 x 2 x 28½
OST2472†	4	RectangularTop	72 x 24 x 1
OSTRETSUPPORT	4	Return Bracket	
SP4224	4	Upholstered Panel	24 x 2½ x 42
SP4236	5	Upholstered Panel	36 x 2½ x 42
SP342	2	3 Way T Connector 42"	
SPCAP42	4	End Cap 42"	
OSTCBBSINGI F	4	Connector Beam Bracket	

Panel System 7 (Panels Only) Total List: \$4,565.00 Complete Package 7† (w/Desks) Total List: \$33,306.00 Excludes Seating & Accessories Pictured w/**NEW!** Orion White Managers Seating



PW Pewter Fabric w/CR Charcoal Frame

Note: OS109 is available in NEW! AR Arcadia White, AE American Elm, ES Espresso, MW Modern Walnut, CG Coastal Gray & WH White Only.







COMPLETE PACKAGE 9† | Components

SKU#	QTY	DESCRIPTION	WxDxH
OS182R†	1	Credenza w/Corner Ext Rt	71 x 24/36 x 29½
OS182L†	1	Credenza w/Corner Ext Lt	71 x 24/36 x 29½
OS192†	2	Reversible Return	35 x 24 x 29½
OS166†	2	Deluxe Full Pedestal - B/B/F	15½ x 22 x 28½
SPG6636	6	Opaque View-Through Panel	36 x 2½ x 66
SP4236	4	Upholstered Panel	36 x 2½ x 42
SP266	2	2 Way Corner Connector 66"	
SP366	1	3 Way T Connector 66"	
SPCAP42	3	End Cap 42"	
SPCAP24	2	End Cap 24"	

Note: Panel System 9 is based on a 1 x 2 person pod.

Note: **NEW!** Arcadia White & American Elm <u>only</u> available for select SKUs. Select SKUs are notated by a † mark at the end of their SKU.

COMPLETE PACKAGE 10† | Components

SKU#	QTY	DESCRIPTION	WxDxH
OS182R†	2	Credenza w/Corner Ext Rt	71 x 24/36 x 29½
OS182L†	2	Credenza w/Corner Ext Lt	71 x 24/36 x 29½
OS192†	4	Reversible Return	35 x 24 x 29½
OS166†	4	Deluxe Full Pedestal - B/B/F	15½ x 22 x 28½
SPG6636	8	Opaque View-Through Panel	36 x 2½ x 66
SP4236	8	Upholstered Panel	36 x 2½ x 42
SP366	2	3 Way T Connector 66"	
SP466	1	4 Way T Connector 66"	
SPCAP42	6	End Cap 42"	
SPCAP24	4	End Cap 24"	

Panel System 10 (Panels Only)
Total List: \$10,770.00
Complete Package 10† (w/Desks)
Total List: \$18,498.00
Excludes Accessories



PW Pewter Fabric w/CR Charcoal Frame



VIZUAL



A Magnetic Steel Dry-Erase Board with Aluminum Frame

- Magnetic, steel surface dry-erase boards with a professional aluminum frame that comes with a 4-Corner mounting system. These can be mounted vertically or horizontally. These boards feature a 10-Year Surface Warranty.

A. Magnetic Steel Dr	y-Erase Board w	ith Aluminum Fra	ime			
OS05071MS	WH White	36"W x 48"H	7 lbs	\$405.00		
OS21071MS	WH White	48"W x 96"H	19 lbs	\$1,057.00		
OS27071MS	WH White	48"W x 72"H	14 lbs	\$795.00		
B. Magnetic Glass Dry-Erase Board						
QSOSL0701MG	WH White	24"W x 36"H	14 lbs	\$414.00		
OS0801MG	WH White	36"W x 48"H	29 lbs	\$767.00		
OS1201MG	WH White	48"W x 72"H	57 lbs	\$1,603.00		
OS2501MG	WH White	48"W x 96"H	93 lbs	\$2,233.00		
C. Double-Sided Dry-Erase Mobile Revolving Easel with Silver Frame						
OSR5507MD	WH White	48"W x 72"H	86 lbs	\$3,989.00		



C Double-Sided Dry-Erase Mobile Revolving Easel

- Magnetic, steel surface on both sides of the easel with a steel, tubular frame and support bars that makes it one of the most stable mobile easels in the marketplace. These boards feature a10-Year Surface Warranty. Ready to Assemble.



B Magnetic Glass Dry-Erase Board

- High-quality, magnetic glass dry-erase board surface made with tempered glass for safer use with a 4mm thickness and water resistant. These boards feature a Lifetime Limited Warranty.



DRY-ERASE BOARD FEATURES

Magnetic steel boards come with a snap-on plastic pen tray for easy accessory storage



Glass boards come with square corners with a pass-through mounting hardware



Magnets, pen tray and wall mounting hardware is all included with glass boards



MOBILE EASEL FEATURES

Pen and accessory tray can be repositioned easily for whatever is more comfortable and efficient for you



Adjustable, easel pad clips will virtually hold any size easel in place easily & an easel pad that stands at 80" x 24"D.

Note: OSL0701MG, OS05071MS & OS0801MG on this page can be shipped by a small package carrier





VIZUAL





Magnetic Glass Revolver & Mobile Easel

- Magnetic, high-quality glass surface that never ghosts, cleans easily, and is perfect for extensive use over time. The opaque white magnetic surface allows you to use the boards for posting or writing with a heavy-duty chrome stand and locking casters. Polished stainless steel pen tray is included. These boards feature a Lifetime Surface Warranty.

D. Magnetic Glass Mobile Easel with Chrome Frame					
QSOS4850MG WH White 30"W x 42"H 79 lbs \$5,000.00					
E. Magnetic Glass Revolver with Chrome Frame					
QSOS0450MG	WH White	48"W x 60"H	133 lbs	\$6,700.00	

Note: OS4850MG on this page can be shipped by a small package carrier.

QS = QUICKSHIP

FEATURES

- Surfaces are suitable for frequent and extensive use
- Ghost and scratch-resistant
- Glass cleans easily with very little maintenance involved with mild soap and warm water
- High-quality, durable surfaces and frames
- Lifetime Limited Warranty available on all boards





MOBILE GLASS EASEL FEATURES

Magnetic surface doesn't stain or ghost with a tempered glass that is 4mm thick



Includes (2) extension arms for displaying easel pads that tuck away when not in use



Heavy-duty, 5-Star chrome base with locking casters & adjusts from 67"-75" tall



GLASS REVOLVER FEATURES

Double-sided magnetic surface allows you to post notes or charts with a polished stainless steel pen tray included



Rounded corners with beveled edges and a opaque white glass that prevents show-through



Stunning, polished chrome frame with (4) locking casters that are suitable for extensive use all day



Your Table, Your Way!

Build Your Custom Training Table

Training Tables by OfficeSource® provide convenience and flexibility to any workstation, whether it be in a work environment or a classroom. These Training Tables by OfficeSource® feature 7 base options, several top sizes, and 9 finishes giving you the ability to configure them your way! Not only are these tables super customizable, but they also have such a simple yet sophisticated style to them that they can match any space.

Configure Your Way!





Improved Folding Lever




Nine Top Finishes | Several Top Sizes | Seven Base Options



Custom Build Your Training Or Multi-Purpose Table By Combining Table Tops & Bases

TRAINING TABLE BASES

Seven different options to choose from. See Page 104 for details.



RECTANGULAR TOP & SEVERAL SIZES

Rectangular top shape, several different sizes & nine top finishes to choose from. See Page 105 for details.



(†Select SKUs)



ADDITIONAL ACCESSORIES

Add a modesty panel, ganging hardware or locking casters to select bases.





Laminate Top Finishes



Note: NEW! Arcadia White & American Elm only available for select SKUs. Select SKUs are notated by a † mark at the end of their SKU.







NEW! (†Select SKUs)

OS TRAINING TABLES



Available In BK Black & SI Silver



Available In BK Black, SI Silver & WH White



Available In SI Silver & BK Matte Black



Optional Locking Casters Available for "T" Leg



G

Available In **BK** Black & **SI** Silver

281/2"H



Available In BK Black & SI Silver



Optional Locking Casters Available for Unite Adj. Leg



Flip Top Nesting Base - Style 1 Includes Modesty Panel for Wire Management & Privacy



Available In **BK** Black & **SI** Silver

A Flip Top, Nesting Base - Style 1

OSBF48 (For OST2448 Tops) \$543.00 ea. OSBF60 (For OST2460 Tops) \$614.00 ea. OSBF72 (For OST2472 Tops) \$662.00 ea.

D "T" Leg Base - Style 4 OSTLEG24 (For 24"D Tops) \$458.00 ctn. OSTLEG30 (For 30"D Tops) \$492.00 ctn. Note: Priced and sold as a set of (2).

F Post Leg Base - Style 6 **OSPOST28C** (With Casters) OSPOST28G (With Glides)

\$144.00 ctn. \$142.00 ctn.

72" Stiffener Support

Note: Priced and sold as a set of (2).

B Flip Top, Nesting Base - Style 2

OSTLF60* (For 60"W Tops) \$821.00 ea. OSTLF72* (For 72"W Tops) \$869.00 ea.

E Offset Square Leg Base - Style 5 OSTSQPOSTLEG (For All Tops) \$253.00 ctn. Note: Priced and sold as a set of (2).

G Unite Adj. Height Leg Base - Style 7 OSTULEG2485H (For 24"D Tops) \$362.00 ea.

Note: Adj. Height Legs Require Brackets & Beams (See Page 117)

C Flat Metal "T" Leg Base - Style 3

- (For 24"D & 30"D Tops)

OSFTLEG24 \$528.00 ctn.

235/8"W x 6"D x 281/2"H

OSFTLEG30 \$658.00 ctn.

28"W x 6"D x 281/2"H

Note: Flat Metal "T" Leg Base Priced & Sold as a Set of (2). Tops 60" or larger require the purchase of stiffener bars.

Metal Base Finishes



OPTIONAL HARDWARE & ACCESSORIES

60" Stiffener Support (For Tops 60" or larger) OST60MSBK*

(For Tops 72" or larger) OST72MSBK* List: \$112.00 ctn. List: \$140.00 ctn.

*Note: Tops 60" Or Larger Require the Purchase of Stiffener Bars when using Base Styles 3, 4, 5 & 6. (OST60MS or OST72MS - Stiffeners Come In Set of 2).

Note: OST60MS & OST72MS Priced and sold as a set of (2).

Flat Bracket **OSTFBBK** List: \$28.00 ea.

Ganging Hardware OSTGCBK List: \$70.00 ea.



Optional Casters (For "T" Leg Bases - Set of 2) **OSTCCASTERSBK**

List: \$40.00 ea.

Note: Must order (1) Set Per Leg.

Optional Casters (For Unite Adj. Leg Base - Set of 2) **OSTULEGCASTERSBK** List: \$65.00 ea.

Note: OSPOST28C, OSFTLEG24, OSFTLEG30 OSPOST28G, OSTFB, OSTGC, OSTULEGCASTERS & OSTCCASTERS can be shipped by a small package carrier.







OST2448† 48"W x 24"D \$360.00 OST2460† 60"W x 24"D \$405.00 OST2466† 66"W x 24"D \$443.00 OST2472† 72"W x 24"D \$443.00 OST3048† 48"W x 30"D \$393.00 OST3060† 60"W x 30"D \$487.00 OST3066† 66"W x 30"D \$519.00 OST3072† 72"W x 30"D \$519.00 OST3672† 72"W x 36"D \$628.00



OSTYP22† | Components

SKU#	QTY	DESCRIPTION	WxDxH
OST2472†	4	Rectangular Top	72 x 24 x 1
OSTULEG2485H	8	Unite Adj. Height Leg Base	63¼ x 20½ x 24-28½
OSTADJMDB4872	4	Adj. Support Beam - For Top	43 x 1 x 2
OSTCBBSINGLE	8	Connector Beam Bracket	
OSTULEGCASTERS	8	Casters - (Set of 2)	

Note: Adj. Height Legs Require Brackets & Beams. (See Page 117)





Metal Perforated Modesty Panels - 15"H (18"H w/Included Brackets)

OSMMP1853 (For 60"W Tops) **OSMMP1865** (For 72"W Tops) \$213.00

Available In SI Silver, BK Matte Black

Note: Metal Modesty Panels are for "T", Post, Unite Height Adjustable & Square Leg Bases.



(Includes Integral Cable Trough)

Modesty Panel w/Trough - 101/4"H **OSTLFMOD60** (For 60"W Tops) \$149.00 **OSTLFMOD72** (For 72"W Tops) \$162.00

Available In SI Silver, BK Matte Black Note: For Flip Top nesting table bases (Style 2).



















AR Arcadia White **NEW!** (†Select SKUs) **AE** American Elm (†Select SKUs)

CG Coastal Gray ES Espresso

MW Modern Walnut MH Mahogany

CH Cherry

WH White

MA Maple

Note: NEW! Arcadia White & American Elm only available for select SKUs. Select SKUs are notated by a † mark at the end of their SKU.









NEW! OSTYP346† | Components

SKU#	QTY	DESCRIPTION	WxDxH
OSBF72	6	Flip Top, Nesting Base	72 x 20½ x 28½
OST2472†	6	Rectangular Top	72 x 24 x 1

Training Typical - Style 1 OSTYP14†

Total List: \$6,114.00 60"W x 24"D x 291/2"H Excludes Seating & Accessories

OSTYP14† | Components

SKU#	QTY	DESCRIPTION	WxDxH
OST2460†	6	Rectangular Top	60 x 24 x 1
OSBF60	6	Flip Top, Nesting Base	51¼ x 20½ x 28½

Training Typical - Style 1 OSTYP03†

Total List: \$3,612.00 48"W x 24"D x 291/2"H **Excludes Seating & Accessories**

OSTYP03† | Components

SKU#	QTY	DESCRIPTION	WxDxH
OST2448†	4	Rectangular Top	48 x 24 x 1
OSBF48	4	Flip Top, Nesting Base	37½ x 20½ x 28½

 $Note: \textbf{\textit{NEW!}} \ Arcadia \ White \& \ American \ Elm \ \underline{\textbf{\textit{only}}} \ available \ for \ select \ SKUs. \ Select \ SKUs \ are \ notated \ by \ a \ \dagger \ mark \ at \ the \ end \ of \ their \ SKUs.$









OSTYP320† | Components

SKU#	QTY	DESCRIPTION	WxDxH
OST2472†	7	Rectangular Top	72 x 24 x 1
OSTLF72	7	Flip Top, Nesting Base	58 x 23 x 28½

Training Typical - Style 2 OSTYP27†

Total List: \$13,750.00 Single Unit: 60"W x 24"D x 29½"H Excludes Seating & Accessories

OSTYP27† | Components

SKU#	QTY	DESCRIPTION	WxDxH
OST2460†	10	Rectangular Top	60 x 24 x 1
OSTLF60	10	Flip Top, Nesting Base	45¾ x 23 x 28½
OSLFMOD60	10	Modesty Panel	44¾ x 2¼ x 10¼

Training Typical - Style 2 OSTYP326†

Total List: \$6,540.00 60"W x 30"D x 29½"H Excludes Seating & Accessories

OSTYP326† | Components

SKU#	QTY	DESCRIPTION	WxDxH
OST3060†	5	Rectangular Top	60 x 30 x 1
OSTLF60	5	Flip Top, Nesting Base	45¾ x 23 x 28½

 $Note: \textbf{\textit{NEW!}} \ A readia \ White \& \ American \ Elm \ \underline{\textbf{\textit{only}}} \ available \ for \ select \ SKUs. \ Select \ SKUs \ are \ notated \ by \ a + mark \ at \ the \ end \ of \ their \ SKU.$









Note: OSTYP312 is based on a single desk workstation set-up. For multiple desk units, please double the amount as needed.

NEW! OSTYP353† | Components

SKU#	QTY	DESCRIPTION	WxDxH
OST2472†	6	Rectangular Top	72 x 24 x 1
OSTLF72	6	Flip Top, Nesting Base	58 x 23 x 28½

Training Typical - Style 4 OSTYP358†

Total List: \$13,846.00 48"W x 30"D x 291/2"H Excludes Seating & Accessories

NEW! OSTYP358† | Components

SKU#	QTY	DESCRIPTION	WxDxH
OST3060†	10	Rectangular Table Top	60 x 30 x 1
OSTLEG30	10	"T" Leg Base (Set of 2)	30 x 6 x 28½
OSTAP1530S	8	Frosted Acrylic Shield	30 x 1/4 x 15
OST60MSBK	10	Black Stiffener Support (Set of 2)	48 x 21/4 x 1
OSTSBUDMDUAL	8	Dual Mount Shield Bracket (Set of 2)	

Training Typical - Style 4 OSTYP312†

Total List: \$1,922.00 60"W x 24"D x 441/2"H **Excludes Seating & Accessories**

OSTYP312† | Components

SKU#	QTY	DESCRIPTION	WxDxH
OSTLEG24	2	"T" Leg Base (Set of 2)	24 x 6 x 28½
OST2460†	1	Rectangular Table Top	48 x 30 x 1
OSCLMBSI	2	Work Surface Clamp Bracket	
OSTFP1554	1	Fabric Shield	54 x ½ x 15
OST60MSBK	1	Black Stiffener Support (Set of 2)	48 x 2¼ x 1

Note: **NEW!** Arcadia White & American Elm **only** available for select SKUs. Select SKUs are notated by a † mark at the end of their SKU.









OSTYP19† | Components

SKU#	QTY	DESCRIPTION	WxDxH
OST3048†	8	Rectangular Table Top	48 x 30 x 1
OSTLEG30	8	"T" Leg Base (Set of 2)	30 x 6 x 28½
OSTAP1542S	4	Frosted Acrylic Shield	42 x ¼ x 15
OSTSBUDMDUAL	4	Desk Mount Shield Brackets	(Set of 2)

Training Typical - Style 5 OSTYP08†

Total List: \$4,196.00 60"W x 30"D x 29½"H Excludes Seating & Accessories

OSTYP08† | Components

SKU #	QTY	DESCRIPTION	WxDxH
OST3060†	4	Rectangular Top	60 x 30 x 1
OSTSQPOSTLEG	8	Offset Square Legs Base	2 x 2 x 28½
OST60MSBK	2	Black Stiffener Support (Set of 2)	48 x 2¼ x 1

Training Typical - Style 6 OSTYP07†

Total List: \$3,492.00 72"W x 30"D x 29½"H Excludes Seating & Accessories

OSTYP07† | Components

SKU#	QTY	DESCRIPTION	WxDxH
OST3072†	4	Rectangular Top	72 x 30 x 1
OSPOST28G	8	Post Table Leg Base (Set of 2)	4-6" Dia x 281/2
OST72MSBK	2	Black Stiffener Support (Set of 2)	60¼ x 2¼ x 1





Boat Shaped Conference Table w/Slab Base

(*Two Piece Tops w/Two Grommets)

72"W x 20/35"D x 291/2"H OS235† 6' Table Length \$822.00 OS236† 8' Table Length 95"W x 28/44"D x 291/2"H \$1,456.00 **OS237**†* 10' Table Length 120"W x 32/471/4"D x 291/2"H \$2,309.00 144"W x 32/471/4"D x 291/2"H OS238†* 12' Table Length \$3,151.00

Boat Shaped Conference Table w/Elliptical Base

(*Two Piece Tops w/Two Grommets)

OSELP236† 8' Table Length 95"W x 28/44"D x 291/2"H \$2,418.00 OSELP237†* 10' Table Length 120"W x 32/471/4"D x 291/2"H \$3,271.00 144"W x 32/471/4"D x 291/2"H OSELP238†*12' Table Length \$4,621.00

Note: Grommets standard on all conference tops. NEW! Arcadia White, Espresso, Modern Walnut & Coastal Gray come standard with Silver Grommets. American Elm, Cherry, Mahogany & Maple come standard with Black Grommets.

Note: Elliptical Bases Only Available in NEW! Arcadia White, American Elm, Espresso, Modern Walnut, & Coastal Gray and come standard with Silver Trim Legs.

> Pictured (1) OSELP236 - 8' Boat Shaped Table w/Elliptical Base





Mobile Lectern OS216

23%"W x 23%"D x 46"H List: \$946.00

Note: Available in CG Coastal Gray, ES Espresso & MH Mahogany Only.

OPTIONAL POWER





Power Insert OSTBPOWER

Cutout: 95/32"W x 41/2"D Overall: 10%"W x 4%6"D List: \$874.00

Available In SI Silver & BK Black

Note: This product can be shipped by a small package carrier.



(See Page 234 for details)





CG Coastal Gray

ES Espresso

MW Modern Walnut

MH Mahogany (Select SKUs)

CH Cherry (Select SKUs)



MA Maple (Select SKUs)

Note: NEW! Arcadia White & American Elm only available for select SKUs. Select SKUs are notated by a † mark at the end of their SKU.



AR Arcadia White

NEW! (†Select SKUs)

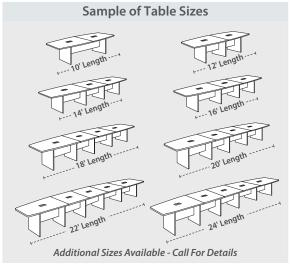


Boat Shaped Conference Table			Boat Shaped C	Conference Table		
w/Slab Base - 471/4"D x 291/2"H				w/Elliptical Base - 47¼"D x 29½"H		
(*Two Piece To	ops w/Two Gromme	ets)	(*Two Piece Tops w	(*Two Piece Tops w/Two Grommets)		
OS237†*	10' Length	\$2,309.00	OSELP237†*	10' Length	\$3,271.00	
OS238†*	12' Length	\$3,151.00	OSELP238†*	12' Length	\$4,621.00	
OSCB14†	14' Length	\$3,920.00	OSCBELP14†	14' Length	\$6,149.00	
OSCB16†	16' Length	\$4,494.00	OSCBELP16†	16' Length	\$6,723.00	
OSCB18†	18' Length	\$5,263.00	OSCBELP18†	18' Length	\$8,251.00	
OSCB20†	20' Length	\$5,837.00	OSCBELP20†	20' Length	\$8,825.00	
OSCB22†	22' Length	\$6,606.00	OSCBELP22†	22' Length	\$10,353.00	
OSCB24†	24' Length	\$7,180.00	OSCBELP24†	24' Length	\$10,927.00	
OSCB26†	26' Length	\$7,949.00	OSCBELP26†	26' Length	\$12,455.00	
OSCB28†	28' Length	\$8,523.00	OSCBELP28†	28' Length	\$13,029.00	
OSCB30†	30' Length	\$9,292.00	OSCBELP30†	30' Length	\$14,557.00	

Note: Grommets standard on all conference tops. **NEW!** Arcadia White, Espresso, Modern Walnut & Coastal Gray come standard with Silver Grommets. American Elm, Cherry, Mahogany & Maple come standard with Black Grommets.

Note: Elliptical Bases Only Available in NEW! Arcadia White, American Elm, Espresso, Modern Walnut, & Coastal Gray and come standard with Silver Trim Legs.





OPTIONAL POWER

Power Insert OSTBPOWER

Cutout: 95/32"W x 41/2"D Overall: 103/8"W x 41/16"D

List: \$874.00



Note: This product can be shipped by a small package carrier.





















AR Arcadia White **NEW!** (†Select SKUs)



CG Coastal Gray

ES Espresso

MW Modern Walnut

MH Mahogany (Select SKUs)

CH Cherry (Select SKUs)

WH White (Select SKUs)

MA Maple (Select SKUs)

Note: NEW! Arcadia White & American Elm only available for select SKUs. Select SKUs are notated by a † mark at the end of their SKU.





A 96"W Standing

Height Table (Not Pictured) (6 Cutouts for EVT900BK)

EVST8

951/4"W x 471/4"D x 42"H List: \$5,346.00

C 96"W Sitting Height **Conference Table**

(2 Pre-cut Grommet Inserts + Covers)

951/4"W x 471/4"D x 293/4"H List: \$2,943.00

E 42"W Round **Conference Table** EV42R

42"W x 42"D x 293/4"H List: \$1,215.00

B 72"W Sitting Height **Conference Table**

(Pre-cut Grommet Insert + Cover)

EVT6

72"W x 471/4"D x 293/4"H List: \$2,814.00

D 120"W Sitting Height Conference Table

(2 Pre-cut Grommet Inserts + Covers)

EVT10

120"W x 471/4"D x 293/4"H List: \$5,080.00



OPTIONAL POWER

Daisy Chain Power Module (For EVST8 Only)

EVT900BK (Black Only) List: \$660.00

Note: Daisy chained up to (3) power modules only. Power modules are sold separately as a set of (3).



GG Gauntlet Gray w/Graphite Metal

Note: **OSTBPOWER** is an optional power insert option that fits EVT6, EVT8 & EVT10.

This product is part of a complete collection. See Pages 6-9

ROWLAND

A 48"W Conference Table CM2048

48"W x 48"D x 30"H List: \$3,075.00

Multiple tables can be put together to create your desired length.



MH Mahogany



This product is part of a complete collection. See Pages 16-17







Design Your Own With OfficeSource®

A well designed meeting room can facilitate great discussions, idea generation, productive meetings, and even just a place to relax. The perfect conference table can help create a professional environment when interacting with clients or customers. The perfect multi-purpose table can create an atmosphere for collaboration and to enjoy a break or a meal.

TABLE LEG BASE OPTIONS

Several different table bases to choose from with varying finish options.

- 1. Flat "T" Metal Leg Base (Silver & Matte Black)
- Cube Laminate Base (9 Finishes Select SKUs)
- 3. "X" Laminate Base (7 Finishes Select SKUs)
- 4. Oblique Style Wood Base (Modern Walnut & Coastal Gray)
- 5. Oblique Style Metal Base (Silver & Matte Black)
- 6. 41" Oblique Style Metal Base (Silver & Matte Black)
- 7. Unite Style Base 281/2" (Silver & Matte Black)
- 8. Unite Style Base 41" (Silver Only)
- 9. Beveled Leg Base (Silver & Matte Black)
- 10. Board Style Base (Brushed Aluminum & Matte Black)
- 11. Tri-Leg Base (Silver Only)
- 12. Cross Base (Matte Silver & Matte Black)
- 13. 4 Prong Base (Brushed Aluminum)
- 14. Round Base (Brushed Aluminum & Matte Black)
- 15. Square Base (Brushed Aluminum)
- 16. Slab End Panel Laminate Base (9 Finishes)
- 17. 18" Or 28" Hairpin Leg Base (Silver & Matte Black)

SEVERAL TOP SHAPES & SIZES

Choose from Rectangular, Boat Shaped, Half Boat Shaped, Round, Square & Clear Glass

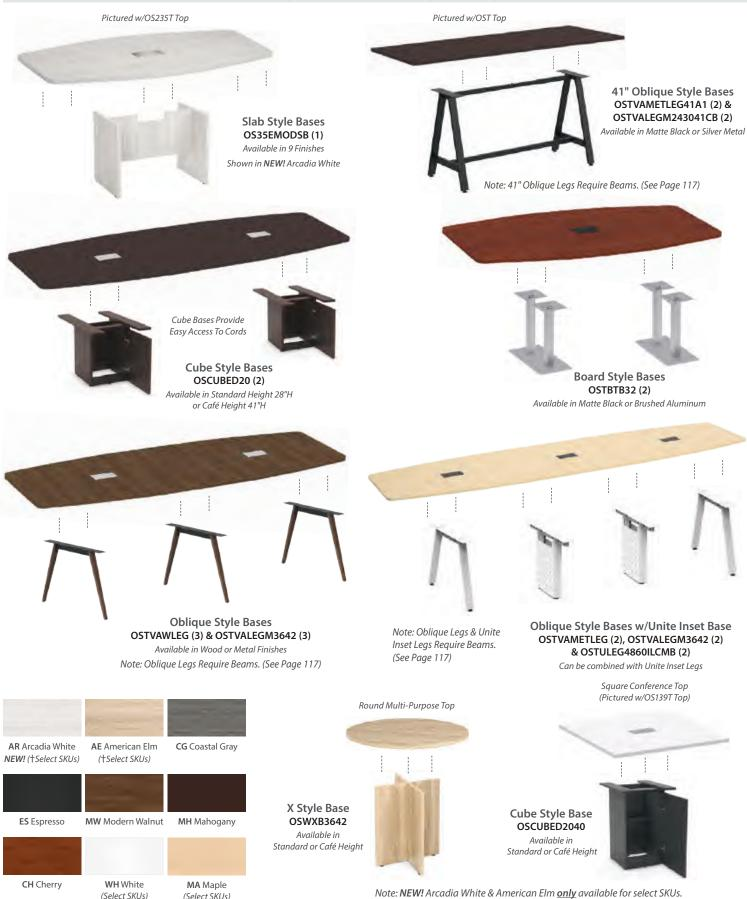
Configure Your Way!







Custom Build Your Training Or Multi-Purpose Table By Combining Table Tops & Bases



Some items in this collection come ready-to-assemble.

(Select SKUs)

(Select SKUs)

Select SKUs are notated by a † mark at the end of their SKU.



OfficeSource® Tables are put to use in many different ways. Great Options for Both Style and Versatility.

Breakroom • Classroom • Office • Training • Lobby







Laminate Conference Tops Include PVC Tough Edge Ensures Long-lasting Durability



Half Boat Shaped Top

Round Clear Glass Top

CONFERENCE TOPS

Boat Shaped Conference Tops

OS235T†	6' Boat Shape Top	71"W x 36"D x 11/2"H	\$487.00
OS236T†	8' Boat Shape Top	95"W x 44"D x 1½"H	\$805.00
OS237THALF†*	5' Boat Shape Top	60"W x 47¼"D x 1½"H	\$776.00
OS238THALF†*	6' Boat Shape Top	71"W x 47¼"D x 1½"H	\$1.063.00

^{*}Note: Two half tops needed to make a 10' or 12' table.

Square & Rectangular Conference Tops

 OS139T†
 4' Square Top
 47¼"W x 47¼"D x 1½"H
 \$791.00

 OS437THALF†* Half Rectangular Top
 60"W x 47"D x 1½"H
 \$735.00

 OS438THALF†* Half Rectangular Top
 71"W x 47"D x 1½"H
 \$1,031.00

Note: Grommets standard on all conference tops, including half tops.



MULTI-PURPOSE TOPS

OST42S

Rectangular Tops			
OST2460†	Rectangular Top	60"W x 24"D x 1"H	\$405.00
OST2466†	Rectangular Top	66"W x 24"D x 1"H	\$443.00
OST2472†	Rectangular Top	72"W x 24"D x 1"H	\$443.00
OST3060†	Rectangular Top	60"W x 30"D x 1"H	\$487.00
OST3066†	Rectangular Top	66"W x 30"D x 1"H	\$519.00
OST3072†	Rectangular Top	72"W x 30"D x 1"H	\$519.00

Round & Square Tops			
OST30R	30" Round Top	30" Dia x 1"H	\$282.00
OST36R†	36" Round Top	36" Dia x 1"H	\$315.00
OST42R†	42" Round Top	42" Dia x 1"H	\$360.00
OST48R†	48" Round Top	48" Dia x 1"H	\$443.00
OSGT24RCLE	EAR 24" Round Glass	24" Dia x ½"H	\$543.00
OSGT36RCLE	EAR 36" Round Glass	36" Dia x ½"H	\$708.00
OST30S	30" Square Top	30"W x 30"D x 1"H	\$282.00
OST36S†	36" Square Top	36"W x 36"D x 1"H	\$315.00

OST48S 48" Square Top 48"W x 48"D x 1"H \$443.00 Note: Round glass tops compatible with **OSTRB2319**, **OSTSQ2319**, **OSTHDXB2319** & **OSTHDXB3019** bases only. Multi-purpose tops <u>DO NOT</u> come with grommets.

42"W x 42"D x 1"H

42" Square Top

Note: **NEW!** Arcadia White & American Elm <u>only</u> available for select SKUs. Select SKUs are notated by a † mark at the end of their SKU.



Walnut

\$360.00



(281/2"H or 41"H) Includes Door For Easy Access To Electrical



Slab End Panel Base Used with OS235T Only



Oblique Bases (Metal or Wood Legs) - 281/2"H Mounts & Beam(s) Required



41"H Oblique Bases (Metal) - 41"H Support Kit & Beams Required



Unite Bases (281/2"H or 41"H) Brackets & Beams Required



Beveled Leg Base (281/2"H) Brackets & Beams Required



Board Table Base (281/2"H)



Tri-Leg (For 3 Or 4 Leg Options)



Hairpin Legs (18"H or 28"H) (For 3 Or 4 Leg Option) Hardware Included



Inset Leg Base (281/2"H) Brackets Included

*Note: Certain Bases Require Beams & Brackets. See Page 117 for more details.

Note: Hairpin Legs & Flat Metal "T" Leg bases can be shipped by a small package carrier.

A Cube Laminate Table Base - 28½ & 41"H

OSCUBED20† 19½"W x 19½"D x 28½"H \$635.00 **OSCUBED2040** 19½"W x 19½"D x 41"H \$709.00

Note: Café Height Base can be used with rectangular tops, but require two bases. Table base heights do not include top, add top thickness of 1" for complete table height. Two bases are required for OSCUBED20 & OSCUBED2040 to be used with 6' conference table tops.

OSCUBED2040 available In CG Coastal Gray, ES Espresso, MW Modern Walnut & WH White only

B Slab End Panel Laminate Base - 28"H

OS35EMODSB† 38¼"W x 23%"D x 28½"H \$335.00

Note: Slab End Panel Base used with OS235T only. Available In NEW! AR Arcadia White, CH Cherry, MH Mahogany, ES Espresso, MA Maple, MW Modern Walnut, CG Coastal Gray, WH White & AE American Elm

C Oblique Legs - 281/2"H

OSTVAMETLEG* (Metal Legs) \$140.00 OSTVAWLEG* (Wood Legs) \$154.00

Available In SI Silver, BK Matte Black, MW Modern Walnut & CG Coastal Gray

Note: Oblique Legs require OSTVALEGM leg mounts.

D Oblique Legs - 41"H

OSTVAMETLEG41A1* (Metal Legs) \$191.00

Note: 41" Metal Oblique Legs require Support Leg Kit. Legs require at least (2) Adjustable Beams when used. Support Leg Kit contains cross beam & leg mount. Available In SI Silver & BK Matte Black

E Unite Leg Bases - 41"H

OSTULEG2441A1* (For 24"D Tops) \$375.00 OSTULEG3041* (For 30"D Tops) \$384.00 \$506.00 OSTULEG3641* (For 36"D Tops)

Available In SI Silver Only

Unite Leg Bases - 281/2"H

OSTULEG24*	(For 24"D Tops)	\$326.00	
OSTULEG30*	(For 30"D Tops)	\$341.00	
OSTULEG36*	(For 36"D Tops)	\$464.00	
OSTULEG48*	(For (2) 24"D Tops)	\$492.00	
OSTULEG60*	(For (2) 30"D Tops)	\$522.00	
Available In SI Silver & BK Matte Black			

F Beveled Leg Base

OSTLEGBV24*	(For 24"D Tops)	\$448.00
OSTLEGBV30*	(For 30"D Tops)	\$501.00
OSTLEGBV36*	(For 36"D Tops)	\$626.00
OSTLEGBV48*	(For (2) 24"D Tops)	\$750.00
OSTLEGBV60*	(For (2) 30"D Tops)	\$827.00

G Board Table Base

OSTBTB32 1"W x 5"D x 281/2"H \$937.00 Available In BA Brushed Aluminum & BK Matte Black

H Tri-Leg - Single Leg

OSTVLEG128* 32"W x 16"D x 281/2"H \$136.00

Available In SI Silver Only

Laminate Base Finishes

Available In SI Silver & BK Matte Black

I Hairpin Leg (Set of 4)

HP18LEG 18"H \$352.00 HP28LEG 28"H \$448.00

Available In SI Silver & BK Matte Black

J Inset Leg - 281/2"H

OSTULEG4860ILCMB* \$737.00 (Includes Removable Wire Management Cover & OSTMBMBC Brackets)

Available In SI Silver Only

K Flat Metal "T" Leg Base

- (For 24"D & 30"D Tops)

OSFTLEG24 \$528.00 ctn.

235/8"W x 6"D x 281/2"H

OSFTLEG30 \$658.00 ctn.

28"W x 6"D x 281/2"H

Note: Flat Metal "T" Lea Base Priced & Sold as a Set of (2). Tops 60" or larger require the purchase of stiffener bars.

Available In SI Silver & BK Matte Black





NEW! (†Select SKUs)

AE American Elm (†Select SKUs)









(Select SKUs)







MA Maple (Select SKUs)

Metal Leg Base Finishes









Note: **NEW!** Arcadia White & American Elm only available for select SKUs. Select SKUs are notated by a † mark at the end of their SKU.









Table Hardware - Beams & Supports for Oblique, Beveled & Unite Leg Bases



Adjustable Beam OSTADJMDB4872*

(Extends For Desks 48-72"W) List: \$181.00 ea.

OSTADJMDB7896*

(Extends For Returns 78-96"W & 48" Bridge Tops) List: \$224.00 ea.

Beam Cover

(Cover To Conceal Adj. Beam

& Hardware For 72"W Tops Only) **OSTMDB72C*** (Not Pictured) List: \$154.00 ea.



Return Bracket

OSTRBB* (For Adjustable Beams) List: \$64.00 ea. Note: Includes (2) OSTFB.



Includes (2) Flat Plates

Return Support **OSTRETSUPPORTSI** (Silver Only)

10%"W x 7"D x 2%"H List: \$87.00 ea.



Connector Beam Bracket

OSTCBBEVSI (Silver Only) (Required For Beveled Leg Base) List: \$83.00 ea. Note: 1 or 2 Required



Depending On Usage.

Connector Beam Bracket OSTMBMBCSI (Pair - Silver Only)

(For Oblique & Inset Legs) List: \$70.00 ea.



Connector Beam Bracket OSTCBBSINGLE*

(For Unite Leg Base) List: \$56.00 ea. Note: 1 or 2 Required Depending On Usage.

Support Leg Kit (For 41"H Oblique Legs Only)

OSTVALEGM243041CB* (For 24-30"D Tops) List: \$245.00 ea.

OSTVALEGM364241CB*

(For 36-42"D Tops) List: \$332.00 ea.

OSTVALEGM486041CB*

(For 48-60"D Tops) List: \$451.00 ea.



Oblique Leg Mounts OSTVALEGM2430*

(For 24-30"D Tops) List: \$140.00 ea.

OSTVALEGM3642* (For 36-42"D Tops)

List: \$169.00 ea.

OSTVALEGM4860* (For 48-60"D Tops)

List: \$253.00 ea.

Note: Required for both Metal & Wood Oblique Legs.







Standard Height Bases All metal bases available in Standard or Café height; Round, Square & 4 Prong also available in occasional height.



Cross Base (281/2"H or 40"H) (Shown in Matte Silver)

4 Prong Base (19"H, 28"H or 41"H) (Shown in Brushed Aluminum)



Round Base (19"H, 28"H or 41"H) (Shown in Brushed Aluminum)

Round Base

Square Base



Square Base (19"H, 28"H or 41"H) (Shown in Brushed Aluminum)

X Base

281/2"H

X Base

Without Table Top



4 PRONG BASES

\$326.00

\$357.00

\$448.00

OSTHDXB2319	Occasional Height Base (Fits up to 36" Tops)	\$739.00
OSTHDXB2328	Standard Base (Fits up to 36" Tops)	\$771.00
OSTHDXB2341	Café Height Base (Fits up to 30" Tops)	\$880.00
OSTHDXB3019	Occasional Height Base (Fits up to 48" Tops)	\$925.00
OSTHDXB3028	Standard Base (Fits up to 48" Tops)	\$957.00
OSTHDXB3041	Café Height Base (Fits up to 36" Tops)	\$1,066.00

Occasional - 19"H, Standard

- 28"H or Café Height - 41"H

Occasional - 19"H, Standard

- 28"H or Café Height - 41"H

Note: Café Height Base Can Be Used With Rectangular Tops, But Require Two Bases. Available In BA Brushed Aluminum

Available In SI Matte Silver & BK Matte Black **ROUND & SQUARE BASES**

CROSS BASES

OSTXBM24

OSTXBM33

OSTRB2319	Occasional Height Round Base (Fits up to 36" Tops)	\$684.00
OSTRB2328	Standard Round Base (Fits up to 42" Tops)	\$704.00
OSTRB2341	Café Height Round Base (Fits up to 30" Tops)	\$752.00
OSTSQ2319	Occasional Height Square Base (Fits up to 36" Tops)	\$742.00
OSTSQ2328	Standard Square Base (Fits up to 42" Tops)	\$744.00
OSTSQ2341	Café Height Square Base (Fits up to 30" Tops)	\$823.00

Standard Base - (Fits up to 36" Tops)

Standard Base - (Fits up to 48" Tops)

OSTXBM3341 Café Height Base - (Fits up to 36" Tops)

Round Bases Available In BA Brushed Aluminum & BK Matte Black Square Bases Available in BA Brushed Aluminum Only

Metal Finishes **BK** Matte Black SI Matte Silver **BA** Brushed Aluminum

X TABLE BASES

OSWXB3642†	X Base (For 36" & 42" Tops)	\$285.00
OSWXB48	X Base (For 48" Top)	\$357.00

Available In NEW! AR Arcadia White, CH Cherry, MH Mahogany, ES Espresso, MW Modern Walnut, CG Coastal Gray & AE American Elm (OSWXB3642 Only).

Note: **NEW!** Arcadia White & American Elm <u>only</u> available for select SKUs. Select SKUs are notated by a † mark at the end of their SKU.

Note: OSTRB2328 & OSTRB2341 table bases can be shipped by a small package carrier.



Base Styles (17 Base Options)

Work Surfaces (Variety of Shapes & Sizes, 9 Finishes)















OSTYP331† | Components

SKU #	QTY	DESCRIPTION	WxDxH
OST2472†	5	Rectangular Top	72 x 24 x 1
OST36R†	4	36" Round Laminate Top	36 x 36 x 1
OST72MSBK	5	Black Stiffener Support (Set of 2)	60¼ x 2¼ x 1
OSTRB2328	4	Standard Round Base	22% x 22% x 19
OSTRB2341	10	Café Height Round Base	22¾ x 22¾ x 41

Conference Typical OSTYPC25†

Total List: \$822.00 71"W x 36"D x 29½"H Excludes Seating & Accessories

OSTYPC25† | Components

SKU#	QTY	DESCRIPTION	WxDxH
OS235T†	1	6' Boat Shaped Top	71 x 36 x 1½
OS35EMODSB†	1	Slab Laminate Base	38¼ x 23% x 28½

Multi-Purpose Typical OSTYPC12†

Total List: \$3,698.00 72"W x 36"D x 29½"H Excludes Seating & Accessories

OSTYPC12† | Components

SKU#	QTY	DESCRIPTION	WxDxH
OST3672†	2	Rectangular Top	72 x 36 x 1½
OSTULEG36	4	Unite Leg Base (For 36"D Tops)	28½"H
OSTADJMDB4872	2	Adj. Support Beam - For Top	43 x 1 x 2
OSTCBBSINGLE	4	Connector Beam Bracket	

 $Note: \textbf{\textit{NEW!}} \ A readia \ White \& \ American \ Elm \ \underline{\textbf{\textit{only}}} \ available \ for \ select \ SKUs. \ Select \ SKUs \ are \ notated \ by \ a \ \dagger \ mark \ at \ the \ end \ of \ their \ SKU.$









OSTYPC18† | Components

SKU#	QTY	DESCRIPTION	WxDxH
OSTBTB32	2	Board Table Base	32 x 16 x 28½
OS236T†	1	8' Boat Shaped Conference Top	95 x 44 x 1½

Conference Typical OSTYP305†

Total List: \$2,796.00 95"W x 72"D x 72"H Excludes Seating & Accessories

OSTYP305† | Components

SKU#	QTY	DESCRIPTION	WxDxH
OS236T†	1	8' Boat Shaped Conference Top	95 x 44 x 1½
OS156†	2	Laminate Bookcase w/6 Shelves	31½ x 14 x 71

Conference Typical OSTYPC31†

Total List: \$5,379.00 189"W x 47¼"D x 29½"H Excludes Seating & Accessories

OSTYPC31† | Components

SKU#	QTY	DESCRIPTION	WxDxH
OSTVAMETLEG	4	Oblique Metal Legs	1 x 3 x 29%
OSTVALEGM3642	4	Oblique Leg Mounts	
OSTMBMBCSI	2	Silver Connector Beam Bracket (Pair)	
OS238THALF†	2	6' Boat Shape Top	71 x 47¼ x 1½
OS139T†	1	4' Square Top Section	47¼ x 47¼ x 1½
OSTADJMDB4872	6	Adj. Support Beam - For Top	43 x 1 x 2

 $Note: \textbf{\textit{NEW!}} \ A readia \ White \& \ American \ Elm \ \underline{\textbf{\textit{only}}} \ available \ for \ select \ SKUs. \ Select \ SKUs \ are \ notated \ by \ a + mark \ at \ the \ end \ of \ their \ SKU.$









OSTYPC04† | Components

SKU #	QTY	DESCRIPTION	WxDxH
OS238THALF†	2	6' Boat Shape Top	71 x 47¼ x 1½
OSCUBED20†	4	Cube Table Base w/Access Door	19½ x 19½ x 28
OS139T†	2	4' Square Top Section	47¼ x 47¼ x 1½

Conference Typical OSTYPC27†

Total List: \$1,426.00 47"W x 47"D x 30"H Excludes Seating & Accessories

OSTYPC27† | Components

SKU#	QTY	DESCRIPTION	WxDxH
OS139T†	1	4' Square Top Section	47¼ x 47¼ x 1½
OSCUBED20†	1	Cube Table Base w/Access Door	19½ x 19½ x 28



Multi-Purpose Typical OSTYP314†

Total List: \$9,456.00 216"W x 41"H Individual Table - Occasional: 36"W x 42"D x 19"H Individual Table - Café: 36"W x 42"D x 41"H **Excludes Seating & Accessories**

OSTYP314† | Components

SKU#	QTY	DESCRIPTION	WxDxH
OST36R†	3	36" Round Laminate Top	36 x 36 x 1
OST3060†	3	Rectangular Top	60 x 30 x 1½
OSTRB2328	3	Standard Round Base	22% x 22% x 19
OSTSQ2341	6	Café Height Square Base	22¾ x 22¾ x 41

Note: **NEW!** Arcadia White & American Elm <u>only</u> available for select SKUs. Select SKUs are notated by a \dagger mark at the end of their SKU.







Note: **NEW!** Arcadia White & American Elm <u>only</u> available for select SKUs. Select SKUs are notated by a† mark at the end of their SKU.



OSTYP330 is not available in AE American Elm.



OSTYP315† | Components

SKU#	QTY	DESCRIPTION	WxDxH
OST3060†	4	Rectangular Top	60 x 30 x 1½
OSTSQ2341	8	Café Height Square Base	22¾ x 22¾ x 41

Conference Typical OSTYP313†

Total List: \$8,123.00 142"W x 29½"H Excludes Seating & Accessories

OSTYP313† | Components


SKU#	QTY	DESCRIPTION	WxDxH
OS237THALF†	2	5' Boat Shape Top	60 x 47¼ x 1½
OSTVALEGM3642	3	Oblique Leg Mounts	
OSTVAMETLEG	3	Oblique Metal Leg Base (Set of 2)	1 x 3 x 28½
OSTMBMBC	1	Connector Beam Bracket (Pair)	
OSTADJMDB4872	4	Adj. Support Beam - For Top	43 x 1 x 2
OS152†	4	Storage Cabinet	35½ x 22 x 37¼
OS110†	2	Credenza Top	71 x 22 x 1

Multi-Purpose Typical OSTYP330

Total List: \$16,893.00 216"W x 96"D x 42"H Excludes Seating & Accessories

OSTYP330 | Components

SKU#	QTY	DESCRIPTION	WxDxH
OSTULEG60	2	Unite Leg Base (For (2) 30"D Tops)	60 x 115/16 x 281/2
OSTULEG4860ILCMB	2	Inset Leg Base	35 x 5 x 28½
OSTCBBSINGLE	22	Connector Beam Bracket	
OSTADJMDB4872	15	Adj. Support Beam - For Top	43 x 1 x 2
OST3072†	6	Rectangular Top	72 x 30 x 1
OSTRB2319	2	Occasional Round Base	22% x 22% x 19
OST30S	2	30" Square Laminate Top	30 x 42 x 1
OSTMDB72C	3	Beam Cover	67% x 1¼ x 2¾6
OST3672†	3	Rectangular Top	72 x 36 x 1
OSTULEG3641	6	Unite Leg Base (For 36"D Tops)	36 x 115/16 x 41



Multi-Purpose Typical OSTYPC16†

Total List: \$12,042.00 72"W x 30"D x 291/2"H **Excludes Seating & Accessories**

OSTYPC16† | Components

SKU#	QTY	DESCRIPTION	WxDxH
OST3072†	6	Rectangular Top	72 x 30 x 1
OSTSQ2328	12	Standard Square Base	22¾ x 22¾ x 28½



Multi-Purpose Typical OSTYPC33†

Total List: \$2,808.00

Individual Table - Regular: $36"W \times 36"D \times 28\frac{1}{2}"H$ Individual Table - Café: 36"W x 36"D x 41"H

Excludes Seating & Accessories

OSTYPC33† | Components

SKU#	QTY	DESCRIPTION	WxDxH	
OST36R†	4	36" Round Laminate Top	36 x 36 x 1	
OSTXBM3341	2	Café Height Cross Base	33 x 33 x 41	
OSTXBM24	2	Standard Cross Base	24 x 24 x 28½	



NEW! Multi-Purpose Typical OSTYP351

Total List: \$9,990.00 36"W x 36"D x 291/2"H Excludes Seating & Accessories

NEW! OSTYP351 | Components

SKU#	QTY	DESCRIPTION	WxDxH	
OSTHDXB3028	6	Standard 4 Prong Base	29% x 111% x 28	
OSGT36RCLEAR	6	36" Round Glass Top	36 x 36 x 1	

Note: **NEW!** Arcadia White & American Elm <u>only</u> available for select SKUs. Select SKUs are notated by a \dagger mark at the end of their SKU.



A 60"W Conference Table

OSXC2007 (Not Pictured) (Adjustable Foot Levelers Included) 60"W x 30"D x 30¹⁵/16"H List: \$925.00

E Mobile Ottoman OSRL3003

Overall: 20"W x 20"D x 17¾"H List: \$385.00 Available in CR Charcoal Only





B 60"W Low Mobile Collaboration Table OSXC2008

(Locking Nylon Casters Included) 60"W x 30"D x 221/16"H List: \$850.00

C 72"W Low Mobile Collaboration Table OSXC2009

(Locking Nylon Casters Included) 72"W x 30"D x 221/16"H List: \$925.00

D 42"H Standing Height Collaboration Table OSXC2010

(Adjustable Foot Levelers Included) 72"W x 357/6"D x 42"H List: \$1,050.00

FEATURES

- · Contemporary design with 1.8" thick tops and sides
- Full-length center support provides strength and durability
- · Constructed with durable, melamine laminate
- · Some assembly required

DV Dove Gray (Standard)

Give a Dramatic Look to Your Space! Add an OS Laminate Top to any Sofia table - tops are available in any finish option below



OST3072 - Rectangular Top 72"W x 30"D

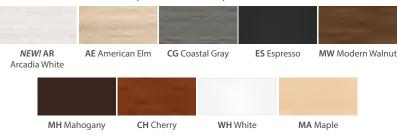
XC2007 (Compatible w/OSXC2009 Only)



OST3672 - Rectangular Top 72"W x 36"D

(Compatible w/OSXC2010 Only)

Optional Laminate Top Finishes





A 24" x 48" Rectangular Coffee Table OSOT2448

475/16"W x 235/8"D x 1513/16"H List: \$925.00

B 36"W Square Coffee Table OSOT36S

35%6"W x 35%6"D x 15¹³/16"H List: \$999.00

C 18"W Square End Table OSOT18S

185/16"W x 185/16"D x 221/16"H List: \$660.00

Finishes **NA** Natural **WA** Walnut

Items in this collection come ready-to-assemble.

FEATURES

- Industrial-inspired design defined by its angular lines & versatile finishes
- Black, powder-coated steel cross base
- Oak veneer top coated with a hard PU finish
- Solid Acacia wood gallery rails to keep your personal items in place
- Available in natural and walnut finishes
- Meets BIFMA standards









A 24" x 48" Rectangular Coffee Table OSOT2448Z†

48%6"W x 24%6"D x 16%4"H List: \$1,114.00 (Quartz Top) List: \$685.00 (Laminate Top)

B 36"W Square Coffee Table OSOT36SZ†

36"W x 36"D x 1634"H List: \$1,030.00 (Quartz Top) List: \$610.00 (Laminate Top)

C 22" x 16" Side Table OSOT2216Z†

221/16"W x 16"D x 231/16"H List: \$591.00 (Quartz Top) List: \$345.00 (Laminate Top)

Lenox Quartz Top Finishes



QW Quartz White **QB** Quartz Black







Shown w/White Quartz Top

Shown w/Black Quartz Top

FEATURES

- Sturdy, steel base with a black powder-coated finish
- Available in sleek and modern white or black quartz tabletops with gray veining
- Engineered to work with OS Laminate tops (OST2448, OST36S & OS66T)
- Available in nine premium laminate finishes

(†Select SKUs)

- Some assembly required
- Meets BIFMA standards



Lenox Laminate Top Finishes





NEW! (†Select SKUs)



36"W Round Table w/Black Metal Base OSOT36R†

351/16"W x 351/16"D x 163/4"H List: \$1,080.00 (Quartz Top) List: \$720.00 (Laminate Top)





FEATURES

- Sturdy, steel cross-leg base with a black powder-coated finish
- Available in sleek and modern white or black quartz tabletops with gray veining
- Engineered to work with OS Laminate OST36S 36" round laminate tops; available in nine premium laminate finish options
- Some assembly required
- Meets BIFMA standards

Kora Quartz Top Finishes





QW Quartz White

QB Quartz Black





Kora Laminate Top Finishes





(†Select SKUs)

NEW! (†Select SKUs)











Laminate Table - Top OS9997†

29"W x 29"D x 121/2"H List: \$501.00

A Metal Pedestal - Table Base OS9998

29"W x 29"D x 181/4"H List: \$290.00

B Caster Pedestal - Table Base **OSPEDCASTERS** List: \$67.00

C Angled Wood Mini Legs - Table Base **OSTAWRLEG** (Set of 4) List: \$120.00

Available In NO Natural Oak, MW Modern Walnut & CG Coastal Gray

Note: Must choose one of the three base options: Metal, Caster or Angled Base.

















AR Arcadia White **NEW!** (†Select SKUs) AE American Elm (†Select SKUs)

CG Coastal Gray

ES Espresso

MW Modern Walnut

MH Mahogany

CH Cherry

WH White

MA Maple

Note: Casters & Mini Wood Legs can be shipped by a small package carrier.

Some items in this collection come ready-to-assemble.

C-TABLE



Laminate Side C-Table w/Silver Base OSTC66T† 221/4"W x 153/4"D x 251/2"H List: \$375.00





















AR Arcadia White **NEW!** (†Select SKUs)

AE American Elm (†Select SKUs)

ES Espresso

MW Modern Walnut

MH Mahogany

CH Cherry

MA Maple

Note: NEW! Arcadia White & American Elm only available for select SKUs. Select SKUs are notated by a † mark at the end of their SKU.





LAMINATE & GLASS TABLE TOPS

Round & Square Tops

OST30R 30" Round Top 30" Dia x 1"H \$282.00 OST36R† 36" Round Top 36" Dia x 1"H \$315.00 OSGT24RCLEAR 24" Round Glass 24" Dia x 1/2"H \$543.00 OSGT36RCLEAR 36" Round Glass 36" Dia x 1/2"H \$708.00 OST30S 30" Square Top 30"W x 30"D x 1"H \$282.00 OST36S† 36" Square Top 36"W x 36"D x 1"H \$315.00

Note: Round glass tops come with metal center adapter.

Note: Round glass tops compatible with OSTRB2319, OSTSQ2319, OSTHDXB2319 & OSTHDXB3019 bases only.

Laminate Finishes are NEW! AR Arcadia White, CH Cherry, MH Mahogany, ES Espresso, MA Maple, MW Modern Walnut, CG Coastal Gray, WH White & AE American Elm

ROUND & SQUARE BASES

OSTRB2319 Occasional Height Round Base (Fits up to 36" Tops) \$684.00 **OSTSQ2319** Occasional Height Square Base (Fits up to 36" Tops) \$742.00

Round Bases Available In BA Brushed Aluminum & BK Matte Black Square Bases Available in BA Brushed Aluminum Only

4 PRONG BASES

OSTHDXB2319 Occasional Height Base (Fits up to 36" Tops) \$739.00 **OSTHDXB3019** Occasional Height Base (Fits up to 48" Tops) \$925.00

Note: Café Height Base Can Be Used With Rectangular Tops, But Require Two Bases.

Available In BA Brushed Aluminum

Note: NEW! Arcadia White & American Elm only available for select SKUs. Select SKUs are notated by a † mark at the end of their SKU.



A 18"H Hairpin Leg Base (Set of 4) (For Laminate Tops Only)

HP18LEG

List: \$352.00 ctn.

Note: Hairpin Leg Bases Priced (4) Per Carton. Hardware Included.

Available In SI Silver & BK Matte Black

HP18LEG is not fully compatible with 36" table tops. Additional wood screws would be needed and purchased separately.





A Coffee Table EVS550

47¼"W x 23%"D x 17"H List: \$1,148.00

B End Table **EVS500**

20½"W x 20½"D x 26"H List: \$826.00







GG Gauntlet Gray w/Graphite Metal This product is part of a complete collection. See Pages 6-9

PARALLEL

A Coffee Table OS219

471/4"W x 233/4"D x 16"H List: \$628.00

B End Table OS220†

23¾"W x 23¾"D x 20"H List: \$443.00



(†Select SKUs)










MH Mahogany

CH Cherry



Note: **NEW!** Arcadia White & American Elm **only** available for select SKUs. Select SKUs are notated by a † mark at the end of their SKU.

NEW! (†Select SKUs)

BLOW MOLDED FOLDING TABLES



A Plastic Blow Molded Folding Tables (Rectangular)

60"W x 30"D x 29"H OSFBM3060 \$314.00 30 lbs. OSFBM3072 72"W x 30"D x 29"H 36 lbs. \$362.00 OSFBM3096 96"W x 30"D x 29"H 49 lbs. \$529.00

B Plastic Blow Molded Folding Tables (Round)

OSFBM60R 60"Dia x 29"H 49 lbs. \$609.00 OSFBM71R 71"Dia x 29"H 75 lbs. \$906.00

FEATURES

- Commercial-grade, stain-resistant, durable plastic table surface that will not chip, crack or warp over time with prolonged use
- Powder-coated, tubular steel wishbone frame with non-marring floor glides
- Perfect for outdoor or indoor use with its light-weight design





MATCHING CHAIR

See Page 161

Don't forget to purchase some folding chairs with your tables!



TABLE CARTS



Rectangular Table Cart OSFTD3502

76"W x 31"D x 451/4"H Weight: 74 lbs. List: \$928.00 Available in GR Gray Only



Round Table Cart OSRA106A

52"W x 32¾"D x 40½"H Weight: 84 lbs. List: \$943.00

Available in **GR** Gray Only

COLORFUL BLOW MOLDED FOLDING TABLES

A R-Series Blow Molded Folding Tables (Fixed Height)

QSR2448 48"W x 24"D x 29"H \$698.00 QSR3060 60"W x 30"D x 29"H \$869.00 QSR3072 72"W x 30"D x 29"H \$925.00

B RA-Series Blow Molded Folding Tables (Adjustable Height)

OSRA2448 48"W x 24"D x 22-32"H \$904.00 OSRA3060 60"W x 30"D x 22-32"H \$1,084.00 **QSRA3072** 72"W x 30"D x 22-32"H \$1,138.00

FEATURES

- Integrated full-length steel frame
- J-Channel apron provides superior inner support for a solid top
- Maximum support from integrated steel ladder frame underneath the top
- Constructed with heavy-duty materials
- Made in the U.S.A.



Note: R2448, R3060, RA2448 & RA3060 can be shipped by a small package carrier.



MELAMINE FOLDING TABLES

TABLE CARTS

Flat Stacking

List: \$1,262.00

QST3072

QST3096

Rectangular Table Cart

72"W x 30"D x 371/4"H

90"W x 30"D x 371/4"H List: \$1,323.00

Available in BR Brown Only

QSCF1860M	60"W x 18"D x 29"H	40 lbs.	\$636.00	
QSCF1872M	72"W x 18"D x 29"H	44 lbs.	\$663.00	
QSCF1896M	96"W x 18"D x 29"H	49 lbs.	\$752.00	
QSCF2448M	48"W x 24"D x 29"H	42 lbs.	\$586.00	
QSCF2460M	60"W x 24"D x 29"H	48 lbs.	\$663.00	
QSCF2472M	72"W x 24"D x 29"H	52 lbs.	\$698.00	
QSCF2496M	96"W x 24"D x 29"H	65 lbs.	\$760.00	
QSCF3060M	60"W x 30"D x 29"H	53 lbs.	\$650.00	
QSCF3072M	72"W x 30"D x 29"H	61 lbs.	\$684.00	
QSCF3096M	96"W x 30"D x 29"H	80 lbs.	\$787.00	
QSCF60MR	60"W x 60"D x 29"H	86 lbs.	\$1,234.00	

Note: CF1860M, CF1872M, CF2448M, CF2460M & T6060 can be shipped by a small package carrier.

FEATURES

- Melamine top on 5/8" high density particle board core
- 1", 18 ga. steel pedestal legs on rectangular table tops
- 11/8", 14 ga. steel wishbone legs on round table bases
- Automatic lock-open mechanism
- Economical choice for light-duty home, office or retail use
- Made in the U.S.A.









Edge Stacking Round Table Cart

List: \$1,387.00

48"W x 28"D x 31"H

Available in BR Brown Only

QST6060





(Black T-Mold)

WB Walnut **OB** Medium Oak w/Brown Frame w/Brown Frame

BM Black Granite w/Black Frame (Black T-Mold) (Brown T-Mold)

GA Gray Granite w/Gray Frame (Gray T-Mold)



ROBUST

NEW! STAINLESS STEEL BASES

Standard Height - 29"H or Café Height - 41"H

Table Height - Round OS2142230SS \$1,020.00 QS2142242SS Café Height - Round \$1,150.00

Note: Round bases support up to 50" table tops.

Note: Additional #8 type 3/4" wood screws are needed to be purchased separately for the assembly of bases. (8) qty. are required in total.



Table Height Round Base (Stainless Steel Base)





Café Height X Base (Black Cast Iron Base)



Table Height X Base (Black Cast Iron Base)



Café Height Round Base (Black Cast Iron Base)



Café Height X Base w/Footring (Black Cast Iron Base)

INDOOR TABLE BASES

Standard Height - 29"H or Café Height - 41"H

2113030BW Table Height - X \$469.00 2113042BW Café Height - X \$511.00 Table Height - Round 2142230BW \$555.00 2142242BW Café Height - Round \$597.00

Note: Both X and Round bases support up to 50" table tops.

OUTDOOR TABLE BASES

Standard Height - 29"H or Café Height - 41"H

QSOD2113030BW Table Height - X \$781.00 OSOD2113042BW Café Height - X \$839.00 Table Height - Round OSOD2142230BW \$993.00 QSOD2142242BW Café Height - Round \$1,050.00

Note: Both X and Round bases support up to 50" table tops.

CAFÉ HEIGHT X BASE

Indoor/Outdoor Café Height X Table Base w/Footring OSOD2162042BW 24"W x 24"D x 42"H List: \$1,012.00

Note: Additional #8 type ¾" wood screws are needed to be purchased separately for the assembly of bases. (8) qty. are required in total.

INDOOR/OUTDOOR TABLE TOPS

Square - 30" & 36" Wide, Rectangular - 48" Wide; Circle 30" & 36" Diameter

QSOD30SQ	30"W x 30"D x 2"H (Square)	\$648.00
QSOD36SQ	36"W x 36"D x 2"H (Square)	\$731.00
QSOD3048	48"W x 30"D x 2"H (Rectangular)	\$827.00
QSOD30R	30"D x 2"H (Round)	\$593.00
QSOD36R	36"D x 2"H (Round)	\$690.00

INDOOR/OUTDOOR CHAIRS

A 30" Outdoor Backless Bar Stool OSOD40530

Overall: 171/4"W x 171/4""D x 30"H Seat: 14"W x 14"D x 30"H List: \$839.00

C 18" Outdoor Chair QSOD40018

> Overall: 16"W x 18"D x 32"H Seat: 161/4"W x 161/4"D x 18"H

List: \$856.00

B 30" Outdoor Bar Stool OSOD40030

Overall: 16"W x 18"D x 44"H Seat: 161/4"W x 161/4"D x 30"H List: \$991.00

Note: All items on this page can be shipped by a small package carrier







CR Charcoal



WM White Marble







NA Natural

BK Black Cast Iron (Frame & Chairs Only)

QS = QUICKSHIPMost Items in this collection come fully assembled





A Sofa w/Mocha Wood Legs OSRL3010P

Overall: 81%"W x 33%"D x 34"H Seat: 70%"W x 22%"D x $19\frac{3}{4}$ "H List: \$2,500.00

B Loveseat w/Mocha Wood Legs OSRL3009P

Overall: 66% "W x 33% "D x 34" H Seat: 55% "W x 22% "D x 19% "H List: \$1,950.00

C Club Chair w/Mocha Wood Legs OSRL3008P

Overall: 38%"W x 33%"D x 34"H Seat: 27%"W x 22%"D x 19¾"H List: \$1,350.00



SM Smoke PU Leather



BK Black PU Leather

FEATURES

- Clean, transitional styling and classic comfort
- Solid hardwood frame with rubberwood legs in a mocha finish
- Premium foam cushions with sinuous spring and nylon webbing support for excellent support
- Durable, PU leather upholstery with eye-catching contrast stitching
- Sewn-in back cushions and knife-edge arm design for a sleek and attractive look





CHAIR FEATURES

Eye-catching contrast stitching along the arm and cushion edges









A Sofa w/Espresso Wood Legs OSRL3012F

Overall: 78¾"W x 3115/16"D x 337/8"H Seat: 6313/16"W x 227/8"D x 181/2"H

List: \$2,300.00

B Club Chair w/Espresso Wood Legs OSRL3011F

Overall: 39%"W x 3115/16"D x 337%"H Seat: 241/16"W x 221/8"D x 181/2"H

List: \$1,380.00







PH Phantom Fabric



FEATURES

- Modern, high-arm design with a sleek, contemporary look
- Solid hardwood frame and tapered rubberwood legs in an elegant espresso finish
- Premium foam seat cushions with sinuous spring and nylon webbing support for
- Cushion-less back is crafted from durable, comfort foam



CHAIR DESIGN

Upholstered in a durable woven, textured poly-





A Retro Sofa w/Silver Metal Legs OSRL3019F

Overall: 66"W x 303/4"D x 321/4"H Seat: 56¾"W x 20½"D x 27¼"H List: \$2,685.00

B Retro Club Chair w/Silver Metal Legs OSRL3018F

Overall: 303/4"W x 303/4"D x 321/4"H Seat: $21\frac{1}{4}$ "W x $20\frac{1}{2}$ "D x $27\frac{1}{4}$ "H

C

List: \$1,433.00

C NEW! Retro Seat Bench OSRL3020F

Overall: 65¾"W x 22%"D x 18¾"H List: \$1,100.00





FEATURES

- Retro-style sofa and club chair makes an exceptional choice for your waiting room and reception areas.
- Soft, fabric upholstery available in three color options
- Tufted cushion design with stylish metal legs













TP Taupe Fabric

BK Black Fabric





A Seating Base & Back OSRL3013F (Fabric) OSRL3013P (PU Leather)

Overall: 301/4"W x 297/8"D x 3011/16"H Seat: 29¾"W x 221/16"D x 181/4"H List: \$900.00

C Short Left Arm OSRL3015LF (Fabric) OSRL3015LP (PU Leather)

Overall: 11"W x 301/4"D x 3"H List: \$170.00

E Ottoman OSRL3016F (Fabric) OSRL3016P (PU Leather)

Overall: 305/16"W x 305/16"D x 181/4"H List: \$750.00

B Tall Arms (Set of 2) OSRL3014F (Fabric) OSRL3014P (PU Leather)

Overall: 183/16"W x 22"D x 55/8"H List: \$320.00 ctn.

Note: Priced & sold as a set of (2).

D Short Right Arm OSRL3015RF (Fabric) OSRL3015RP (PU Leather)

Overall: 11"W x 301/4"D x 3"H List: \$170.00

F Connector Table OSRL3017

> Overall: 1934"W x 293/16"D x 101/4"H List: \$500.00



Versatile Modular Pieces **Create Endless Configurations**

Chair Using Set of Tall Arms

Pictured w/Black PU Leather




Chair Using Short Arms

Pictured w/Iron Fabric









Pictured w/Walnut Finish





FEATURES

- Modern and modular, this lounge system allows for endless configurations with minimal components - from simple club chairs to multi-seat sofas, benches and more
- Choose from durable, woven fabric or PU leather upholstery
- Solid hardwood frame with sleek and modern metal legs that adds style and durability
- · Premium foam cushions with sinuous springs and nylon webbing provide excellent support
- · Connector table is designed to attach between two base seats and comes fully assembled
- Table includes a power unit with (1) USB, (1) USB-C and (1) 110v power outlets

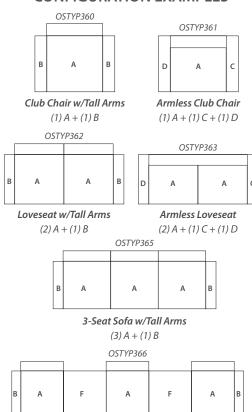


Securely Gang All Pieces Together with Pre-Installed Ratcheting Clips

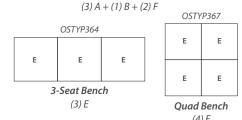
Saxon Pairs Well With Declan Occasional Tables - See Page 126



CONFIGURATION EXAMPLES



3-Chairs w/Tall Arms & Floating Tables



*See website for more configuration suggestions.





A Sofa w/Light Wood Legs 50621F

Overall: 79%6"W x 303/8"D x 3211/16"H Seat: 70%"W x 1815/16"D x 1715/16"H List: \$3,059.00

B Loveseat w/Light Wood Legs 50611F

Overall: 5811/16"W x 303/8"D x 3211/16"H Seat: 471/4"W x 1815/16"D x 1715/16"H List: \$2,391.00

C Club Chair w/Light Wood Legs 50601F

Overall: 35%"W x 30%"D x 3211/16"H Seat: 235/8"W x 1815/16"D x 1715/16"H List: \$1,590.00

Note: 50601F can be shipped by a small package carrier.








GR Gray Linen Fabric



LT Latte Fabric











GR Gray Linen Fabric



LT Latte Fabric





A Armless Chair w/Silver Metal Legs

Overall: 26%"W x 26%"D x 301/2"H List: \$1,005.00

D Ottoman w/Silver Metal Legs 10515V

Overall: 26%"W x 241/2"D x 171/2"H List: \$681.00



BK Black PU Leather

Note: All chairs include ganging brackets.

Note: All items on this page can be shipped by a small package carrier.

B Corner Chair w/Silver Metal Legs 10519V

Overall: 26% "W x 26% "D x 301/2 "H List: \$1,101.00

C Guest Chair w/Silver Metal Legs 10520V

Overall: 29%"W x 27½"D x 30½"H List: \$1,218.00







A Sofa w/Black Wood Legs OSRL3023L

Overall: 75"W x 321/2"D x 31"H Seat: 62"W x 201/2"D x 191/2"H List: \$3,423.00

B Loveseat w/Black Wood Legs OSRL3022L

Overall: 55"W x 32½"D x 31"H Seat: 42"W x 201/2"D x 191/2"H List: \$2,719.00

FEATURES

- Cushioned top grain leather upholstery
- Heavy-duty pocket spring coil construction
- Webbed seat & back
- Black wood finished legs



C Club Chair w/Black Wood Legs OSRL3021L

Overall: 34"W x 32½"D x 31"H Seat: 201/2"W x 201/2"D x 191/2"H List: \$1,872.00



LT Latte Top Grain Leather

BK Black Top Grain Leather

ADDITIONAL PRODUCTS

Laminate Side C-Table w/Silver Base OSTC66T†

221/4"W x 153/4"D x 251/2"H List: \$375.00



For more details on this product, See Page 129

Note: **NEW!** Arcadia White & American Elm **only** available for select SKUs. Select SKUs are notated by a † mark at the end of their SKU.





A Sofa w/Chrome Frame OSRL3026P

Overall: 76"W x 32"D x 27"H Seat: 63"W x 22"D x 173/4"H List: \$4,225.00

B Loveseat w/Chrome Frame OSRL3025P

Overall: 55"W x 32"D x 27"H Seat: 41¾"W x 22"D x 17¾"H List: \$3,229.00

C Club Chair w/Chrome Frame OSRL3024P

Overall: 341/2"W x 32"D x 27"H Seat: 21"W x 22"D x 173/4"H List: \$2,256.00



PU Leather

GT Light Gray PU Leather

FRAMED

A Club Chair w/Matte Black Metal Frame OSRL3901F

Overall: 341/4"W x 32"D x 27"H Seat: 20%"W x 221/2"D x 173/4"H List: \$1,887.00



GT Light Gray Fabric







A Sofa w/Silver Metal Legs 9703V

Overall: 73"W x 32"D x 31"H Seat: 641/2"W x 201/2"D x 181/2"H List: \$2,615.00

B Loveseat w/Silver Metal Legs 9702V

Overall: 50"W x 32"D x 31"H Seat: 43"W x 201/2"D x 181/2"H List: \$2,028.00

C Club Chair w/Silver Metal Legs 9701V

Overall: 311/4"W x 32"D x 31"H Seat: 23"W x 20½"D x 18½"H List: \$1,371.00





BK Black PU Leather



GR Gray PU Leather







A Single Seat w/Full Arm OSGS4020F (Fabric) OSGS4020P (PU Leather)

Overall: 225/16"W x 201/4"D x 323/8"H Individual Seat: 221/2"W x 241/2"D x 181/2"H List: \$574.00

D 4-Seater w/Full Arm OSGS4023F (Fabric) OSGS4023P (PU Leather)

Overall: 85%"W x 2014"D x 32%"H Individual Seat: 22½"W x 24½"D x 18½"H List: \$1,746.00

G 3-Seater w/Half Arm OSGS4026F (Fabric) OSGS4026P (PU Leather)

Overall: 643/8"W x 201/4"D x 247/16"H Individual Seat: 22½"W x 24½"D x 18½"H List: \$1,542.00

B 2-Seater w/Full Arm OSGS4021F (Fabric) OSGS4021P (PU Leather)

Overall: 435/16"W x 201/4"D x 323/8"H Individual Seat: 221/2"W x 241/2"D x 181/2"H List: \$1,148.00

E Single Seat w/Half Arm OSGS4024F (Fabric) OSGS4024P (PU Leather)

Overall: 225/16"W x 201/4"D x 247/16"H Individual Seat: 22½"W x 24½"D x 18½"H List: \$669.00

H 4-Seater w/Half Arm OSGS4027F (Fabric) OSGS4027P (PU Leather)

Overall: 85%"W x 201/4"D x 247/16"H Individual Seat: 22½"W x 24½"D x 18½"H List: \$2,026.00

C 3-Seater w/Full Arm OSGS4022F (Fabric)

OSGS4022P (PU Leather)

Overall: 64%"W x 2014"D x 32%"H Individual Seat: 221/2"W x 241/2"D x 181/2"H List: \$1,447.00

F 2-Seater w/Half Arm OSGS4025F (Fabric) OSGS4025P (PU Leather)

Overall: 435/16"W x 201/4"D x 247/16"H Individual Seat: 22½"W x 24½"D x 18½"H List: \$1,058.00

Upholsteries





CG Coastal Gray

ES Espresso



MW Modern Walnut

MH Mahogany

FEATURES

- Tandem reception seating offers flexible, configurable options for your space
- Frames are made with solid rubberwood legs with smooth, rounded edges
- Durable wood frame seat and back are made with supportive nylon webbing and covered in comfort foam
- Easy to assemble as a single chair or connect in tandem for versatile seating arrangements

Maximum weight capacity of 325 lbs. per seat





Choose between full arm or half arm options for your personalized reception space





A Single Seat w/Full Arm OSGS4012F (Fabric) OSGS4012P (PU Leather)

Overall: 24"W x 257/16"D x 345/16"H Individual Seat: 24"W x 24¾"D x 18"H List: \$750.00

D 4-Seater w/Full Arm OSGS4015F (Fabric) OSGS4015P (PU Leather)

Overall: 915/16"W x 257/16"D x 345/16"H Individual Seat: 24"W x 24¾"D x 18"H List: \$2,685.00

G 3-Seater w/Half Arm OSGS4018F (Fabric) OSGS4018P (PU Leather)

Overall: 68%"W x 251/16"D x 231/16"H Individual Seat: 24"W x 24¾"D x 18"H List: \$1,980.00

B 2-Seater w/Full Arm OSGS4013F (Fabric) OSGS4013P (PU Leather)

Overall: 461/16"W x 251/16"D x 345/16"H Individual Seat: 24"W x 24¾"D x 18"H List: \$1,500.00

E Single Seat w/Half Arm OSGS4016F (Fabric) OSGS4016P (PU Leather)

Overall: 24"W x 257/16"D x 235/16"H Individual Seat: 24"W x 24¾"D x 18"H List: \$795.00

H 4-Seater w/Half Arm OSGS4019F (Fabric) OSGS4019P (PU Leather)

Overall: 915/16"W x 257/16"D x 235/16"H Individual Seat: 24"W x 24¾"D x 18"H List: \$2,595.00

C 3-Seater w/Full Arm OSGS4014F (Fabric) OSGS4014P (PU Leather)

Overall: 68%"W x 251/16"D x 345/16"H Individual Seat: 24"W x 24¾"D x 18"H List: \$1,935.00

F 2-Seater w/Half Arm OSGS4017F (Fabric) OSGS4017P (PU Leather)

Overall: 461/16"W x 251/16"D x 235/16"H Individual Seat: 24"W x 24¾"D x 18"H List: \$1,365.00

I End Table OSGS4007

> Overall: 24%"W x 201/2"D x 1613/16"H List: \$520.00

FEATURES

- Modular tandem seating allows for a multitude of configurations for your office and reception spaces
- Frames are made with solid rubberwood with gently tapered, radius edges
- Durable wood frame seat and back are made with supportive nylon webbing and covered in comfort foam
- Wall-saver leg design prevents damage to walls
- Easy to assemble as a single chair or connect in tandem for versatile seating arrangements
- Maximum weight capacity of 325 lbs. per seat









SM Smoke PU Leather BK Black PU Leather



BK Black Fabric

Arm & End Table Finishes



NA Natural



Wood Arm Upholstered Lounge Chair OSRL3001F Weight Capacity: 300 LBS Overall: 291/4"W x 321/4"D x 35"H Seat: 201/2"W x 201/2"D x 181/2"H List: \$1,980.00



PB Pebble Fabric



CR Charcoal Fabric







Bottom and back cushions are attached for a seamless design



Beautifully crafted, solid hardwood frame, legs and arms creates a contemporary and timeless style



Sinuous spring and web suspension with premium, high-density foam and fiber cushions

Textured weave fabric available in two fashionable colors











Wingback Upholstered Lounge Chair OSRL3002P Weight Capacity: 300 LBS

Overall: 28¼"W x 33½"D x 39"H Seat: 28¼"W x 22"D x 17¾"H List: \$1,196.00



TF Toffee PU Leather



CR Charcoal PU Leather





CHAIR FEATURES

Sleek and detailed back tufting with precision stitching



Durable and expertly crafted legs made from solid hardwood construction for long-lasting use



Sinuous spring and web suspension with premium, high-density foam and fiber cushions

Upholstered in a soft PU leather for a luxurious seating experience









High Back Upholstered Lounge Chair OSRL3004F Weight Capacity: 325 LBS

Overall: 3115/16"W x 325/16"D x 377/16"H Seat: 215/16"W x 207/8"D x 18"H List: \$1,000.00



CR Charcoal Fabric







CHAIR FEATURES

Wood & steel frame construction with black angled steel legs



Modern & stylish high back lounge chair with vertical channel stitching details on the front cushion



Foam-padded seat & back covered in CAT 3 fabric upholstery

Pocket-coil seat suspension with premium foam cushion

Some Assembly Required

NEW! LINCOLN

High Back Upholstered Swivel Lounge Chair OSRL3007F Weight Capacity: 325 LBS

Overall: 311/4"W x 331/2"D x 393/4"H Seat: 231/4"W x 211/4"D x 181/2"H List: \$2,000.00



GC Light Gray Fabric







CHAIR FEATURES

Sturdy, pewter cast steel 360° degree swivel base with floor glides



Durable, high performance fabric upholstery and premium highdensity foam seat provides superior & luxurious comfort



Solid, hardwood seat frame construction

Uniquely shaped designer arms offers a contemporary feel

Ships Fully Assembled













Upholstered Lounge Chair w/Black Sled Base OSRL3005F Weight Capacity: 275 LBS

Overall: 2211/16"W x 2713/16"D x 3411/16"H Seat: 2211/16"W x 191/4"D x 181/2"H List: \$640.00



GT Light Gray Linen Fabric







CHAIR FEATURES

5-ply hardwood frame construction with a durable, solid steel sled base



Modern and stylish high back, armless lounge chair with a wide, channel stitched back cushion



Durable, high-density foampadded seat and back cushion

Premium linen fabric upholstery with a soft and comfortable feel

Some Assembly Required

Note: Sutton chair can be shipped by a small package carrier.



NEW! PEYTON

Upholstered Lounge Chair w/Black Sled Base OSRL3006P

Weight Capacity: 300 LBS

Overall: 321/4"W x 311/2"D x 33"H Seat: 201/2"W x 191/4-251/4"D x 173/4"H List: \$1,240.00



ON Onyx PU Leather







CHAIR FEATURES

Sturdy, solid steel black sled base with floor glides included



Solid hardwood seat frame for longlasting durability



Premium high-density foam seat and wrap-around padded arms upholstered in soft PU leather

Elegant cross-stitching detail on seams for a stylish finish

Ships Fully Assembled







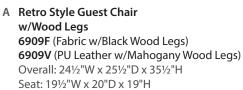




BOWERY

From boardrooms and office rooms to dining rooms and healthcare, the Bowery is designed for comfort and durability. Crafted using solid exposed wood and full suspension, our guest seating can provide comfort and style.





List: \$669.00



B Barrel Back Guest Chair w/Black Wood Legs **5209F** (Fabric) 5209V (PU Leather) Overall: 251/2"W x 29"D x 28"H

Seat: 251/2"W x 21"D x 19"H

List: \$884.00







Beautifully Rounded & Fully Upholstered Backside



Note: Bowery chairs on this page can be shipped by a small package carrier.



ROUND



Swivel Club Chair 3385V

Overall: 31"W x 281/2"D x 293/4"H Seat: 211/4"W x 211/4"D x 183/4"H List: \$1,380.00



BK Black PU Leather





CHAIR FEATURES

Sturdy, durable black metal base with a complete 360 degree swivel complements the contemporary, timeless look

ADLEY



Guest Chair w/Light Wood Legs 05AD2JMGV

Overall: 261/4"W x 265/8"D x 311/4"H Seat: 201/2"W x 193/4"D x 181/2"H List: \$721.00



CE Cream Vinyl





Exposed Back Cushion To Help Prevent Heat & Moisture Build Up With Padded Armrests



CHAIR FEATURES

Textured feel that looks like linen despite being vinyl upholstery



Boxed arm design with attractive light wood legs creates a contemporary feel perfect for your office or home

Note: Adley on this page can be shipped by a small package carrier.





BOLSTER



Mid Back Swivel Chair w/5 Star Chrome Base 12887F

Overall: 293/16"W x 283/4"D x 337/8-377/16"H Seat: 1734"W x 1815/16"D x 181/8-2111/16"H

List: \$960.00

Functions: Adjustable Seat Height, 360 Degree Swivel, Tilt Tension, Tilt-Lock



Mid Back Guest Chair w/Light Wood Leg Base 12881F

Overall: 293/16"W x 2613/16"D x 351/16"H Seat: 181/2"W x 1815/16"D x 195/16"H List: \$907.00

Note: Bolster can be shipped by a small package carrier.



Mid Back Guest Chair w/Black Metal Sled Base 12885F

Overall: 293/16"W x 265/8"D x 351/16"H Seat: 173/4"W x 1815/16"D x 195/16"H List: \$810.00



GR Gray Linen Fabric

KINSLEY



Modern Guest Chair w/Black Metal Legs 05KI25MGF

Overall: 231/4"W x 243/8"D x 315/8"H Seat: 201/2"W x 181/8"D x 181/8"H List: \$715.00



GR Gray Linen Fabric

Note: Kinsley can be shipped by a small package carrier.



CHAIR FEATURES

Steel frame base construction for stability with an extra thick seat cushion for comfort



SPENCER



Guest Chair w/Mahogany Frame 1240V

Overall: 26"W x 28"D x 36"H Seat: 21"W x 201/2"D x 19"H List: \$669.00



BK Black Leather-Soft Vinyl

This product is part of a complete collection. See Page 209

Note: Spencer chair on this page can be shipped by a small package carrier.



TATE



Guest Chair w/Arms & Black Frame 18925V

Overall: 25%"W x 23%"D x 351/2"H Seat: 20"W x 20%"D x 18%"H

List: \$588.00



BK Black PU Leather

Note: Tate can be shipped by a small package carrier.

NEW! BRADY



Executive Guest Chair w/Sled Base OSGS4028P

Overall: 25%6"W x 231/4"D x 3511/16"H Seat: 2015/16"W x 183/4"D x 181/2"H

List: \$460.00



BK Black PU Leather

Note: Brady can be shipped by a small package carrier.





INTERCHANGEABLE



Gray or Black Mesh Back, Armless Guest Chair w/Sled Base 6569MGF (Gray Mesh Back) 6569MBF (Black Mesh Back) Overall: 251/16"W x 191/2"D x 395/8"H Seat: 195/16"W x 197/16"D x 183/4"H



BK Black Fabric Seat

Note: This collection can be shipped by a small package carrier.



Sled base with black floor glides to prevent scratching or marring of floor surfaces

This product is part of a complete collection. See Pages 190-191



CHAIR FEATURES

Optional "Z" padded armrests are included with both colors - create a guest chair with or without arms



Guest chair provides back lumbar support to give your guest the comfort they deserve while sitting



List: \$610.00



Fabric Guest Chair w/Black Metal Base (Set of 2) OSGS4001F

Overall: 221/16"W x 193/4"D x 303/4"H Seat: 19¾"W x 17¾"D x 301/16"H List: \$1,560.00 ctn.

Note: Priced & sold as a set of (2).





UNIQUE FEATURES

Unique, cross-stitching detail adds high-end appeal for your gathering or collaboration areas

Guest chairs include black floor glides to prevent scratching or marring of floor surfaces















Hourglass Bentwood Standard Height Café Chair (Set of 2) OSSN6004

Weight Capacity: 300 LBS

Overall: 21¹³/₁₆"W x 22⁷/₁₆"D x 35³/₁₆"H Seat: 16¹⁵/₁₆"W x 18¹/₈"D x 19"H

List: \$900.00 ctn.

Note: Priced & sold as a set of (2).



FEATURES

- Constructed of bentwood & chrome-plated steel legs
- Quality wood veneer finish with a PU coating for added durability and protection



Hourglass-shaped design with a modern hand cutout on back of chair





Shay & Rowan Wood Finishes

NA Natural RG Carbon Gray

Shay & Rowan have some assembly required.

NEW! ROWAN

Square Bentwood Standard Height Café Chair (Set of 2) OSSN6005

Weight Capacity: 300 LBS

Overall: 21^{13} /6"W x 22^{7} /6"D x 35^{3} /6"H Seat: 17^{3} /6"W x 18^{18} /"D x 19^{18} H List: \$900.00 ctn.

Note: Priced & sold as a set of (2).





FEATURES

- Constructed of bentwood & chrome-plated steel legs
- Quality wood veneer finish with a PU coating for added durability and protection

CHAIR DESIGN

Square-shaped design with a modern hand cutout on back of chair





WH White



A Sled Base Fabric Guest Chair w/Black Frame OSGS4906F

Overall: 24"W x 25"D x 341/2"H Seat: 20"W x 19"D x 18"H List: \$368.00



B Sled Base PU Leather Guest Chair w/Black Frame OSGS4906P

Overall: 24"W x 25"D x 341/2"H Seat: 20"W x 19"D x 18"H List: \$399.00



C Armless, Sled Base Fabric Guest Chair w/Black Frame OSGS4905F

Overall: 24"W x 25"D x 341/2"H Seat: 20"W x 19"D x 18"H List: \$339.00



BK Black Fabric (OSGS4906F & OSGS4905F Only)



NV Navy Fabric (OSGS4906F Only)



BK Black Antimicrobial PU leather (OSGS4906P Only)

Note: Value chairs on this page can be shipped by a small package carrier.



UNIQUE FEATURES

Comfortable, wide and spacious seating perfect for any quest

MERIT



A Sled Base Guest Chair w/Arms & Black Frame 315V

Overall: 23"W x 241/2"D x 34"H Seat: 20"W x 20"D x 181/2"H

List: \$359.00



B Armless, Sled Base Guest Chair w/Black Frame 314V

Overall: 23"W x 241/2"D x 34"H Seat: 20"W x 20"D x 181/2"H

List: \$343.00





BK Black Leather-Soft Vinyl

Note: Merit chairs on this page can be shipped by a small package carrier.



BLOW MOLD FOLDING CHAIR



Plastic Folding Chair w/Gray Frame (Set of 4) OSGS4904GR List: \$596.00 ctn.

Note: Priced & sold as a set of (4).



GR Gray Plastic

Note: OSGS4904GR can be shipped by a small package carrier.

Note: Chairs cannot be sold in singles.



MATCHING BLOW

MOLD FOLDING TABLE

Round Table - See Page 132

Non-Marring Floor Glides



Black Folding Chair Cart OSGS4907BK

(Holds up to (30) OSGS4904GR) 67"W x 31"D x 70"H List: \$1,138.00



CHAIR FEATURES

Hand indentation for easy portability on the back of the chair



Strong, durable frame can hold up to 275 lbs. of weight and folds for easy storage

STEEL FOLDING CHAIRS



A All Steel Folding Chair (Set of 4) OSGS4902

List: \$365.00 ctn. Note: Priced & sold as a set of (4). Note: Chairs cannot be sold in singles.



B Steel Folding Chair w/Padded Seat & Back (Set of 4) OSGS4903V

List: \$467.00 ctn. Note: Priced & sold as a set of (4). Note: Chairs cannot be sold in singles.

FEATURES

- Sturdy, steel tubular frame with double-braced construction
- Textured, powder-coated finish resists fingerprints & smudges
- Non-marring, rubber cap floor glides
- Lightweight, easy to fold, carry & store
- Perfect for offices, schools, halls & retail

CHAIR CART

Black Folding Chair Cart OSGS4907BK

(Holds up to (72) OSGS4902 & OSGS4903) 67"W x 31"D x 70"H List: \$1,138.00





GR Gray Steel

BK Black Vinvl (OSGS4903V Only)

Note: Steel folding chairs can be shipped by a small package carrier.





A Square Back Stacker w/Black Stipple Steel Frame 10RE1SWMSV Weight Capacity: 300 LBS Overall: 17"W x 21"D x 37"H Seat: 16"W x 16"D x 18"H



B High Back Stacker Banquet Chair w/Black Stipple Steel Frame 10BA1WMSF Weight Capacity: 300 LBS Overall: 17"W x 21"D x 37"H Seat: 16"W x 16"D x 18"H



C Black Chair Dolly 10STKDOLLY (Holds up (12) Chairs Only) Overall: 20"W x 321/2"D x 48"H List: \$493.00

Note: 10STKDOLLY can be shipped by a small package carrier.



List: \$221.00

- High density, 2" thick seat cushion
- Nylon rocker glides and stack bumpers
- 16-Gauge steel tubing frame
- Baked powder epoxy finish



BK Black Vinyl (10RE1SWMSV) (Chair A Only)

BK Black Fabric (10BA1WMSF) (Chair B Only)



Black Stipple Frame

Items in this collection come fully assembled.







A Armless Guest Chair w/Black Seat & Titanium Frame OSSN6908F

Overall: 20½"W x 23¼"D x 33½"H Seat: 18"W x 19¼"D x 18½"H List: \$347.00



B Guest Chair w/Arms, Black Seat & Titanium Frame OSSN6909F

Overall: 23¾"W x 23¼"D x 33½"H Seat: 18"W x 19¼"D x 18½"H List: \$374.00





BK Black Fabric

Note: OSSN6915CA can be shipped by a small package carrier.





A All Charcoal Stackable Student Desk w/Chrome Frame OSSN6902

26¹³/₁₆"W x 22½6"D x 28½"H List: \$417.00

B All Charcoal Armless Stackable Student Chair w/Chrome Frame OSSN6901

Overall: 20% "W x 201/2" D x 31% "H Seat: 1711/16"W x 163/8"D x 177/8"H List: \$278.00







Back & Seat

Most Items in this collection come fully assembled.





UNIQUE FEATURES

Student desks come with a pencil holder, modesty panel and slide-out hook on both sides for your personal bags

Note: Chairs & desks include ganging brackets.

ADDITIONAL PRODUCTS



C Silver Desk Dolly OSSN6904DY

(For OSSN6902 Desks) 321%6"W x 27%6"D x 22%6"H List: \$417.00

D Silver Chair Dolly OSSN6903DY

(For OSSN6901 Chairs) 17"W x 30"D x 241/4"H List: \$290.00






A Armless Stacking Guest Chair w/Chrome Sled Base OSSN6020

Overall: 21"W x 21¾"D x 32¼"H Seat: 18"W x 16"D x 16¾"H List: \$233.00

B Armless Stacking Guest Chair w/Chrome Frame OSSN6019

Overall: 21"W x 21¾"D x 32¾"H Seat: 18"W x 16"D x 17"H List: \$233.00







NEW! GR Gray Plastic





TOWER

A Stackable Guest Chair w/Chrome Frame SC1400

Overall: 18½"W x 18"D x 32½"H Seat: 18½"W x 18"D x 18"H List: \$236.00

B Black Chair Dolly D100

(For SC1400) 22"W x 23"D x 19"H List: \$270.00



Most Items in this collection come fully assembled.

BK Black Plastic













A Stackable Guest Chair w/Arms & Chrome Frame (Black & Gray Only) OSSN6016

Overall: 241/2"W x 223/4"D x 31"H Seat: 18"W x 16¾"D x 17¾"H List: \$238.00

Note: OSSN6016 does not gang together.

B Armless Stackable Guest Chair w/Chrome Frame OSSN6015

Overall: 20¾"W x 22¾"D x 32¼"H Seat: 18"W x 16¾"D x 17¾"H List: \$188.00

C Black Chair Dolly OSSN6017DY

(For OSSN6016 & OSSN6015) 22¾"W x 25"D x 14"H List: \$178.00











BL Light Blue Plastic



(OSSN6016 Only)

BK Black Plastic

WH White Plastic

Most Items in this collection come fully assembled.

Note: OSSN6017DY on this page can be shipped by a small package carrier.



PARSON

A Micro Mesh Back Guest Chair w/Arms & Black Frame

Overall: 22½"W x 23¼"D x 33½"H Seat: 18½"W x 18½"D x 18¼"H **3128GNSF** (Fabric) List: \$435.00 **3128GNSA** (PU Leather) List: \$487.00

B Armless Micro Mesh Back Guest Chair w/Black Frame

Overall: 22½"W x 23¼"D x 33½"H Seat: 18½"W x 18½"D x 18½"H **3129GNSF** (Fabric) List: \$427.00 **3129GNSA** (PU Leather) List: \$479.00








FEATURES

- · Ergonomic design with an eye catching look
- Optimal comfort through ideal seating dimensions
- Optional casters provides mobility when you need it







BK Black Antimicrobial PU Leather Note: Farson C

Note: Parson on this page can be shipped by a small package carrier.

CROSSWAY

A Mesh Back Guest Chair w/Arms & Black Frame

Overall: 24"W x 24"D x 33"H Seat: 18"W x 18"D x 19½"H **2029F** (Fabric Seat) List: \$285.00 **2029V** (Vinyl Seat) List: \$290.00

B Mesh Back Armless Guest Chair w/Black Frame

Overall: 24"W x 24"D x 33"H Seat: 18"W x 18"D x 19½"H **2028F** (Fabric Seat) List: \$270.00 **2028V** (Vinyl Seat) List: \$275.00



Note: Crossway on this page can be shipped by a small package carrier.

This product is part of a complete collection. See Page 197







Shown w/Black Leather Soft Vinyl



CARSON



Note: Carson chair can be shipped by a small package carrier.

Mesh Back Guest Chair w/Black Frame 18929F

Overall: 25"W x 231/4"D x 331/4"H Seat: 20"W x 201/2"D x 195/8"H List: \$559.00



BK Black Mesh





UNIQUE FEATURES

Designed with an ergonomic back and wide arms for increased comfort

LEVY



Stacking Guest Chair w/Arms & Black Frame 1022V

Overall: 231/2"W x 23"D x 301/2"H Seat: 18"W x 18"D x 18"H List: \$236.00



BK Black Leather-Soft Vinyl







UNIQUE FEATURES

Designed with a unique waterfall front seat cushion that helps to prevent leg fatigue for your guests while sitting

Note: Levy chair on this page can be shipped by a small package carrier.





PERCH

A Armless Nesting Chair w/Casters & Titanium Frame

Overall: 221/2"W x 211/2"D x 341/2"H Seat: 181/2"W x 19"D x 19"H OSSN6952F (Fabric) List: \$483.00 OSSN6952P (PU Leather) List: \$522.00

B Nesting Chair w/Arms, Casters & Titanium Frame

Overall: 24"W x 211/2"D x 341/2"H Seat: 181/2"W x 19"D x 19"H OSSN6953F (Fabric) List: \$524.00 OSSN6953P (PU Leather) List: \$563.00















FEATURES

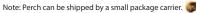
- Wide and comfortable seat available in fabric and antimicrobial PU leather options
- Titanium metal frame with nylon dual-wheel soft casters
- Nesting capabilities provides easier and effortless storage for these chairs
- Great for conference, training or seminar spaces





GR Cool Gray Fabric BL Celestial Blue Fabric











A Nesting Chair w/Arms, Casters & Black Frame OSSN6959F

Overall: 24½"W x 23¼"D x 36"H Seat: 17¾"W x 18¼"D x 19"H

List: \$505.00

B Armless Nesting Chair w/Casters & Black Frame OSSN6958F

Overall: 22½"W x 23¼"D x 36"H Seat: 17¾"W x 18¼"D x 19"H

List: \$461.00







GR Cool Gray Fabric BL Celestial Blue Fabric







Note: Julep can be shipped by a small package carrier.





Square Bentwood Bar Height Café Stool (Set of 2) OSST7005

Weight Capacity: 300 LBS

Overall: 2113/16"W x 227/16"D x 467/16"H Seat: 173/16"W x 181/8"D x 301/2"H

List: \$1,200.00 ctn.

Note: Priced & sold as a set of (2).





Durable, Built-In Footrest With Chrome-Plated Steel Legs



Shay & Rowan Wood Finishes

NA Natural

RG Carbon Gray

WH White

Shay & Rowan have some assembly required.

NEW! SHAY

Hourglass Bentwood Bar Height Café Stool (Set of 2) OSST7004

Weight Capacity: 300 LBS

Overall: 2113/16"W x 227/16"D x 461/2"H Seat: 1615/16"W x 181/8"D x 303/4"H List: \$1,200.00 ctn.

Note: Priced & sold as a set of (2).



Stackable Up To 4 High For Convenient Storage



Durable, Built-In Footrest With Chrome-Plated Steel Legs







Bar Height Fabric Stool w/Black Metal Base (Set of 2) OSST7001F

Overall: 221/16"W x 201/2"D x 421/16"H Seat: 19¾"W x 17¾"D x 18¾6"H List: \$1,720.00 ctn.

Note: Priced & sold as a set of (2).





AP Asphalt Fabric









CHAIR FEATURES

Black metal base offers stability and durability with a built-in footrest



Contemporary design with a unique pass-through seat that provides easy cleaning





MATCHING **GUEST CHAIR**

This product is part of a complete collection. See Page 158











Polyurethane Stool w/Footrest & Chrome Base OSST7013

Overall: 20"W x 23"D x 43¾"H Seat: 18"W x 17"D x 29"H

List: \$357.00

Note: OSST7013 does not stack.



NV Navy Plastic



BL Light Blue Plastic



BK Black Plastic

WH White Plastic



NEW! GR Gray Plastic







Armless, Mesh Task Stool w/Black Frame & Chrome Footring OSST7009

Overall: 26"W x 2115/16"D x 441/8-515/8"H Seat: 195/16"W x 1815/16"D x 23-301/2"H List: \$800.00

Functions: Adjustable Seat Height, 360 Degree Swivel, Height Adjustable Arms



BK Black Mesh





FEATURES

- Upholstered with a breathable, black mesh for long-lasting comfort
- Optional height adjustable arm kit
- Durable, chrome footring for additional stability



OPTIONAL ARMS

(For OSST7009 Only)

Adjustable Arm Kit OSST7010AR

List: \$130.00 (BK Black)



OSLO STOOL





Overall: 245%"W x 241/16"D x 4415/16"H Seat: 191/4"W x 173/8"D x 29"H

List: \$520.00

Note: 607MMF does not stack.



BK Black Fabric w/Black Frame







FEATURES

- Durable, premium mesh back and fabric seat with a waterfall front edge molded seat cushion for lasting comfort
- Powder-coated, black iron frame
- Sturdy metal frame with built-in foot support
- Mesh back promotes airflow while providing optimal lumbar support
- Matching task, conference & guest chairs available



COOLMESH PRO



Mesh Back Task Stool w/Adjustable Arms, **Footring & Titanium Steel Base**

Overall: 251/2"W x 253/16"D x 41-495/8"H Seat: 201/2"W x 191/2"D x 25-331/2"H

OSST7901F (Fabric Seats) List: \$934.00

OSST7901P (AM PU Leather & Fabric Seats) List: \$934.00

OSST7901M (Mesh Seat) List: \$1,011.00 OSST7901L (Leather Seat) List: \$1,033.00

Functions: Adjustable Seat Height, 360 Degree Swivel, Ratchet Back, Height Adjustable Arms

This product is part of a complete collection. See Pages 192-195

Note: CoolMesh Pro can be shipped by a small package carrier.



CHAIR DESIGN

Ratchet back with hard, durable frame provides long-lasting support









Leather



OfficeSource® CoolMesh Pro Seat Type Options - Build Your Custom Chair



CO Cobalt Blue **OL** Olive Green **BK** Black **BK** Mesh **BK** Top Grain

NP Neptune Antimicrobial PU Leather

Antimicrobial Fabric

Antimicrobial PU Leather

Note: When selecting chair, please choose seat cushion.



Antimicrobial Fabric

Antimicrobial Fabric

TASK FORCE



A Task Stool w/Footring & Chrome Base 6801FPFRA

Overall: 24¾"W x 27"D x 43"-46½"H Seat: 19¾"W x 19"D x 26½"-30"H

List: \$852.00

Functions: Adjustable Seat Height, 360 Degree Swivel, Height Adjustable Arms



BK Black Antimicrobial Vinyl

B Mid Back Task Chair w/Chrome Base 6801FPA

Overall: 24¾"W x 27"D x 36¾-40¼"H Seat: 19¾"W x 19"D x 18½-22"H

List: \$733.00

Functions: Adjustable Seat Height, 360 Degree Swivel, Height Adjustable Arms



BK Black Antimicrobial Vinyl



Note: All items for Task & Effort can be shipped by a small package carrier.

TASK FORCE / EFFORT OPTIONS

OPTIONAL GLIDES

(For 316FR & 6801FPFR)

Glides (Set of 5) NORGLIDES

List: \$49.00 (BK Black)



OPTIONAL CASTERS

(For 316FR & 6801FPFR)

Soft Caster Kit (Set of 5) NORCASTER List: \$62.00



OPTIONAL ARMS

(For 316FR Only)

Adjustable Arm Kit B909JARM

List: \$148.00 (BK Black)



EFFORT

A Black Leather Armless Deluxe Posture Chair w/Footring & Black Base 316FRL

Overall: 25"W x 25"D x 44½-49½"H Seat: 20"W x 18"D x 26½-31½"H List: \$461.00

Functions: Adjustable Seat Height, Seat Depth Adjustment, 360 Degree Swivel



BK Black Bonded Leather

B Black Leather Armless Deluxe Posture Chair w/Black Frame 316L

Overall: 25"W x 25"D x 35-40"H Seat: 17½"W x 16½"D x 18½-23½"H List: \$342.00

Functions: Adjustable Seat Height, Seat Depth Adjustment, 360 Degree Swivel



BK Black Bonded Leather





MEDICAL STOOLS



Shown w/Optional Footring



Seat Height w/Footring: 28 -34"H

Shown w/Optional Footring

OPTIONAL FOOTRING (For 343FPA & 345FPA) **Chrome Footring Kit FRKIT** List: \$119.00

A Medical Stool w/Backrest & Polished Chrome Base **345FPA**

Overall: 25"Dia x 331/2-391/2"H Seat: 16"Dia x 201/2-261/2"H List: \$443.00

Functions: Adjustable Seat Height, 360 Degree Swivel

B Medical Stool w/Polished Chrome Base 343FPA

Overall: 25"Dia x 201/2-261/2"H Seat: 16"Dia x 201/2-261/2"H List: \$371.00

Functions: Adjustable Seat Height, 360 Degree Swivel



В

BK Black Antimicrobial Vinyl

Note: 345FP & 343FP can be shipped by a small package carrier.







Starlight Luxe High Back Task Chair w/Black Frame

Overall: 26¹% "W x 23%-25½"D x 40%-43¹% "H Seat: 18½"W x 17%-19½ "D x 19½-23"H OSTW8008F (Fabric Seats) List: \$963.00 OSTW8008P (PU Leather) List: \$963.00 OSTW8008L (Leather Seat) List: \$1,062.00

Functions: Adjustable Seat Height, Seat Slider, 360 Degree Swivel, Adjustable Lumbar Support, Tilt-Tension, Synchro-Tilt, Tilt-Lock, Forward Seat Tilt, 4-Way Height & Width Adjustable Arms

FEATURES

- Synchro-tilt mechanism with 4-position back lock & forward tilt feature
- Modern, 4-position tension control knob
- Seat slider & adjustable lumbar support
- Molded, waterfall seat cushion available in a wide variety of colors & upholsteries
- Soft-padded, 4D adjustable armrests
- Supports weight capacity of up to 300 lbs.



Premium nylon mesh back promotes air circulation and comfort



Starlight Upholsteries - Luxe Seat Type Options - Customize Your Chair!



Note: When selecting chair, please choose seat cushion.





A Starlight Basic High Back Task Chair w/Black Frame

Overall: 2615/16"W x 2213/16"D x 39-421/2"H Seat: 181/2"W x 171/4"D x 171/2-21"H OSTW8006F (Fabric Seats) List: \$776.00 OSTW8006P (PU Leather) List: \$776.00 OSTW8006L (Leather Seat) List: \$875.00

Functions: Adjustable Seat Height, 360 Degree Swivel, Adjustable Lumbar Support, Tilt-Tension, Synchro-Tilt, Height Adjustable Arms

B Starlight Max High Back Task Chair w/Black Frame

Overall: 2615/16"W x 231/16-253/8"D x 401/2-441/16"H Seat: 181/2"W x 1615/16-195/16"D x 191/4-223/4"H OSTW8007F (Fabric Seats) List: \$878.00 OSTW8007P (PU Leather) List: \$878.00 OSTW8007L (Leather Seat) List: \$977.00

Functions: Adjustable Seat Height, Seat Slider, 360 Degree Swivel, Adjustable Lumbar Support, Tilt-Tension, Synchro-Tilt, Tilt-Lock, 4-Way Height & Width Adjustable Arms

CHAIR	MIDE	BACK	HIGH BACK		
FUNCTION KEY	BASIC	LUXE	BASIC	MAX	LUXE
SYNCHRO-TILT	•	•	•	•	•
TILT TENSION	Knob	Gear	Knob	Gear	Gear
BACK LOCK	1	4	1	4	4
ADJUSTABLE ARMS	1D	4D	2D	2D	4D
ADJUSTABLE LUMBAR		•	•	•	•
SEAT SLIDER		•		•	•
FORWARD TILT		•			•
300 LBS MAX WEIGHT	•	•	•	•	•







Note: Starlight can be shipped by a small package carrier.

Starlight Upholsteries - Max & Basic Seat Type Options - Customize Your Chair!

BK Black Fabric **RD** Red Fabric NV Navy Blue Fabric BK Black PU Leather **BK** Black Leather **GT** Light Gray Fabric **CR** Charcoal Fabric



Note: When selecting chair, please choose seat cushion.



A Starlight Basic Mid Back Task Chair w/Black Frame

Overall: 251/2"W x 221/16"D x 3513/16-395/16"H Seat: 181/2"W x 175/8"D x 171/2-21"H

OSTW8004F (Fabric Seats) List: \$662.00 OSTW8004P (PU Leather) List: \$662.00 OSTW8004L (Leather Seat) List: \$761.00

Functions: Adjustable Seat Height, 360 Degree Swivel, Tilt-Tension, Synchro-Tilt, Tilt-Lock, Height Adjustable Arms

B Starlight Luxe Mid Back Task Chair w/Black Frame

Overall: 2615/16"W x 231/8"D x 371/16-409/16"H Seat: 181/2"W x 175/6-191/16"D x 191/2-23"H OSTW8005F (Fabric Seats) List: \$895.00 OSTW8005P (PU Leather) List: \$895.00 OSTW8005L (Leather Seat) List: \$994.00

Functions: Adjustable Seat Height, Seat Slider, 360 Degree Swivel, Adjustable Lumbar Support, Tilt-Tension, Synchro-Tilt, Tilt-Lock, Forward Seat Tilt, 4-Way Height & Width Adjustable Arms

CHAIR	MID BACK		HIGH BACK		
FUNCTION KEY	BASIC	LUXE	BASIC	MAX	LUXE
SYNCHRO-TILT	•	•	•	•	•
TILT TENSION	Knob	Gear	Knob	Gear	Gear
BACK LOCK	1	4	1	4	4
ADJUSTABLE ARMS	1D	4D	2D	2D	4D
ADJUSTABLE LUMBAR		•	•	•	•
SEAT SLIDER		•		•	•
FORWARD TILT		•			•
300 LBS MAX WEIGHT	•	•	•	•	•







CHAIR DESIGN Premium nylon mesh back promotes air circulation and comfort

Note: Starlight can be shipped 🎆

by a small package carrier.



Starlight Upholsteries - Luxe & Basic Seat Type Options - Customize Your Chair!



Note: When selecting chair, please choose seat cushion.





Starlight Mid Back Stool w/Black Frame

Overall: 251/2"W x 221/16"D x 431/8-507/8"H Seat: 181/2"W x 191/8"D x 251/4-323/4"H OSST7007F (Fabric Seats) List: \$900.00 **OSST7007P** (PU Leather) List: \$900.00 OSST7007L (Leather Seat) List: \$999.00

Functions: Adjustable Seat Height, 360 Degree Swivel, Height Adjustable Arms

FEATURES

- Upholstered waterfall seat available in a wide variety of colors and upholsteries
- 22" adjustable chrome-plated footrest
- Soft-padded, height adjustable armrests
- Supports weight capacity of up to 300 lbs.


Note: Starlight can be shipped by a small package carrier.

CHAIR DESIGN





Starlight Upholsteries - Stool Seat Type Options - Customize Your Chair!







A High Back, Ribbed Mesh Back Task Chair & Headrest w/Black Frame 200HMFBK

Overall: 255/8"W x 221/5"D x 465/16-4913/16"H Seat: 195/16"W x 173/8-195/16"D x 171/8-2011/16"H List: \$1,116.00

Functions: Adjustable Seat Height, Seat Slider, 360 Degree Swivel, Adjustable Lumbar Support, Tilt-Tension, Synchro-Tilt, Tilt Lock, Height & Width Adjustable Arms



B High Back, Ribbed Mesh Back Task Chair & Headrest w/Light Gray Frame 201HMFGT

Overall: 25%"W x 221/5"D x 465/16-4913/16"H Seat: 195/16"W x 173/8-195/16"D x 171/8-2011/16"H List: \$1,116.00

Functions: Adjustable Seat Height, Seat Slider, 360 Degree Swivel, Adjustable Lumbar Support, Tilt-Tension, Synchro-Tilt, Tilt Lock, Height & Width Adjustable Arms



FEATURES

- Includes height adjustable headrest that can be removed from chair if not needed
- Chair features 3D armrest, 3-Locking mechanism, seat slider and tension control functions

Note: Palma task chairs can be shipped by a small package carrier.



BK Black Fabric w/Black Mesh

GT Light Gray Fabric w/Light Gray Mesh





A Mesh Task Chair w/Black Frame OSTW8001

Overall: 26"W x 2115%"D x 38¼-41½"H Seat: 19%"W x 1815%"D x 16%-20"H List: \$516.00

Functions: Adjustable Seat Height, 360 Degree Swivel, Tilt-Tension, Height Adjustable Arms

B Mesh Managers Chair w/Black Frame OSTW8002

Overall: 26"W x 2115%"D x 38¼-41½"H Seat: 19%"W x 1815%"D x 16%-20"H List: \$680.00

Functions: Adjustable Seat Height, Seat Slider, 360 Degree Swivel, Synchro-Tilt, Self-Adjusting Tilt, Tilt-Lock, Multi-Position Back Lock, Height Adjustable Arms

C NEW! Pewter Mesh Managers Chair w/White Frame OSTW8002W

Overall: 26"W x 21¹%"D x 38¼-41½"H Seat: 19%"W x 18¹%"D x 16%-20"H List: \$800.00

Functions: Adjustable Seat Height, Seat Slider, 360 Degree Swivel, Synchro-Tilt, Self-Adjusting Tilt, Tilt-Lock, Multi-Position Back Lock, Height Adjustable Arms





CHAIR FEATURES



Managers chair has a synchrotilt mechanism and seat slider



BK Black Mesh (OSTW8001 & OSTW8002) PW Pewter Mesh (OSTW8002 & OSTW8002W Only)

Note: Orion chairs can be shipped by a small package carrier.





D Mesh Conference Chair w/Black Frame OSTW8003

Overall: $22^{13}/6$ "W x $22^{7}/6$ "D x $34^{7}/6-37^{13}/6$ "H Seat: $18^{15}/6$ "W x 18%"D x 17%-20½"H List: \$476.00

Functions: Adjustable Seat Height, 360 Degree Swivel, Tilt-Tension



FEATURES

- Premium mesh back promotes air circulation
- Unique chair shape is designed for support and optimal comfort during long meeting hours
- Complements well with Orion task and manager chairs
- Perfect for your meeting or training rooms







Note: Orion conference chair can be shipped by a small package carrier.











Note: Orion guest chairs can be shipped by a small package carrier.

E NEW! Mesh Guest Chair w/Black Frame OSGS4002

Overall: 2213/16"W x 2213/16"D x 36"H Seat: 1815/16"W x 181/8"D x 207/8"H List: \$476.00







A Mid Back Mesh Task Chair w/Adj. Arms & Black Frame 600MMFBK (Fabric Seat) List: \$770.00 600MMPBK (PU Leather Seat) List: \$770.00 Overall: 25"W x 22-24"D x 37-403/4"H Seat: 181/2"W x 19"D x 181/2-221/4"H

Functions: Adjustable Seat Height, Seat Slider, 360 Degree Swivel, Adjustable Lumbar Support, Tilt-Tension, Synchro-Tilt, Tilt-Lock, Multi-Position Back Lock, Height Adjustable Arms

B Mid Back Mesh Task Chair w/Adj. Arms & Light Gray Frame 601MMFGT

Overall: 25"W x 22-24"D x 37-403/4"H Seat: 181/2"W x 19"D x 181/2-221/4"H List: \$770.00

Functions: Adjustable Seat Height, Seat Slider, 360 Degree Swivel, Adjustable Lumbar Support, Tilt-Tension, Synchro-Tilt, Tilt-Lock, Multi-Position Back Lock, Height Adjustable Arms

600MM Only

601MM Only





Black Fabric Dark Gray Fabric w/Black Mesh Back w/Light Gray Mesh Back

600MM Only



NEW! Black PU Leather w/Black Mesh Back









Nylon mesh backrest promotes air circulation



Synchro-tilt mechanism and seat slider with height adjustable armrests

Note: Oslo chairs can be shipped by a small package carrier.





C Mid Back Mesh Conference Chair w/Black Frame & Fixed Arms 602MMFBK (Fabric Seat) List: \$770.00 602MMPBK (PU Leather Seat) List: \$770.00 Overall: 231/2"W x 22-24"D x 37-403/4"H Seat: 181/2"W x 19"D x 181/2-221/4"H Functions: Adjustable Seat Height,

Seat Slider, 360 Degree Swivel, Adjustable Lumbar Support, Tilt-Tension, Synchro-Tilt, Tilt-Lock, Multi-Position Back Lock

Note: Oslo chairs can be shipped by a small package carrier.



D Mid Back Mesh Conference Chair w/Light Gray Frame & Fixed Arms 603MMFGT

Overall: 231/2"W x 22-24"D x 37-403/4"H Seat: 181/2"W x 19"D x 181/2-221/4"H List: \$770.00

Functions: Adjustable Seat Height, Seat Slider, 360 Degree Swivel, Adjustable Lumbar Support, Tilt-Tension, Synchro-Tilt, Tilt-Lock, Multi-Position Back Lock



Lumbar Support for All Day Comfort

602MM, 604MM & 606MM Only

603MM & 605MM Only



Black Fabric Dark Gray Fabric w/Black Mesh Back w/Light Gray Mesh Back

> 602MM, 604MM & 606MM Only



NEW! Black PU Leather w/Black Mesh Back









Stacks 4 High (With or Without Casters)

Casters & Glides Included With Chair For Both Black & Gray Options - Stacking & Armless Stacking

E Mesh Back Stacking Guest Chair w/Black Frame 604MMFBK (Fabric Seat) 604MMPBK (PU Leather Seat) Overall: 24"W x 2211/16"D x 331/2"H Seat: 1934"W x 1736"D x 1834"H

F Mesh Back Stacking Guest Chair w/Light Gray Frame 605MMFGT

Overall: 24"W x 2211/16"D x 331/2"H Seat: 1934"W x 1738"D x 1834"H List: \$530.00

G Mesh Back Armless, Stacking Guest Chair w/Black Frame 606MMFBK (Fabric Seat) 606MMPBK (PU Leather Seat) Overall: 191/2"W x 221/2"D x 331/2"H

Seat: 193/4"W x 173/8"D x 183/4"H List: \$380.00



List: \$530.00



A Gray Or Black Mesh Back, Task Chair w/Black Seat & Black Base

656MGF (w/Gray Mesh Back) 656MBF (w/Black Mesh Back) Overall: 261/2"W x 251/2"D x 39-42"H Seat: 19"W x 19"D x 18½-21½"H List: \$602.00

Functions: Adjustable Seat Height, 360 Degree Swivel, Adjustable Lumbar Support, Tilt-Tension, Synchro-Tilt, Tilt-Lock, Height Adjustable Arms

B Optional Interchangeable **Seat Cover** 656COVERF (Fabric) 656COVERA (Antimicrobial Vinyl) Fabric Cover List: \$30.00 Antimicrobial Vinyl Cover List: \$30.00

Gray Mesh Back Option w/Optional Interchangeable Seat Cover in Steel Blue







Black Mesh Back Option w/Black Fabric Seat



UNIQUE FEATURES

Change the seat color easily or remove it for cleaning. This chair allows you to do both or either

Note: This collection can be shipped by a small package carrier.






RD Royal Red Fabric



YL Yellow Fabric



GK Dark Gray Fabric



BL Royal Blue Fabric



BK Black Antimicrobial Vinyl















C Black Mesh, High Back Task Chair w/Aluminum Arms & Base 6566AL

Overall: 267/8"W x 2413/16"D x 393/4-423/4"H

Seat: 19"W x 19"D x 19-22"H

List: \$940.00

Functions: Adjustable Seat Height, 360 Degree Swivel, Adjustable Lumbar Support, Tilt-Tension, Synchro-Tilt, Tilt-Lock D Gray or Black Mesh Back, Armless Guest Chair w/Sled Base 6569MGF (Gray Mesh Back) 6569MBF (Black Mesh Back) Overall: 251/16"W x 191/2"D x 395/8"H Seat: 195/16"W x 197/16"D x 183/4"H

List: \$610.00





CHAIR FEATURES



Adjustable lumbar support for optimal comfort all day long



Synchro-tilt with tension and lock mechanisms

MATCHING GUEST CHAIR

See Page 157



Optional Fabric Seat Cover Options











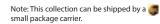


BK Black

Antimicrobial Vinyl



Antimicrobial Vinyl





NV Navy Blue Fabric











FEATURES

- Ergonomically designed mesh back provides constant firmness and hugs the natural curve of the back
- Height and width adjustable arms with "ever soft" arm rest padding
- Choose between seven fabric seat options, PU leather, black top grain leather or black mesh
- Optional soft dual wheel casters and titanium base available

CoolMesh Multi-Function, High Back w/Seat Slider Standard Black Base, Black Mesh Back & Adj. Arms

Overall: 251/2"W x 26"D x 401/2-44"H Seat: 201/2"W x 191/2"D x 171/2-21"H OSTW8908F (Fabric Seats) List: \$963.00

OSTW8908P (AM PU Leather & Fabric Seats) List: \$963.00

OSTW8908M (Mesh Seat) List: \$1,040.00 OSTW8908L (Leather Seat) List: \$1,062.00

Functions: Adjustable Seat Height, Seat Slider, 360 Degree Swivel, Tilt-Tension, Tilt-Lock, Forward Seat-Tilt, Independent Back Angle, Multi-Position Back Lock, Height & Width Adjustable Arms



CHAIR FEATURE

Chair provides height and width adjustable arm rests

Note: OSTW8908, OSTW8910HR, & OSTW8909CA can be shipped by a small package carrier.



OPTIONAL HEADREST

(For OSTW8908, OSTW8907 & OSTW8904)

Headrest OSTW8910HR

List: \$105.00 (BK Black)



OPTIONAL CASTERS

(For OSTW8908, OSTW8907 & OSTW8904)

Soft Dual Wheel

(Set of 5) OSTW8909CA

List: \$55.00 (BK Black)



OPTIONAL BASE

(For OSTW8908, OSTW8907 & OSTW8904)

Titanium Base OSTW8911

List: \$205.00



OfficeSource® CoolMesh Seat Type Options - Build Your Custom Chair



BK Black Fabric

NV Navy Blue Fabric BL Celestial Blue Fabric GR Cool Gray Fabric

AS Ash Gray Antimicrobial Fabric



CO Cobalt Blue Antimicrobial Fabric Antimicrobial Fabric

OL Olive Green

BK Mesh

BK Top Grain Leather

BK Black Antimicrobial PU Leather



NP Neptune Antimicrobial PU Leather

Note: When selecting chair, please choose seat cushion.



COOLMESH



Pictured w/Antimicrobial Fabric Seat



Pictured w/PU Leather Seat

CoolMesh Synchro, High Back w/Seat Slider & Black Frame

Overall: 263/4"W x 25"D x 411/4-45"H Seat: 201/2"W x 191/2"D x 173/4-211/4"H

OSTW8907F (Fabric Seats) List: \$878.00

OSTW8907P (AM PU Leather & Fabric Seats) List: \$878.00

OSTW8907M (Mesh Seat) List: \$955.00 OSTW8907L (Leather Seat) List: \$977.00

Functions: Adjustable Seat Height, Seat Slider, 360 Degree Swivel, Tilt-Tension, Tilt-Lock, Height & Width Adjustable Arms

Nesting Chair w/Titanium Gray Frame

Overall: 24"W x 24"D x 37"H Seat: 181/2"W x 19"D x 191/4"H

OSSN6955F (Fabric Seats) List: \$608.00 OSSN6955P (PU Leather Seats) List: \$647.00

Nesting Armless Chair w/Titanium Gray Frame

Overall: 22"W x 24"D x 37"H Seat: 181/2"W x 19"D x 191/4"H

OSSN6954F (Fabric Seats) List: \$593.00 OSSN6954P (PU Leather Seats) List: \$632.00

Note: OSSN6955 & OSSN6954 Available in Black (BK), Navy Blue (NV), Celestial Blue (BL), Cool Gray (GR) or Black Antimicrobial PU Leather (BK) Only.

OPTIONAL GLIDES (For OSSN6955 & OSSN6954)

Glides (Set of 4) OSSN6914GL

List: \$53.00 (BK Black)



CoolMesh Multi-Function, Mid Back w/Seat Slider & Black Frame

Overall: 261/2"W x 271/4"D x 36-391/2"H Seat: 201/2"W x 191/2"D x 181/2-22"H

OSTW8904F (Fabric Seats) List: \$895.00

OSTW8904P (AM PU Leather & Fabric Seats) List: \$895.00

Antimicrobial Fabric

OSTW8904M (Mesh Seat) List: \$972.00 OSTW8904L (Leather Seat) List: \$994.00

Functions: Adjustable Seat Height, Seat Slider, 360 Degree Swivel, Tilt-Tension, Tilt-Lock, Forward Seat-Tilt, Independent Back Angle, Multi-Position Back Lock, Height & Width Adiustable Arms

Note: All items on this page can be shipped by a small package carrier.








Pictured w/Mesh Seat

OfficeSource® CoolMesh Seat Type Options - Build Your Custom Chair



		* *		
CO Cobalt Blue Antimicrobial Fabric	OL Olive Green Antimicrobial Fabric	BK Mesh	BK Top Grain Leather	BK Black Antimicrobial PU Leather



Note: When selecting chair, please choose seat cushion.



COOLMESH



Cool Mesh Swivel Tilt, High Back Task Chair w/Arms & Black Frame

Overall: 26¾"W x 25¼"D x 41½-44¾"H Seat: 201/2"W x 191/2"D x 173/4-211/4"H

OSTW8906F (Fabric Seats) List: \$776.00

OSTW8906P (AM PU Leather & Fabric Seats) List: \$776.00

OSTW8906M (Mesh Seat) List: \$853.00 OSTW8906L (Leather Seat) List: \$875.00

Functions: Adjustable Seat Height, 360 Degree Swivel, Tilt-Tension, Tilt-Lock, Height & Width Adjustable Arms

OPTIONAL BASE

(For OSTW8906 & OSTW8905)

Titanium Base OSTW8911 List: \$205.00

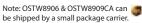


OPTIONAL CASTERS

(For OSTW8906 & OSTW8905)

Soft Dual Wheel (Set of 5) OSTW8909CA List: \$55.00

(BK Black)







COOLMESH BASIC



Cool Mesh Basic Task Chair w/Arms & Black Frame

Overall: 261/2"W x 251/4"D x 36-40"H Seat: 201/2"W x 191/2"D x 18-213/4"H

OSTW8905F (Fabric Seats) List: \$662.00

OSTW8905P (AM PU Leather & Fabric Seats) List: \$662.00

OSTW8905M (Mesh Seat) List: \$739.00 OSTW8905L (Leather Seat) List: \$761.00

Functions: Adjustable Seat Height, Ratchet Back, 360 Degree Swivel, Tilt-Tension, Tilt-Lock, Height & Width Adjustable Arms

Note: OSTW8905 can be shipped by a small package carrier.



OfficeSource® CoolMesh & Basic Seat Type Options - Build Your Custom Chair



CO Cobalt Blue Antimicrobial Fabric Antimicrobial Fabric

OL Olive Green

BK Mesh

BK Top Grain Leather

BK Black Antimicrobial PU Leather



NP Neptune Antimicrobial PU Leather Note: When selecting chair, please choose seat cushion.



COOLMESH



A Mesh Back Guest Chair w/Arms & Titanium Gray Frame

Overall: 25"W x 24"D x 36"H Seat: 18"W x 19"D x 18"H OSSN6911F (Fabric) List: \$516.00 OSSN6911P (PU Leather) List: \$547.00

Note: CoolMesh chairs can be shipped by a small package carrier.



B Mesh Back Guest Chair w/Arms & Black Frame

Overall: 251/4"W x 247/8"D x 37"H Seat: 181/2"W x 181/2"D x 19"H OSSN6913F (Fabric) List: \$569.00 OSSN6913P (PU Leather) List: \$599.00



Pictured w/Optional Casters





BK Black Fabric

NV Navy Blue Fabric

BL Celestial Blue Fabric (OSSN6913 Only)

GR Cool Gray Fabric

BK Black Antimicrobial



PU Leather

OPTIONAL CASTERS (For OSSN6911 & OSSN6913) Casters (Set of 4) OSSN6915CA List: \$58.00 (BK Black)

Stacking

COOLMESH PRO

Nesting Chair w/Titanium Gray Frame

Overall: 24"W x 243/4"D x 38"H Seat: 181/2"W x 191/4"D x 185/8"H OSSN6956F (Fabric) List: \$652.00 OSSN6956P (PU Leather) List: \$691.00



Note: OSSN6956 & OSSN6914GL can be shipped by a small package carrier.







BK Black Fabric



GR Cool Gray Fabric BL Celestial Blue Fabric



BK Black Antimicrobial PU Leather



CRUSADER

Mesh Back, Basic Task Chair w/Arms & Black Frame OSTW8902F

Overall: 261/2"W x 251/4"D x 36-40"H Seat: 201/2"W x 191/2"D x 18-213/4"H List: \$601.00

Functions: Adjustable Seat Height, 360 Degree Swivel, Tilt-Tension, Tilt-Lock, Height & Width Adjustable Arms



BK Black Fabric w/Mesh Back

Note: Crusader can be shipped by a small package carrier.

CHAIR DESIGN

Height and width adjustable arms with soft, padded armrests







FRANKLIN







Note: Franklin can be shipped by a small package carrier.

A Mesh Swivel Chair w/Black Frame & Base OSEC9901M

Overall: 23¾"W x 20"D x 35¾-39¾"H Seat: 191/2"W x 18"D x 173/4-213/4"H

List: \$774.00

Functions: Adjustable Seat Height, 360 Degree Swivel

B Mesh Guest Chair w/Black Sled Base OSGS4901M

Overall: 22%"W x 1934"D x 3614"H Seat: 191/2"W x 18"D x 173/4"H

List: \$774.00





Single-piece back and seat are contoured for ergonomic support with fixed loop arms





Mesh Back Task Chair w/Black Base 610F

Overall: 25"W x 26½"D x 36½-40"H Seat: 19"W x 17½"D x 18-21½"H List: \$356.00

Functions: Adjustable Seat Height, 360 Degree Swivel, Tilt-Tension, Tilt-Lock, Fixed Arms

B Mesh Back Guest Chair w/Arms & Black Frame

Overall: 24"W x 24"D x 33"H Seat: 18"W x 18"D x 19½"H **2029F** (Fabric Seat) List: \$285.00 **2029V** (Vinyl Seat) List: \$290.00

Note: Crossway on this page can be shipped by a small package carrier.

C Mesh Back Armless Guest Chair w/Black Frame

Overall: 24"W x 24"D x 33"H Seat: 18"W x 18"D x 19½"H **2028F** (Fabric Seat) List: \$270.00 **2028V** (Vinyl Seat) List: \$275.00



w/Mesh Back



BK Black Leather-Soft Vinyl (2029V & 2028V Only)







ENGAGE



Mesh, Mid Back Task Chair w/Chrome Base 18921M

Overall: 25"W x 23%"D x 40%-43%"H Seat: 20"W x 241/2"D x 197/8-231/2"H

List: \$1,423.00

Functions: Adjustable Seat Height, Seat Slider, 360 Degree Swivel, Tilt-Tension, Tilt-Lock, Multi-Position Back Lock, Height Adjustable Arms



BK Black Mesh

CHAIR DESIGN

Passively supports your lumbar curve with a unique back design



Note: Engage can be shipped by a small package carrier.



COSTA



Task Chair w/Black Frame C12MBFSM

Overall: 251/2"W x 251/4"D x 393/4-43"H Seat: 201/2"W x 201/2"D x 181/2-213/4"H List: \$669.00

Functions: Adjustable Seat Height, 360 Degree Swivel, Tilt-Tension, Knee-Tilt, Independent Back Angle, Height Adjustable Arms



BK Black Mesh

CHAIR DESIGN

Features seven ergonomic adjustments including adjustable arms



Note: Costa can be shipped by a small package carrier.





PLEXUS



Mesh Back Task Chair w/Arms & Black Base P11MBFSF

Overall: 25"W x 241/2"D x 37-41"H Seat: 201/2"W x 20"D x 18-22"H List: \$461.00

Functions: Adjustable Seat Height, 360 Degree Swivel, Tilt-Tension, Tilt-Lock



BK Black Fabric w/Mesh Back

CHAIR DESIGN

Curved back design provides optimal comfort and support

Note: Plexus chair can be shipped by a small package carrier.



SERENE



Note: Serene & Finn chairs can be shipped by a small package carrier.

A Flip Arm Mesh Back Task Chair w/Black Frame S13MBVSV

Overall: 251/2"W x 261/4"D x 37-41"H Seat: 201/2"W x 20"D x 171/4-211/4"H List: \$537.00

Functions: Adjustable Seat Height, 360 Degree Swivel, Tilt-Tension, Tilt-Lock,

Flip-up Arms



BK Black Vinyl w/Mesh Back

B NEW! Flip Arm Mesh Back Task Chair w/Black Frame

OSTW8017F (Fabric Seat) OSTW8017V (Antimicrobial Vinyl Seat)

Overall: 24"W x 251/4"D x 385/8-413/8"H Seat: 20"W x 173/4"D x 181/2-211/2"H List: \$600.00

Functions: Adjustable Seat Height, 360 Degree Swivel, Adjustable Lumbar Support, Tilt-Tension, Tilt-Lock, Flip-up Arms



BK Black Fabric w/Mesh Back

BK Black Antimicrobial Vinyl w/Mesh Back

NEW! FINN







OBSIDIAN







A High Back Executive Task Chair w/Adj. Arms & Black Base 05AG2QHEV

Overall: 27"W x 29"D x 44-47"H Seat: 20"W x 181/2"D x 191/2-221/2"H List: \$916.00

Functions: Adjustable Seat Height, 360 Degree Swivel, Tilt-Tension, Tilt-Lock, Independent Back Angle, Multi-Position Back Lock, Height Adjustable Arms

B High Back Executive Conference Chair w/Fixed Aluminum Arms & Base OSEC9001

Overall: 30%"W x 263/6"D x 4313/16-4613/16"H Seat: 201/2"W x 1715/16"D x 205/16-231/4"H

List: \$1,200.00

Functions: Adjustable Seat Height, 360 Degree Swivel, Synchro Tilt Mechanism, Self-Adjusting Tilt Tension Recline, Infinite Tilt Lock (Back Cushion)



BK Black PU Leather

Note: Obsidian can be shipped by a small package carrier.



CHAIR FEATURES


Discreet recline and lock control levers underneath seat cushion for conference chair



Extra thick, padded seat cushion for optimal long-term comfort throughout your day



Conference chair includes lightly padded, fixed aluminum armrests with an aluminum base



Conference chair includes an all pull lever control system with a synchro tilt mechanism and infinite tilt lock





A Executive High Back Chair w/Polished Aluminum Frame 300HL

Overall: 23%"W x 231/6-25"D x 401/6-431/8"H Seat: 201/8"W x 173/4-195/16"D x 173/8-1915/16"H List: \$2,595.00

Functions: Adjustable Seat Height, Seat Slider, 360 Degree Swivel, Tilt-Tension, Synchro-Tilt, Tilt-Lock



CHAIR FEATURES

Polished aluminum frame, fixed loop armrests and base

Note: Veneto chairs can be shipped by a small package carrier.







BK Black Microfiber Leather







FEATURES

- High and Mid Back chairs have a 3-locking mechanism, seat slider, tension control and additional chair functions for the busy executive
- Choose between three modern upholstery colors: Caramel, Gray or Black Microfiber Leather





CHAIR FEATURES

Discreet under-seat controls with 3-position locking recline and seat slider for functionality

B Executive Mid Back Chair w/Polished Aluminum Frame 301ML

Overall: 23%"W x 231/16-25"D x 38-401/16"H Seat: 201/8"W x 173/4-195/16"D x 173/8-1915/16"H List: \$2,395.00

Functions: Adjustable Seat Height, Seat Slider, 360 Degree Swivel, Tilt-Tension, Synchro-Tilt, Tilt-Lock

Note: Veneto chairs can be shipped by a small package carrier.



RIDGE



A Executive High Back, Ribbed Back Task Chair w/Chrome Base 05RG2QHAV

Overall: 29"W x 23%"D x 42-45"H Seat: 201/2"W x 18"D x 173/4-203/4"H List: \$934.00

Functions: Adjustable Seat Height, 360 Degree Swivel, Tilt-Tension, Tilt-Lock





B Executive Mid Back Armless, Ribbed Back Task Chair w/Chrome Base 05RG2WMAV

Overall: 26"W x 23"D x 351/2-381/2"H Seat: 20"W x 18"D x 17-20"H List: \$664.00

Functions: Adjustable Seat Height, 360 Degree Swivel, Tilt-Tension, Tilt-Lock



C Guest Chair w/Chrome Sled Base 9509V

Overall: 223/4"W x 24"D x 37"H Seat: 20"W x 18"D x 19"H List: \$493.00

C



Zippered, removable arm pads that can be replaced or taken off for executive high back chair only





BK Black Leather-Soft Vinyl



GR Gray Leather-Soft Vinyl

Note: Ridge chairs can be shipped by a small package carrier.





A Executive High Back w/Chrome Base 1501V

Overall: 27"W x 29"D x 431/4-463/4"H Seat: 201/4"W x 211/2"D x 20-23"H List: \$948.00

Functions: Adjustable Seat Height, 360 Degree Swivel, Tilt-Tension, Tilt-Lock, Multi-Position Back Lock



B Executive Mid Back w/Chrome Base 1505V

Overall: 27"W x 27"D x 38-41"H Seat: 19"W x 20"D x 20-23"H List: \$930.00

Functions: Adjustable Seat Height, 360 Degree Swivel, Tilt-Tension, Tilt-Lock, Multi-Position Back Lock



C Sled Base Guest Chair w/Chrome Base 1509V

Overall: 27"W x 27"D x 41"H Seat: 191/2"W x 21"D x 181/2"H List: \$884.00

CHAIR DESIGN

All Merak chairs come with a smooth back design complementing its sleek chrome frame



BK Black	GR Grav

PU Leather

GR Gray PU Leather

WH White PU Leather **CA** Caramel PU Leather

Note: Merak chairs can be shipped by a small package carrier.





BOXERO





Note: Boxero can be shipped by a small package carrier.

Executive High Back w/Chrome Base 1401V

Overall: 231/4"W x 291/4"D x 403/4-433/4"H Seat: 191/4"W x 191/4"D x 19-22"H List: \$687.00

Functions: Adjustable Seat Height, 360 Degree Swivel, Tilt-Tension, Tilt-Lock



BK Black PU Leather



GR Gray PU Leather

CHAIR DESIGN

Chair comes with a spring tilt mechanism with many other functions



STUDIO



Note: Studio can be shipped by a small package carrier.

Executive Mid Back Chair w/Chrome Base 696V

Overall: 27"W x 30"D x 40-43"H Seat: 19¾"W x 19"D x 19-22"H List: \$621.00

Functions: Adjustable Seat Height, 360 Degree Swivel, Tilt-Tension, Tilt-Lock

CHAIR DESIGN

Easily remove and replace the arm pads of this chair with no effort







BK Black PU Leather



GR Gray PU Leather



RD Red PU Leather







Note: Prestige can be shipped by a small package carrier.

A Executive High Back w/Chrome Frame & Base 7765V

Overall: 27"W x 291/2"D x 45-48"H Seat: 20"W x 20"D x 19-22"H List: \$1,062.00

Functions: Adjustable Seat Height, 360 Degree Swivel, Tilt-Tension, Tilt-Lock, Knee-Tilt, Multi-Position Back Lock

B Executive Mid Back w/Chrome Frame & Base 7745V

Overall: 27"W x 28"D x 38-41"H Seat: 20"W x 20"D x 19-22"H List: \$980.00

Functions: Adjustable Seat Height, 360 Degree Swivel, Tilt-Tension, Tilt-Lock, Knee-Tilt, Multi-Position Back Lock



BK Black PU Leather

NEW! GR Gray PU Leather

CHAIR DESIGN

Chair comes with a knee tilt function and padded armrests for comfort



LANCASTER



A High Back Executive Swivel w/Mahogany Base 378V

Overall: 271/2"W x 30"D x 42-451/2"H Seat: 24"W x 20"D x 20-231/2"H

List: \$1,339.00

Functions: Adjustable Seat Height, 360 Degree Swivel, Tilt-Tension, Tilt-Lock



B High Back Executive Swivel w/Mahogany Frame & Base 294V

Overall: 27"W x 28"D x 431/2-47"H Seat: 24"W x 19"D x 191/2-23"H List: \$1,015.00

Functions: Adjustable Seat Height, 360 Degree Swivel, Tilt-Tension, Tilt-Lock



- Blend of traditional & contemporary design
- Mahogany wood finish frame



C Guest Chair w/Mahogany Frame

Overall: 241/2"W x 27"D x 351/2"H Seat: 20"W x 19"D x 18"H List: \$818.00



D Guest Chair w/Mahogany Frame

Overall: 24"W x 26"D x 31"H Seat: 22"W x 21"D x 181/2"H List: \$538.00



E Guest Chair w/Mahogany Frame & Casters 272V

Overall: 24"W x 26"D x 31"H Seat: 22"W x 21"D x 181/2"H List: \$570.00

GUEST CHAIR FEATURES



Bold, antique brass rivets along the armrests and bottom of the seat cushion



Antique brass framework mounts to the durable casters for a mobile option



BK Black Leather-Soft Vinyl

Note: 294V, 291V, 271V & 272V on this page can be shipped by a small package carrier.



SPENCER



A Executive High Back w/Mahogany Frame & Base 1265V

Overall: 27"W x 28"D x 46-491/2"H Seat: 21"W x 201/2"D x 19-221/2"H

List: \$832.00

Functions: Adjustable Seat Height, 360 Degree Swivel, Tilt-Tension, Tilt-Lock



B Executive Mid Back w/Mahogany Frame & Base 1245V

Overall: 27"W x 28"D x 37-40"H Seat: 21"W x 201/2"D x 20-23"H

List: \$801.00

Functions: Adjustable Seat Height, 360 Degree Swivel, Tilt-Tension, Tilt-Lock



C Guest Chair w/Mahogany Frame 1240V

Overall: 26"W x 28"D x 36"H Seat: 21"W x 201/2"D x 19"H

List: \$669.00

Note: Spencer chairs on this page can be shipped by a small package carrier.





CHAIR FEATURES



Black leather soft vinyl upholstery with double stitching for extra comfort and durability



Warm mahogany frame with fixed arms & vinyl arm sleeves

FEATURES

- Spencer family of chairs consists of a high back, mid back and guest chair upholstered in black leather soft vinyl with a warm, solid wood mahogany frame
- Arms are fixed with vinyl arm sleeves for additional comfort
- Guest chair has a weight capacity of 275 lbs. from ANSI/BIFMA standards



BK Black Leather-Soft Vinyl





A Executive High Back Chair w/Black Base 1201V

Overall: 24"W x 261/4"D x 401/4-44"H Seat: 193/4"W x 181/4"D x 183/4-221/4"H List: \$436.00

Functions: Adjustable Seat Height, 360 Degree Swivel, Tilt-Tension, Tilt-Lock

B Executive Mid Back Chair w/Black Base 1206V

Overall: 24"W x 261/4"D x 371/4-403/4"H Seat: 193/4"W x 181/4"D x 181/2-22"H List: \$396.00

Functions: Adjustable Seat Height, 360 Degree Swivel, Tilt-Tension, Tilt-Lock



CHAIR FEATURES



Chair comes with a tilt tension and tilt lock function with a waterfall edge seat



Crafted to take care of your posture during the long hours you spend at the office



BK Black PU Leather

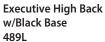
Note: Advantage chairs can be shipped by a small package carrier.



CONTOUR



Note: Contour chair can be shipped by a small package carrier.



Overall: 24¾"W x 28½"D x 45¼-48¼"H Seat: 201/4"W x 19"D x 19-22"H

Functions: Adjustable Seat Height, 360 Degree Swivel, Tilt-Tension, Tilt-Lock, Knee-Tilt, Multi-Position Back Lock

CHAIR DESIGN

Chair comes with a knee tilt function for optimal comfort and functionality - perfect for executive offices





BK Black Bonded Leather



CHAIR DESIGN

The black, bonded leather upholstery features linear stitching while the curvature provides back support for lasting comfort









RYDE BIG & TALL

Big & Tall High Back Gray Mesh Task Chair w/Flip Arms & Black Frame 2101HMFBT

Weight Capacity: 400 LBS

Overall: 31"W x 30"D x 4313/16-463/4"H Seat: 221/2"W x 21"D x 1815/16-217%"H List: \$1,520.00

Functions: Adjustable Seat Height, 360 Degree Swivel, Adjustable Lumbar Support, Tilt-Tension, Tilt-Lock, Height Adjustable Arms, Flip-up Arms

CHAIR DESIGN

Mesh hard back with adjustable lumbar support with a spring pack seat construction for added support and comfort





GRBK Black Fabric

Note: Ryde Big & Tall chair can be shipped by a small package carrier.







RYDE BIG & TALL



FEATURES

- Heavy-duty spring tilt mechanism with adjustable lumbar support and hard back
- High-density foam seating with a spring-pack construction
- Heavy-duty 27" black steel and nylon base with dual wheel casters
- Attractive black fabric seat and gray mesh back upholstery provides cooling and comfort
- Comes ready to assemble



GRBK Black Fabric

Note: Ryde Big & Tall chair can be shipped by a small package carrier.



BIG & TALL



Note: 05AB2QHBV can be shipped by a small package carrier.

Mesh Back Executive Chair w/Heavy-Duty Chrome Base 05AB2QHBV

Weight Capacity: 400 LBS

Overall: 27"W x 31"D x 391/2-421/2"H Seat: 223/4"W x 193/4"D x 181/4-211/4"H

List: \$1,099.00

Function: Adjustable Seat Height, 360 Degree Swivel, Adjustable Lumbar Support, Tilt-Tension, Synchro-Tilt, Tilt-Lock, Multi-Position Back Lock, Height Adjustable Arms

CHAIR DESIGN

Chair features adjustable lumbar support with a unique design that combines plastic and chrome





BK Black **Bonded Leather**







BIG & TALL w/Black Base 11667L List: \$1,477.00

Big & Tall High Back Chair

Weight Capacity: 500 LBS

Overall: 29%6"W x 345/16"D x 465%-5013/16"H Seat: 25%"W x 221/16"D x 201/8-241/16"H

Functions: Adjustable Seat Height, 360 Degree Swivel, Tilt-Tension, Tilt-Lock



BK Black Bonded Leather

CHAIR DESIGN

Chair features a padded headrest, padded armrests & extra wide, deep seat for comfort





BIG & TALL



Big & Tall, Executive High Back Chair w/Black Frame

Weight Capacity: 400 LBS

Overall: 331/2"W x 31"D x 43-451/2"H Seat: 221/2"W x 21"D x 201/4-23"H List: \$1,126.00

Functions: Adjustable Seat Height, 360 Degree Swivel, Tilt-Tension, Tilt-Lock



BK Black PU Leather

CHAIR DESIGN

Chair features additional extra padding for a comfortable seat during those long work hours



Note: 991 can be shipped by a small package carrier.



BIG & TALL



Big & Tall Executive w/Silver Heavy-Duty Metal Base 993L

Weight Capacity: 400 LBS

Overall: 27"W x 31"D x 431/2-461/2"H Seat: 211/2"W x 18"D x 191/2-221/2"H List: \$1,063.00

Functions: Adjustable Seat Height, 360 Degree Swivel, Tilt-Tension, Tilt-Lock



BK Black Bonded Leather

CHAIR DESIGN

Chair features fixed, heavy-duty loops arms with padded armrests for optimal comfort



Note: 993 can be shipped by a 🎆 small package carrier.



BIG & TALL



Mesh Back Guest Chair w/Arms & Black Frame 11789F

Weight Capacity: 350 LBS

Overall: 24%"W x 25"D x 391/2"H Seat: 22"W x 1911/16"D x 183/8"H

List: \$727.00



BK Black Mesh w/Mesh Back

CHAIR DESIGN

Chair features a sturdy, durable back with padded armrests for optimal comfort all around









Guest Chair w/Silver Frame 11499V Weight Capacity: 500 LBS Overall: 303/4"W x 283/4"D x 341/4"H Seat: 27"W x 191/2"D x 191/16"H

List: \$1,131.00

FEATURES

- Medical-grade, easy to clean PU leather
- Wall saver back leg design
- Heavy-duty construction



Guest Chair w/Silver Frame 11494V Weight Capacity: 275 LBS Overall: 261/16"W x 283/4"D x 3411/16"H Seat: 231/2"W x 191/2"D x 191/4"H

List: \$947.00



Bench w/Silver Frame 11490V Weight Capacity: 500 LBS Overall: 435/16"W x 181/2"D x 189/16"H Seat: 435/16"W x 181/2"D x 189/6"H List: \$746.00



CHAIR FEATURES

Waterfall seat cushion design helps to prevent leg fatigue over time



BK Black PU Leather



BIG & TALL



Guest Chair w/Arms & Black Frame 59052FPA Weight Capacity: 400 LBS

Overall: 2713/16"W x 231/2"D x 335/16"H Seat: 221/2"W x 19"D x 173/4"H

List: \$651.00



Armless, Guest Chair w/Black Frame 59054FPA

Weight Capacity: 400 LBS

Overall: 251/4"W x 231/2"D x 335/6"H Seat: 221/2"W x 19"D x 173/4"H

List: \$602.00



59054FPA Shown - Profile View



Guest Chair w/Arms & Black Frame 59051FPA (Black Antimicrobial Vinyl Only) Weight Capacity: 500 LBS

Overall: 32"W x 231/2"D x 33"H Seat: 26"W x 191/2"D x 18"H

List: \$792.00



Guest Chair w/Arms & Black Frame 59053FPA

Weight Capacity: 300 LBS Overall: 22"W x 231/2"D x 33"H Seat: 19"W x 181/2"D x 18"H

List: \$538.00



59053FPA Shown - Front View

FEATURES

- Medical-grade, easy to clean antimicrobial vinyl
- Wall saver back leg design with waterfall seat cushion
- Heavy-duty construction
- Adjustable levelers on all back legs of chairs helps with uneven floor surfaces



BK Black Antimicrobial Vinyl



Note: Big & Tall chairs on this page can be shipped by a small package carrier.





CHAIR GUIDE FUNCTION GLOSSARY:

Proportional Adjustmen	nts
Adjustable Seat Height	Adjusts the seat up and down to accommodate various body heights.
Ratchet Back	Allows the back of the chair to ratchet up or down in stages.
Seat Depth Adjustment	Adjusts the seat forward or backward to adjust to upper leg length.
Seat Slider	Moves the seat cushion forward or backward for additional seat depth.

Posture Controls				
360 Swivel Degree	Provides freedom of movement for the seat in any direction.			
Adjustable Lumbar Support	Easily adjusts to custom fit your lumbar for optimal comfort and lower back support.			
Tilt-Tension	Controls the resistance and rate of how the chair reclines.			
Synchro-Tilt	Mechanism reclines the back at a higher ratio than the seat for proper back alignment.			
Weight-Activated Recline	Mechanism will automatically adjust the synchro tension based on the user's weight.			
Tilt-Lock	Locks the seat and back in an upright position.			
Forward Seat-Tilt	Allows the seat to tilt forward for enhanced comfort when doing intensive forward-oriented tasks.			
Knee-Tilt	Reclines the back at a higher ratio than the seat for proper back alignment. Pivot point is located near the front of the seat.			
Independent Back Angle	Adjusts the angle of the back separately from the seat to reduce pressure on the lower spine.			
Multi-Position Back Lock	Allows the user to adjust and lock the seat and back angle of the chair independently of each other.			

Arm Adjustments				
Height Adjustable Arms	Moves up or down for shoulder and upper body support.			
Width Adjustable Arms	Moves the arms toward and away from the body to adapt to various body sizes.			
Height & Width Adjustable Arms	Moves up and down, and towards and away from the body to adapt to various body sizes.			
All Adjustable Arms	Arms adjust in height, width, depth, and pivot.			
Flip-up Arms	Arms flip up and back down into a fixed position.			

THE RIGHT FIT:

Finding the perfect chair requires striking a balance between style, price, and ergonomics. Understanding the various adjustments and features is the first step to helping your posture and making those long office hours as comfortable as possible.

Big & Tall

6'2" or taller. Maximum weight limit on Big & Tall chairs is 350-400 lbs. *Max weight is variable and noted in catalog.

Standard

Up to 6'2". Maximum weight limit on Average chairs is 275 lbs.



ADDITIONAL CHAIR ACCESSORY OPTIONS

OPTIONAL CHAIR SEAT COVERS

Optional Interchangeable Seat Cover 656COVERF (Fabric) 656COVERA (Antimicrobial Vinyl) Fabric Cover List: \$30.00

Antimicrobial Vinyl Cover List: \$30.00

FEATURES

- Interchangeable seat covers are the solution for anyone who likes to change up the look of their office space
- You can change as many times as you like while still offering comfort and durability
- They are easy to take off for cleaning and replacement
- Offered in a brilliant variety of fabric colors and antimicrobial vinyl; vinyl is great for healthcare or high use cleaning environments
- These seat covers will fit most chairs







Antimicrobial Vinvl

Antimicrobial Vinyl

Note: This product can be shipped by a small package carrier.

OPTIONAL CASTERS & GLIDES

A Soft Dual Wheel Casters OSTW8909CABK

List: \$55.00



B Optional Chair Glides OSSN6914GLBK

List: \$53.00

C Optional Chair Glides **NORGLIDESBK** List: \$49.00







FEATURES

- Soft casters are made for hard flooring to prevent the natural wear and tear of your chair moving across your floor
- Glides make it easy to move your chair from one place to another without damaging your floor at all; screws are included with all glides
- Easily customize your task, mesh or guest seating with optional casters and glides to suit any office environment
- These are made to fit most chair models

Note: Check with your customer representative for any questions on compatibility issues.

Note: Products A, B & C can be shipped by a small package carrier.



OPTIONAL CHAIR CYLINDERS



Optional 100mm Cylinder **NORCYLBK**

List: \$51.00



FEATURES

- Weight Capacity of 275 lbs.
- Compatible with most mechanisms and chair bases
- Has an additional 20mm gas lift
- Longer or taller cylinders allow the chair height to be higher than standard height
- Cylinder roughly adds an additional ¾"H

Note: Check with your customer representative for any questions on compatibility issues.

Note: This product can be shipped by a small package carrier.



LAMINATE BOOKCASES

FEATURES

- · Finished, solid wooden back for heavy-duty use with a matching laminate
- 3mm PVC Dura-Edge on all exposed edges
- Spacious shelves
- Optional door kit
- · Weight capacity of 50 lbs. per shelf

Note: **OS160** & **OS161** Are Not Available In MA Maple or WH White.



A Bookcase w/6 Shelves B Door Kit (Optional) OS156†

B

31½"W x 14"D x 71"H List: \$670.00

OSBCDK+

C

(For OS154, OS155 & OS156) List: \$253.00

C Bookcase w/4 Shelves OS155†

D

311/2"W x 14"D x 471/4"H List: \$472.00

D Bookcase w/2 Shelves E Corner Bookcase OS154+

E

311/2"W x 14"D x 291/2"H List: \$359.00

w/2 Shelves OS160

24"W x 24"D x 30"H List: \$716.00

F Corner Bookcase w/3 Shelves OS161 15"W x 15"D x 36"H

List: \$519.00



NEW! (†Select SKUs)



(†Select SKUs)



Some items in this collection come ready-to-assemble.











WH White (Select SKUs)

MA Maple (Select SKUs)

Note: NEW! Arcadia White & American Elm only available for select SKUs. Select SKUs are notated by a † mark at the end of their SKU.

Α

STEEL BOOKCASES

FEATURES

- Baked, enamel finish with a non-porous surface that is easy to clean & disinfect
- Durable, fully assembled steel construction
- Shelves are adjustable in 1" increments

D

200 lb. shelf capacity

QS = QUICKSHIP



BK Black

GT Light Gray

PT Putty

A 6 Shelves QSOSB6SLF82

> 341/2"W x 13"D x 82"H List: \$1,440.00

B 5 Shelves OSB5SLF72

> 341/2"W x 13"D x 72"H List: \$1,232.00

C 4 Shelves QSOSB4SLF60

341/2"W x 13"D x 60"H List: \$1,098.00

D 3 Shelves QSOSB3SLF42 341/2"W x 13"D x 42"H

List: \$840.00

E 2 Shelves QSOSB2SLF30 341/2"W x 13"D x 30"H List: \$707.00

Note: OSB5SLF72 Stocked in Black & Light Gray Only. Putty is available through QuickShip Only.



NEW! HEAVY-DUTY WIRE RACKS

FEATURES

- · Versatile storage solution for any space, ideal for commercial, industrial and residential use
- · Heavy-duty steel construction supports heavy loads with ease
- Each shelf holds up to 650 lbs. when weight is evenly distributed
- Features (4) adjustable leveling feet for stability on uneven surfaces
- · Premium chrome plating ensures superior rust and abrasion resistance
- Designed to minimize dust, dirt and odor accumulations
- NSF certified for safe dry food storage
- · Quick and easy assembly with no tools required





CS Chrome Metal





Shelf Capacity: 650 lbs. 36"W x 18"D x 72"H List: \$525.00

B 48"W 5 Shelf Wire Rack OSWR3002

Shelf Capacity: 650 lbs. 48"W x 18"D x 72"H List: \$600.00

C 36"W 5 Shelf Wire Rack OSWR3003

Shelf Capacity: 650 lbs. 36"W x 24"D x 72"H List: \$575.00

D 48"W 5 Shelf Wire Rack OSWR3004

Shelf Capacity: 650 lbs. 48"W x 24"D x 72"H List: \$725.00

E 3 Shelf Chrome Cart w/Casters OSWR3005

24"W x 18"D x 36"H List: \$625.00











OS LAMINATE LATERAL FILES



A 2 Drawer Lateral OS112† 351/2"W x 22"D x 291/2"H List: \$1,248.00



B 3 Drawer Lateral OS183+ 351/2"W x 22"D x 42"H List: \$2,948.00

Note: Lateral files are for the storage of hanging file folders only and not for the storage of heavier objects.



C 4 Drawer Lateral OS184+ 351/2"W x 22"D x 541/2"H List: \$3,612.00



Some items in this collection

w/One Lateral File OS114† 31"W x 22"D x 291/2"H List: \$1,409.00















NEW! AR Arcadia White w/Silver Pulls (†Select SKUs)

AE American Elm (†Select SKUs)

CG Coastal Gray

ES Espresso

MW Modern Walnut

MH Mahogany

CH Cherry

D

WH White

Note: NEW! Arcadia White & American Elm only available for select SKUs. Select SKUs are notated by a † mark at the end of their SKU.

LATERAL FILES

FEATURES

- Safety features include counter weights and an interlock system to prevent tipping
- Core-removable locks
- Heavy-duty full pull designer cabinet at an affordable price
- Reinforced heavy-gauge welded steel construction
- Standard with factory installed lock and hanging bars
- Powder coat paint
- Meets or exceeds ANSI/BIFMA performance standards

351/2"Wide – Lateral Files

A 2 Drawer Metal File OS8362

351/2"W x 193/4"D x 271/2"H List: \$1,203.00

C 4 Drawer Metal File OS8364

351/2"W x 1934"D x 515/8"H List: \$2,119.00

B 3 Drawer Metal File OS8363

351/2"W x 193/4"D x 393/8"H List: \$1,744.00

D 5 Drawer Metal File OS8365

351/2"W x 193/4"D x 633/4"H List: \$2,981.00

C

ADDITIONAL PRODUCTS



Double Front To Back Hanging Filing Rail OS8000FB (BK Black)

List: \$49.00 (Pair)



Replacement Lock Core w/Removal Key OS8000COMPLETEKIT (SI Silver) List: \$127.00



Master Key **OS8000MASTERKEY** List: \$39.00 ea.



BK Black

GT Light Gray

Most Items in this collection come fully assembled.

Note: OS8000FB, OS8000COMPLETEKIT & OS8000MASTERKEY can be shipped by a small package carrier.



STEEL LATERAL FILES

FEATURES

- · Commercial grade ball-bearing suspension allows fully loaded drawers to open with ease
- Durable, fully assembled steel construction with non-porous surface that is easy to clean with a powder coat finish
- · Hang rails, counterweights, four adjustable leveling glides and magnetic label holders included
- Core-removable locks allow for simple replacement of existing locks; lock included to keep all drawers secured
- Reinforced base construction for extra structural rigidity as well as a drawer interlock system to inhibit tip-over
- · Dual lock bars secure both sides of drawers
- · Accommodates letter, legal, and A4 size hanging files
- Full-width, J-Pull handles
- Meets or exceeds ANSI/BIFMA standards; GreenGuard **Gold Certified**

30"Wide - Lateral Files

2 Drawer File OSOSL2DRW30

30"W x 185%"D x 28"H List: \$1,672.00

3 Drawer File QSOSL3DRW30

30"W x 185/8"D x 401/4"H List: \$2,099.00

4 Drawer File QSOSL4DRW30

30"W x 185%"D x 521/2"H List: \$2,472.00

5 Drawer File QSOSL5DRW30

30"W x 185%"D x 675%"H List: \$3,366.00

36"Wide - Lateral Files

2 Drawer File OSOSL2DRW36

36"W x 185%"D x 28"H List: \$1,768.00

3 Drawer File QSOSL3DRW36

36"W x 185/8"D x 401/4"H List: \$2,259.00

4 Drawer File QSOSL4DRW36

36"W x 185/8"D x 521/2"H List: \$2,673.00

5 Drawer File QSOSL5DRW36

36"W x 18%"D x 67%"H List: \$3,617.00

42"Wide - Lateral Files

2 Drawer File OSOSL2DRW42

42"W x 185%"D x 28"H List: \$1,905.00

3 Drawer File QSOSL3DRW42

42"W x 185/8"D x 401/4"H List: \$2,405.00

4 Drawer File QSOSL4DRW42

42"W x 185%"D x 521/2"H List: \$2,843.00

5 Drawer File QSOSL5DRW42

42"W x 18%"D x 67%"H List: \$3,857.00



5 Drawer File

3 Drawer File 2 Drawer File









GT Light Gray



CR Charcoal

MT Medium Tone

(42"W Files Only)

BK Black

Most Items in this collection come fully assembled.



STORAGE & WARDROBE CABINETS



A Double Door Cabinet OS151† 351/2"W x 22"D x 651/2"H List: \$1,733.00



OS207† 241/4"W x 233/4"D x 651/2"H List: \$2,507.00



C

C Personal Wardrobe **Storage Cabinet** OS150 17¾"W x 23¾"D x 65½"H List: \$1,329.00



D Storage Buffet OS172† 351/2"W x 22"D x 373/4"H List: \$1,696.00



E 2 Drawer Lateral File OS112† 351/2"W x 22"D x 291/2"H List: \$1,248.00



F Double Door Cabinet OS152† 351/2"W x 22"D x 371/4"H List: \$1,050.00



G Open Hutch OS153† 351/2"W x 14"D x 36"H List: \$608.00



Combine OS112, OS152 or OS153 together for additional storage options

OPTIONAL DOORS

H Tempered Glass Cabinet Doors w/Silver Frame OS150151SGD

(For OS150 & OS151) List: \$450.00

Note: (1) Per Box, Order (2) for Complete Coverage On OS151.



(For OS152) List: \$737.00 (Set of 2)



Some items in this collection come ready-to-assemble.



NEW! AR Arcadia **AE** American Elm White w/Silver Pulls (†Select SKUs)



CG Coastal Gray















MH Mahogany Note: NEW! Arcadia White & American Elm only available for select SKUs. Select SKUs are notated by a † mark at the end of their SKU.

(†Select SKUs)

STEEL STORAGE CABINETS

FEATURES

- 180 lb. shelf capacity; evenly distributed
- Four adjustable shelves; Two adjustable shelves for 42"H cabinets
- Shelves are adjustable in 1" increments
- Recessed handle with core-removable lock
- Durable, fully-welded heavy-gauge steel construction
- The cabinet dolly is adjustable to 30", 36" & 42" widths













C Oversized Storage Cabinet QSOSOSZ3672 36"W x 24"D x 72"H

F Janitor Closet QSOFJC3672 36"W x 18"D x 72"H List: \$3,566.00

List: \$4,194.00



A Storage Cabinet QSOSSC3642 36"W x 18"D x 42"H

List: \$2,324.00

D Full Wardrobe QSOSFW3672

36"W x 18"D x 72"H List: \$3,569.00

B Storage Cabinet OSSC3672

36"W x 18"D x 72"H List: \$2,999.00

E Combo Wardrobe QSOSWD3672


36"W x 18"D x 72"H List: \$3,666.00

QS = QUICKSHIP

Most Items in this collection come fully assembled.



Note: OSSC3672 Stocked in Black & Light Gray Only. Putty is available through QuickShip Only.



A 3 Drawer Pedestal Box/Box/File OS148†

16"W x 221/2"D x 281/2"H List: \$946.00

C 2 Drawer Pedestal Box/File OS1007†

16"W x 221/2"D x 221/2"H List: \$769.00

B 2 Drawer Pedestal File/File OS149

> 16"W x 221/2"D x 281/2"H List: \$988.00







Casters Hidden Behind Laminate At The Bottom

Note: Pedestals are not for the storage of heavier objects.



AE American Elm

















NEW! AR Arcadia White w/Silver Pulls (†Select SKUs)

(†Select SKUs)

CG Coastal Gray

MW Modern Walnut

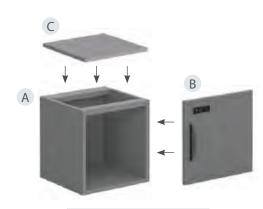
MH Mahogany

CH Cherry

WH White

Note: NEW! Arcadia White & American Elm only available for select SKUs. Select SKUs are notated by a † mark at the end of their SKU.

LAMINATE CUBBY







Laminate Cubbies Can Be Used With or Without Doors & Mini-Legs

OPTIONAL MINI LEGS Straight Metal Mini Legs OSTSMRLEG

(BK Matte Black & SI Silver) List Price: \$171.00 (Set of 4)



A Square Open Cabinet OS231 (No Door, No Top) 14%"W x 13¾"D x 15"H

List Price: \$187.00



CR Charcoal

B Cabinet Door Set OS231LD

145/8"W x 3/4"D x 143/4"H List Price: \$217.00

C Laminate Top OS231T (Top Only) 14%"W x 34"D x 1434"H List Price: \$67.00









A 2 Drawer Pedestal File/File **OSCPSFF**

15"W x 22"D x 263/4"H List: \$676.00



B 3 Drawer Pedestal Box/Box/File **OSCPSBBF** 15"W x 22"D x 263/4"H List: \$676.00



Box/File **OSCPSBF** 15"W x 22"D x 221/4"H

C 2 Drawer Pedestal

List: \$602.00



D 2 Drawer Hanging Pedestal - Box/File **OSCMPBF**

10"W x 201/4"D x 21"H List: \$571.00



E Hanging Bracket w/USB (For OSCMPBF) **OSCMPHBUSB** List: \$242.00

OPTIONAL CUSHION Optional Top Cushion OSCUSH1019

(For **OSCMPBF** Pedestals) (BL Celestial Blue & GK Dark Gray) List: \$216.00



OPTIONAL CUSHION Optional Top Cushion OSCUSH1522

(For **OSCPS** Pedestals) (BL Celestial Blue & GK Dark Gray) List: \$221.00



OPTIONAL CASTERS

Pedestal Casters OSCPPCASTERS

(BK Matte Black) List: \$54.00 (Set of 4)



FEATURES

- Free standing
- Sliding ball-bearing suspension drawers for smoother action
- Adjustable glides
- Counter weights & core-removable locks included



BK Black

CR Charcoal (OSCPSFF & OSCPSBBF Only)

GT Light Gray (OSCPSFF & OSCPSBBF Only)

WH White

SI Silver





FEATURES

- Precision ball-bearing suspension allows drawers to open and close smoothly
- Adjustable follower wires and blocks included will keep files snug and tidy
- Strong, aluminum handles add style while label holders add function
- Core-removable locks allow for simple replacement of existing locks
- Premium construction with high-quality steel and durable components that will withstand everyday use
- Baked enamel finish



25"Deep - Vertical Files

2 Drawer File Letter	2 Drawer File Legal
OSV2LT25	QSOSV2LG25
15"W x 28%"H	18"W x 28%"H
List: \$668.00	List: \$749.00

4 Drawer File	4 Drawer File
Letter	Legal
OSV4LT25	QSOSV4LG2
15"W x 52"H	18"W x 52"H
List: \$1,118.00	List: \$1,249.00

261/2"Deep - Vertical Files

2 Drawer File	2 Drawer File
Letter	Legal
QSOSV2LT26H	QSOSV2LG26H
15"W x 28%"H	18"W x 28%"H
List: \$717.00	List: \$778.00

5 Drawer File Letter (Not Pictured) QSOSV5LT26H 15"W x 613%"H	5 Drawer File Legal (Not Pictured) QSOSV5LG26H 18"W x 61%"H
List: \$1,705.00	List: \$1,839.00

BK Black PT Putty **GT** Light Gray

QS = QUICKSHIPMost Items in this collection come fully assembled.



MODULAR ELECTRIC SYSTEMS

How To Order:

- 1. Determine the configurations that need powered and electrical load requirements.
- 2. Choose Base Feed.**
- 3. Establish placement of Power Blocks.
- 4. Identify Receptacles per power block.
- 5. To figure harness length, take the center of the item, where the power blocks are to be placed, plus the length of any items the harness needs to pass under. Subtract 7" and use the next larger size harness, unless measurement is exactly the size of a harness.

For Example:

Sample #1-The power blocks are centered in the 42" returns, so half the return size is 21" for each return (21" + 21") plus 30"

of the peninsula, minus 7".

(21" + 21" + 30" - 7" = 65" harness length)

6. Determine needed accessories

ADDITIONAL PRODUCTS



CHANNEL & DATA JACK



Metal J Channel OSTPC18 (BK Black)

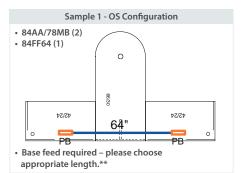
Block Is Two Sided.

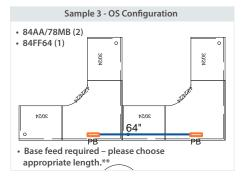
Mounting Bracket Included.

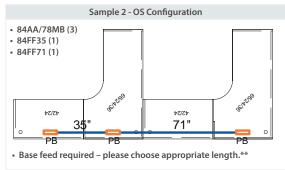
- · Under Table Mountable
- Accommodates Modular Electric System Items

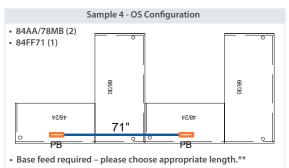


Data Jack (For OSTPC18) ABLAB (**BK** Black)







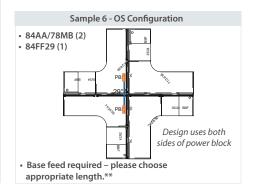


84SB272	72" Multi Circuit Hardwire Whip	\$301.00	QS84FF17	Harness - 17"	\$197.00
QS8420AP1	72" Single Circuit Whip	\$451.00	QS84FF23	Harness - 23"	\$211.00
	w/20 AMP Plug		QS84FF29	Harness - 29"	\$227.00
QS84SB2144	12' Base Feed (Extra Long)	\$478.00	QS84FF35	Harness - 35"	\$239.00
QSABLAB	Data Jack - RJ11 Cat 3 Phone &	\$197.00	QS84FF41	Harness - 41"	\$263.00
	RJ45 Cat 6 Data (Use with PLTPC18)		QS84FF47	Harness - 47"	\$270.00
84AA/78MB	Power Block*	\$102.00	84FF53	Harness - 53"	\$286.00
84S1BL150	Receptacle 1	\$31.00	84FF59	Harness - 59"	\$301.00
84S2BL150	Receptacle 2	\$31.00	QS84FF64	Harness - 64"	\$317.00
84S4BL150	Receptacle 4	\$31.00	84FF71	Harness - 71"	\$330.00
84SIGOR150	Isolated Receptacle 3***	\$36.00	QS84FF77	Harness - 77"	\$345.00
QS8SR	Receptacle Removal Tool	\$15.00	QS84FF83	Harness - 83"	\$360.00
OSTPC18	Metal Channel (Under Table Mountable	e) \$93.00	QS84FF89	Harness - 89"	\$375.00
			QS84FF95	Harness - 95"	\$389.00

- *Mounting bracket included.
- **Base feed required.
- ***Isolated receptacles are to protect electronic equipment from electromagnetic noise.

Note: In Some Configurations The Power Block Will Not Be Centered.

> Can Be Retrofitted Into New & Existing Furniture



Metal J Channel

For mounting power and data to the underside of a table or to a modesty panel. They are modular and versatile and provide power, data and wire management in a single package. J-Channels can be outfitted with our Electri-Pak wiring systems including our 8 wire, 3 circuit or 8 wire, and 4 circuit systems. Configurations are available in a variety of lengths and can accommodate a wide range of power receptacles in both single circuit and multi-circuit configurations.





A separate channel is provided for housing the telecom plate and keeps the data wires separated from the power cables. Interconnecting cables and power in-feeds are available in a variety of lengths. Power feeds, interconnecting cables and telecom plates are purchased separately.

OS = OUICKSHIP

Note: This collection can be shipped by small package carrier.







NEW! MONITOR ARMS

FEATURES

- · Grommet & clamp included
- OfficeSource® embedded logo on front
- (1) USB-A & (1) USB-C Port
- Weight Capacity Per Arm: 19.5 lbs

A Single Arm OSAC4008 (CR Charcoal) List: \$190.00

B Dual Arm OSAC4009 (CR Charcoal) List: \$330.00

C Triple Arm OSAC4010 (BK Black or SI Silver) List: \$1,300.00

Note: All monitor arms can be shipped by small package carrier.







BK Black

(OSAC4010 Only)

SI Silver (OSAC4010 Only)

CR Charcoal (OSAC4008 &

OSAC4009 Only)









LED TASK LIGHTING

24" LED Task Light OSLEDBUDTL24 List: \$339.00

48" LED Task Light OSLEDBUDTL48 List: \$506.00



FEATURES

- · Features a basic on & off switch
- · Extra frosted lens to prevent unwanted glare
- Uses LED light instead of T5 fluorescent light to ensure longevity
- Includes (2) mounting clips and screws
- Implements energy efficient solutions in providing the perfect lighting for your office spaces
- · Able to be mounted almost anywhere



BK Black

WIRE MANAGEMENT











18" Single Wire Mesh Tray **OSWTSINGLE** (BK Black Only) List: \$239.00



18" Power Trough w/Cover OSTPC18 (BK Black Only) List: \$93.00



BK Black

Note: CMS03 can be shipped by small package carrier.



CMS03 (SI Silver Only)

List: \$103.00

NEW! POWER GROMMET CENTER

FEATURES

- (1) AC port
- (1) USB-A, (1) USB-C & (1) USB-C data transfer

Power Grommet OSAC4006

31/8"W x 35/16"D x 31/8"H List: \$225.00



Note: OSAC4006 can be shipped by small package carrier.





NEW! POPUP POWER GROMMET

FEATURES

- (2) AC Ports
- (1) USB-A & (1) USB-C ports
- (1) HDMI port
- (1) Ethernet

Popup Power Grommet OSAC4007

115/8"W x 23/8"D x 1113/16"H List: \$325.00



BK Black







Note: OSAC4007 can be shipped by small package carrier.

NEW! WIRELESS CHARGER

FEATURES

- Convenient, portable Qi certified wireless charger comes with (1) USB-C cord and power block
- Provides 15W max output of fast wireless charging
- · Slim .4" profile
- · Compatible with most devices that have wireless charging capability, including phones, tablets and more

Wireless Charger OSAC4001

3"W x 3"D x 7/16"H List: \$80.00



BK Black



Charge Your Phone While You Work!



Note: OSAC4001 can be shipped by small package carrier.



POWER INSERT

FEATURES

- · (2) Power outlets
- (2) USB 2.0 ports w/(1) USB 3.0 port
- (1) HDMI port
- (1) Data outlet & (1) phone outlet
- 8' Power cord included

Power Insert **OSTBPOWER**

Cutout: 95/32"W x 41/2"D Overall: 10%"W x 4%6"D

List: \$874.00

Note: OSTBPOWER can be shipped by small package carrier.













NEW! OS POWER MODULE

FEATURES

- (3) AC outlets
- (1) USB-A & (1) USB-C
- Comes with C-Clamp & undermount brackets

Power Module OSAC4002

811/16"W x 3"D x 53/16"H List: \$360.00



BK Black

WH White









Charge Your Phone!

Above - Wireless Charger

NEW! OS POWER MODULE & WIRELESS CHARGER

FEATURES

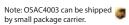
- (3) AC outlets
- (1) USB-A & (1) USB-C
- · Comes with C-Clamp mounting brackets
- Daisy chainable
- · Wireless phone charger on top of module

Power Module & Wireless Charger OSAC4003

7½"W x 3"D x 4%6"H List: \$560.00



WH White













NEW! OS POWER MODULE

FEATURES

- (2) AC outlets
- (1) USB-A & (1) USB-C
- · Comes with C-Clamp mounting brackets



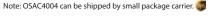


55/8"W x 213/16"D x 33/8"H List: \$460.00



BK Black

WH White









NEW! OS POWER STRIP

Power Strip OSAC4005

14%"W x 1%"D x 113/16"H List: \$470.00



FEATURES

• (6) AC outlets

Daisy Chainable!

Daisy chainable with OSAC4003 & OSAC4004


Includes C-Clamp & Mounting Brackets

(2) AC Outlets

USB Ports

- · Silver finish only
- · Includes undermounting brackets





Note: OSAC4005 can be shipped by small package carrier.

CENTER DRAWER


Black Center Drawer CDR1

211/4"W x 161/4"D x 2"H List: \$143.00



BK Black

Note: Center drawer is not compatible with Unite Leg Bases, Height Adjustable Leg Bases & Beveled Leg Bases.



FEATURES

- Ball-bearing suspension
- Built-in pencil tray
- Very low profile design, yet handy and functional
- Optional drawer kit for many different work surfaces.
- Keep your accessories organized well and at an arm's length away
- Attaches to most work surfaces easily; assembly required

Note: CDR1 can be shipped by small package carrier.





KEYBOARD SYSTEMS









A Slide-Out **Keyboard System** OSF500

Keyboard Tray: 20"W x 11"D Mouse Tray: 7½"W x 8½"D List: \$189.00

C Lift & Lock w/Tear Drop OSF710

Keyboard Tray: 20"W x 11"D Mouse Tray: 7½"W x 8½"D List: \$395.00

B Spring Assist System OSF600

Keyboard Tray: 20"W x 11"D Mouse Tray: 71/2"W x 81/2"D List: \$277.00

D Lift & Lock System w/Slide-Out & Swivel OSF800

Keyboard Tray: 201/2"W x 11"D Mouse Tray: 71/4"W x 8"D List: \$496.00

FEATURES

- Includes MDF keyboard & mouse tray with a molded PU palm rest for keyboard systems A, B & D; gel palm rest available for C
- Slides will lock into fully extended position to prevent keyboard tray from moving during use
- MDF mouse tray that swivels right and left
- 21" track available with keyboard systems B, C & D

Note: All keyboard systems can be shipped by small package carrier.



BK Black

KEYBOARD SYSTEMS - FOR STANDUP DESKS

Keyboard System w/Nano Arm OSF6500

Keyboard Tray: 28"W x 6¾"D Mouse Tray: 71/2"W x 81/2"D List: \$586.00











NEW! ALECO® STRIP DOORS

Designed for quick installation and ease of use, ALECO° strip doors are cost-effective passable barrier solutions

- · Help reduce energy costs
- Prevent contamination
- Improve environmental control
- Promote better workflows for increased employee safety





MAXBULLET[®] ANGLE **ALUMINUM**

MAXBULLET HTP° POLYMER





CLEAR-FLEX° II SMOOTH STRIP DOOR KITS

Clear strips for maximum visibility

Mounts above or within doorways Indoor / outdoor use, temperatures -10°F to 150°F

	<u>Size</u>		
MODEL	(W X H)	HARDWARE INCLUDED	<u>LIST</u>
440210	3' x 7'	MaxBullet Angle Aluminum	\$695.00
443911	6' x 7'	MaxBullet Angle Aluminum	\$1,355.00
455224	3' x 7'	MaxBullet HTP (polymer)	\$495.00
455410	6' x 7'	MaxBullet HTP (polymer)	\$925.00

FOR USE IN AREAS SUCH AS:

- · Pedestrian Walkways
- Manufacturing Plants
- · Research Facilities
- Restaurants
- · Medical Facilities
- · Loading Docks



SCRATCH-GUARD® STRIP DOOR KITS

Designed for heavy-duty traffic

Mounts above or within doorways Indoor / outdoor use, temperatures -10°F to 150°F

	<u>Size</u>		
MODEL	(W X H)	HARDWARE INCLUDED	<u>LIST</u>
442049	3' x 7'	MaxBullet Angle Aluminum	\$745.00
440555	6' x 7'	MaxBullet Angle Aluminum	\$1,395.00
456489	3' x 7'	MaxBullet HTP (polymer)	\$505.00
455930	6' x 7'	MaxBullet HTP (polymer)	\$565.00

FOR USE IN AREAS SUCH AS:

- Warehouses
- · High Traffic Forklift Entryways
- · Loading Docks
- Fulfillment and **Distribution Centers**



CLEAR-FLEX® II ANTI-STATIC STRIP DOOR KITS

Designed to reduce static in controlled areas

Mounts above or within doorways Indoor / outdoor use, temperatures -10°F to 150°F

MODEL	<u>Size</u> (W X H)	HARDWARE INCLUDED	LIST
440032	3' x 7'	MaxBullet Angle Aluminum	\$705.00
440218	6' x 7'	MaxBullet Angle Aluminum	\$1,395.00
455151	3' x 7'	MaxBullet HTP (polymer)	\$495.00
455458	6' x 7'	MaxBullet HTP (polymer)	\$905.00

FOR USE IN AREAS SUCH AS:

- Data Centers
- Electronic Component **Assembly Locations**
- · Clean Rooms
- · Laboratory Facilities







EVERLIFE® CARPET CHAIR MATS FEATURE ANCHORBAR® CLEATS

Easy to handle. Gentle on Carpets and Hands. No sharp spikes.



EVERLIFE° CHAIR MAT FOR LOW PILE CARPET

For use on loop/Berber style carpet up to 3/8" thick (including padding). Crystal ramped edge. Limited Lifetime "No Crack Mat" Warranty.

<u>SKU</u>	Size (WxL)	<u>Style</u>	<u>Lip (WxL)</u>	<u>Unit</u> Pric	<u>:e</u>
LP3648NC	36" x 48"	Lip	20" x 10"	EA \$115.0	0
LP4553AC	45" x 53"	Lip	25" x 12"	EA \$140.0	0
E4860RAC	46" x 60"	Rectangle	No Lip	EA \$245.0	0



EVERLIFE° CHAIR MAT FOR MEDIUM PILE CARPET

For everyday office use on carpet up to 3/4" thick (including padding). Limited Lifetime "No Crack Mat" Warranty.

<u>SKU</u>	Size (WxL)	<u>Style</u>	<u>Lip (WxL)</u>	<u>Unit</u>	<u>Price</u>
CRYSTAL EDG	E - Smooth,	finished edge	of superb clarity		
ST3648NBVC	36" x 48"	Lip	20" x 10"	EA	\$165.00
ST4553ABVC	45" x 53"	Lip	25" x 12"	EA	\$185.00
ST4860RRVC	46" x 60"	Rectangle	Nolin	FΑ	\$275.00

BEVELED EDGE - Ramped edge for smooth transition on/off mat **ST4553RBVC** 45" x 53" Rectangle No Lip EA \$260.00





<u>SKU</u>

EVERLIFE® CHAIR MAT FOR HARD FLOORS

Designed to preserve and protect the beauty of laminate, wood, tile and other hard flooring. Straight edge.

FOR LIGHT USE	- 1-YEAR LIMI	TED "NO CRACK	MAT" WARRAI	NTY	
HF3648SE	36" x 48"	Lip	20" x 10"	EA	\$160.00
FOR INTENSIVE	USE - LIMITED	LIFETIME "NO	CRACK MAT" W	/ARR	ANTY

Style

HF4553RC 45" x 53" Rectangle No Lip EA \$230.00 HF4860RC 46" x 60" Rectangle No Lip EA \$260.00

Ask About Our Custom Size Mats!

Lip (WxL)



EVERLIFE®

Extend the life of your flooring by protecting against scuffs, scrapes, and chair caster wear.

An essential addition to your workspace, EverLife® chair mats provide a smooth surface that reduces stress on your legs and back by increasing the mobility of your rolling office chair.

EverLife® chair mats are GREENGUARD Gold Certified for low chemical emissions to promote a healthier indoor workspace.

Made in USA



PROTECT FLOORS FROM WEAR AND TEAR

UNPROTECTED FLOORS





EVERLIFE® WORKSTATION CHAIR MATS

The contoured design of the workstation chair mat is ideal for L, U and corner style desks.





WORKSTATION CHAIR MAT FOR MEDIUM PILE CARPET

For everyday office use on carpet up to 3/4" thick (including padding). Straight edge. Limited Lifetime "No Crack Mat" Warranty.

<u>SKU</u>	Size (WxL)	<u>Style</u>	<u>Lip (WxL)</u>	Unit Price
QSST5460ABVC	54" x 60"	Workstation	20" x 12"	EA \$415.00
OSST6660ABVC	66" x 60"	Workstation	20" x 12"	EA \$485.00



Price

<u>Unit</u>

WORKSTATION CHAIR MAT FOR HARD FLOORS

Designed to preserve and protect the beauty of laminate, wood, tile and other hard flooring. Straight Edge. Limited Lifetime "No Crack Mat" Warranty.

<u>SKU</u>	Size (WxL)	<u>Style</u>	<u>Lip (WxL)</u>	<u>Unit</u>	<u>Price</u>
QSHF5460WS	54" x 60"	Workstation	20" x 12"	EA \$3	395.00
QSHF6660WS	66" x 60"	Workstation	20" x 12"	EA \$4	415.00

Note: Chair mats can be shipped by a small package carrier.



QS = QUICKSHIP



Size (WxL)





TRENDSETTER® CARPET CHAIR MATS FEATURE ANCHORBAR° CLEATS

Easy to handle. Gentle on Carpets and Hands. No sharp spikes.



TRENDSETTER® DESIGNER CHAIR MATS

Transform your space with the beauty of a designer chair mat. TrendSetter® chair mats provide premium floor protection for carpet or hard floor surfaces such as wood, tile and laminate.

Enjoy a smooth rolling surface for increased mobility and ergonomic comfort while protecting your floors from scuffs, scrapes, and chair caster wear.

TrendSetter® vinyl chair mats are crafted with a durable laminated top layer for a lasting appearance.

Made in the USA.







TRENDSETTER° FOR MEDIUM PILE CARPET

Add beauty to your workspace while protecting your medium pile carpet (up to 3/4" thick including padding) from wear and tear. Straight edge. Limited Lifetime "No Crack Mat" Warranty.

<u>SKU</u>	Size (WxL)	<u>Style</u>	<u>Pattern</u>	<u>Unit</u>	<u>Price</u>
QSMP3648TSPT	36" x 48"	Rectangle	Pewter	EA	\$225.00
QSMP3648TSDW	36" x 48"	Rectangle	Driftwood	EA	\$225.00
QSMP3648TSDC	36" x 48"	Rectangle	Dark Cherry	EA	\$225.00

INSTANTLY ADD STYLE TO YOUR WORKSPACE







TRENDSETTER° FOR HARD FLOORS

Add beauty to your workspace while protecting laminate, wood, tile and other hard flooring. Straight edge. 1-Year Limited "No Crack Mat" Warranty.

<u>SKU</u>	Size (WxL)	<u>Style</u>	<u>Pattern</u>	<u>Unit</u>	<u>Price</u>
QSHF3648TSPT	36" x 48"	Rectangle	Pewter	EA	\$175.00
QSHF3648TSDW	36" x 48"	Rectangle	Driftwood	EA	\$175.00
OSHF3648TSDC	36" x 48"	Rectangle	Dark Cherry	FA	\$175.00

ADD BEAUTY TO YOUR WORKPLACE OR YOUR HOME OFFICE



QS = QUICKSHIP

Note: Chair mats can be shipped by a small package carrier.











SPECIAL ORDER OFFICE FURNITURE



The following vendors covering various industries offer special order products with a plethora of style, fabric and finish choices. Fully furnish offices, classrooms, and multi-purpose rooms, designing a highly customized space. Contact your sales representative for exact timing and details. Lead times can vary greatly, and prices are subject to change.







Metal Outdoor Furniture



Laminate & Veneer Desks



Laminate Desks & Components



Educational Lab Furniture





Mobile Dividers & Panels



Fire-Resistant Storage Files

SO = SPECIAL ORDER

We have placed the **SO** prefix before model numbers that are special order items. Please note that lead times on special order items can vary greatly.

QS = QUICKSHIP

We have placed the QS prefix before model numbers that are quickship items. Delivery time is approximately 1-3 weeks.



PARK

A 6' Standard Expanded Metal Bench w/Back SOB6WBP

Overall: 72"W x 24"D x 32½"H Weight: 150 lbs.

E 32 Gallon Receptacle w/Spun Metal Lid & Liner SO32EXPLNSML

> Overall: 23½"Dia x 28¾"H Weight: 70 lbs.

B 6' Standard Expanded Metal Backless Bench SOB6XPP

Overall: 72"W x $11\frac{1}{2}$ "D x $18\frac{1}{8}$ "H Weight: 76 lbs.

C 46" Square Expanded Metal Table SOT46SQP

Overall: 80"W x 80"D x 29½"H Weight: 265 lbs.

Leisure Craft HOLDINGS, LLC™

D 72" Square Expanded Metal Picnic Table SOT6XPP

Overall: 72"W x 62"D x 29%"H Weight: 210 lbs.





F 46" Round Expanded Metal Table SOT46ROP

Overall: 81"W x 81"D x 29¼"H Weight: 255 lbs.

MAKE IT PERSONAL Customize your trash receptacle with a personal logo or words cut into the steel Please call us for a quote on customization.

SO = SPECIAL ORDER

Some items in this collection come ready-to-assemble.



Always stylish, comfortable and effortlessly adaptable, Canvas Laminate enlivens corporate environments with refined aesthetics, born from an appealing mix of materials, finishes, and components. With an enhanced selection of multidimensional components, the creation of an ultra-functional workspace is limited only by your imagination. Create your ideal office today!



CANVAS & GESSO EDGE OPTIONS

Choose from 4 Edge options.



CANVAS & GESSO PULL OPTIONS

Choose from 13 Pull options.



CANVAS LAMINATE OPTIONS - TFL OR HPL TOPS





A foundational suite of casegoods primed to evolve with your needs. Gesso allows you to combine luxurious veneers, top grade laminates, and other materials to create stylish, reconfigurable work spaces and storage options. An inspiring selection of premium and unexpected details allows you to go a level above in your design.









GESSO FINISH OPTIONS - VENEER OR HPL TOPS





CONFERENCE TABLES

Any Size, Any Shape, Any Profile, Any Thickness & Any Base



CANDEX CUSTOM CORP.

5 PROFILES - 3 THICKNESSES







3MM5 (3 Millimeter - 15%" Fluted Edge)



3MM4 (3 Millimeter - 2" Scalloped Edge)

5 TABLE BASES



SOCANDEX7


Total List: \$7,716.00 Includes: 4' x 16' x 2" Top, (2) PB1, (3) CL5 Excludes Seating *Boat Top Made in 2 Piece Top

THE COMPLETE OFFICE Have CANDEX Build Your COMPLETE OFFICE





Top View



COFFEE / KITCHENETTE



Kitchen Base Unit **SO399KT** 90"W x 24"D x 36"H List: \$2,406.00 Note: Fridge not included.



Coffee Counter SO22330 30"W x 15"D x 30"H List: \$1,356.00

The Complete Office - 23-Person Office In A 40'Ft X 40' Ft (1,600 Sq. Ft Area)

- 1. Reception (See this Page for Details)
- 2. Showroom Area (See Pg. 246 for Details)
- 3. Storage / Lateral (See Pg. 246 for Details)
- 4. Work Surface Tops (See Pg. 247 for Details)
- 5. Coffee / Kitchenette (See this Page for Details)
- 6. Sorter / Storage (See Pg. 246 for Details)
- 7. Executive Offices (See Pg. 247 for Details)
- 8. Conference Room (See Pg. 244 for Details)
- 9. Buffet Credenza (See Pg. 246 for Details)

RECEPTION DESK

Also Available With 191 Pedestal



1679190

Candex Provides Many Customizable Options - Please Call For Details



6003190



SO3MM1679190 Reception Desk - B/B/FL (L or R)

w/Insert Cubbies

SO6003190 Single Pedestal Reception Return - B/B/F 48"W x 24"D x 42"H \$1,590.00

72"W x 30"D x 42"H \$3,888.00



Available In Any Of Candex's 34 Color Options Including 2-Tone & Edge Treatment Options At No Extra Charge

COMPONENT SERIES

42"High - Showroom/Storage/Workstation











\$969.00

Note: All drawers in this series are made in ½" white laminate including the bottom (solid bottom) so they can withhold heavy weight.

SO3MM1TOP10842	Top
SO3MM1671	Base
SO3MM1670	Base

SO3MM1673

Base Unit (Open Compartments+2 Doors) 36"W x 24"D x 41"H Base Unit (4-Drwr Top+2-Drwr Bottom) Credenza (2-Door+8-Drwrs)

\$882.00 108"W x 42"D x 1"H \$1,614.00 36"W x 24"D x 41"H \$2,349.00 72"W x 20"D x 36"H \$3,156.00

Includes: 3MM1TOP10842, 3MM1670 (2), 3MM1671



LATERAL FILES/CREDENZAS/STORAGE

** All 1" Thick units come with adjustable glides

* All tall storage units come with matching back %" thick

2 Drawer Lateral/Storage w/Locks - 29"H

		2MMP	3MM1
SO 250	72"W x 20"D	\$1,749.00	\$2,124.00
SO 263	72"W x 24"D	\$1,920.00	\$2,295.00





Sorter/Storage

2 Door Storage

Sorter

*Desk Shelf w/24" Fixed Shelf (Bottom)

SO3MM1555 36"W x 20"D x 29"H

SO5777 \$3,117.00 66"W x 15"D x 30"H SOSH10966 66"W x 30"D x 29"H \$1,212.00

SO3MM1538 36"W x 12"D x 36"H \$1,902.00





(1" Material)**	2MMP	3MM1
SO 5866	20"D x 65"H	\$1,953.00	\$2,145.00
SO 5867	24"D x 65"H	\$2,091.00	\$2,295.00
SO 5868	20"D x 72"H	\$2,049.00	\$2,244.00
SO 5869	24"D x 72"H	\$2,196.00	\$2,382.00

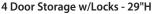


4 Drawer Lateral - 29"H

SO 25050	72"W x 20"D	\$1,926.00	\$2,304.00
SO 25053	72"W x 24"D	\$2,136.00	\$2,451.00

2MMP

3MM1



	,	2MMP	3MM1
SO 255	72"W x 20"D	\$1,575.00	\$1,953.00
SO 244	72"W x 24"D	\$1,770.00	\$2,196.00



*2 Door Storage w/Locks - 72"H (1" MATERIAL) **

Three adjustable shelves & one fixed shelf w/locks

Tillee dajastas	Three dayastable sherves a one fixed shell whocks				
		2MMP	3MM1		
SO5832	36"W x 20"D	\$1,461.00	\$1,653.00		
SO583224	36"W x 24"D	\$1,677.00	\$1,803.00		



Storage Credenza B/F/F-Door-B/B/FL - 29"H

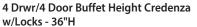
		ZIVIVIP	31/11/11
SO 298	72"W x 20"D	\$1,992.00	\$2,472.00
SO 29824	72"W x 24"D	\$1,992.00	\$2,472.00



*2 Drawer Lateral, 2 Door Storage w/Locks - 72"H

(1" Material) **

I wo adjustable shelves & one fixed shelf					
		2MMP	3MM1		
50 5830	36"W x 20"D	\$2,118.00	\$2,316.00		
SO583024	36"W x 24"D	\$2,265.00	\$2,463.00		



		2MMP	3MM1
SO 397	72"W x 20"D	\$2,568.00	\$3,135.00
SO 398	72"W x 24"D	\$2,814.00	\$3,462.00







NEW! EXECUTIVE OFFICES

Executive Office - Shown Above

		3MM1/2	3MM3/4/5
SO3258M	Desk w/Combo Lateral	\$2,100.00	\$2,376.00
SOTOP	Eagle-Shaped Top	\$759.00	\$1,386.00
SOTL	Half Panel Leg	\$255.00	\$255.00
SOPLB	Beveled Leg Base	\$588.00	\$588.00
SO5732NYX	Desk Hutch w/Doors	\$3,030.00	\$3,237.00
SO5760FD	Hutch w/Overhang	\$1,761.00	\$1,851.00
SOCNC	Sorter	\$120.00	\$120.00
SO5868FF	Wardrobe/Storage	\$2,244.00	\$2,340.00
TOTAL LIST:		\$10,977.00	\$12,273.00















SONYBL544 List: \$2,877.00



SOBL306 List: \$1,251.00



SONY3M190 List: \$1,020.00

WORK SURFACE TOPS

Select Any Of These Work Surfaces With The Adjacent Table Bases (Legs) To Create Your Own Workstation



Candex 3MM1 Finishes

All Are Available In All Of Our 34 Colors Including 2-Tone And Edge Treatment At **NO EXTRA CHARGE**

> Candex Provides Many Customizable Options - Please Call For Details

TEACHER'S METAL LEG DESKS

CANDEX

FEATURES

- · All laminated wood desk tops with black metal legs. Tops feature rounded corner edges for comfort and safety
- Desk top features a 6" rear overhang for easy student conferencing



A Teacher's Double 3/4 Pedestal Desk SO210TERC

72"W x 30"D x 29"H List: \$1,485.00 Teacher's Double 3/4 Pedestal Desk SO200TERC

60"W x 30"D x 29"H List: \$1,395.00



B Teacher's Single 3/4 Pedestal Desk SO245TERC

48"W x 30"D x 29"H List: \$1,080.00 Teacher's Single 3/4 Pedestal Desk SO240TERC

43"W x 24"D x 29"H List: \$981.00



(230) Light Oak (405) w/Black



(891) Gray Granite (405) w/Black

SO = SPECIAL ORDER

34 Desk Top Finishes Available By Special Order At <u>No Extra Charge</u>

4000 SERIES ACTIVITY TABLES

All products include 10-year warranty

24" x 36"

With unique configurations available in 25 sizes and shapes, these activity tables support a collaborative environment for home, classrooms, training, work, or mail rooms. Available starting at just 24"D. Please call your sales rep for details & lead times.

RECTANGULAR TOP SIZES

SO482436

List: \$520.00		
SO482448 List: \$561.00	24" x 48"	
SO482472 List: \$769.00	24" x 72"	
SO483048 List: \$581.00	30" x 48"	
SO483060 List: \$706.00	30" x 60"	
SO483072 List: \$790.00	30" x 72"	
SO483636 List: \$561.00	36" x 36"	
SO483660 List: \$728.00	36" x 60"	
SO483672 List: \$811.00	36" x 72"	

MISC. TOP SIZES

SO4842R 42"Dia.
Round
List: \$696.00

SO4848R 48"Dia.
Round
List: \$854.00

SO4860R 60"Dia.
Round
List: \$1,129.00

SO484848 48" x 48"
Square

List: \$854.00 **SO48KID72** 48" x 72" Kidney List: \$1,404.00

SO48TRAP60 30" x 60" Trapezoid

List: \$814.00

*Additional Sizes & Laminate Options Available.



FEATURES

- All finishes include black edge banding as shown in image
- Lower legs are chrome
- Standard tubular steel legs let you adjust top height from 22" to 30" in one-inch increments
- Sturdy 11/8" thick table tops
- Table edges cushioned with protective t-mold banding

Medium Oak Fusion Carmel
Maple Sagawood

Laminate Tops



upper Frame

Silver Mist Char Black

PET IVIIST CHAI DIACK



CLASSIC SERIES™ CHAIR DESKS

VIRCO

All products include 10-year warranty

Choose from a space-saving tablet arm model or traditional chair desk with a larger work surface. Each model is equipped with a durable high-pressure laminate work surface, under seat steel rod book rack, and stout 1½ " tubular steel frame for strength. Additional finish and color options are available. *Please call your sales rep for details & lead times*.



785 SERIES™ STUDENT DESKS

All products include 10-year warranty

Adjustable height, open-front student desks feature a tubular steel frame and built-in plastic book box.

 ${\it Please\ call\ your\ sales\ rep\ for\ details\ \&\ lead\ times.}\quad {\it *Additional\ Color\ Options\ Available}.$

Open-Front Student Desk **SO**785

24"W x 18"D x 23-31"H List: \$369.00

Note: Priced per desk, sold (2) per carton.









3000 SERIES™ STACK CHAIRS & CHAIR DESKS

All products include 10-year warranty

Virco's 3000 Series chair and chair desk models resist stains and scratches, and are also remarkably chip-resistant. Their easily-cleaned hard plastic surfaces retain a bright, fresh look year after year. Please call your sales rep for details & lead times.



18¾"W x 21½"D x 30½"H List: \$405.00

C Student Chair 14" Seat Height **SO3014**

> 16½"W x 17¼"D x 25¾"H List: \$369.00

E Chair Desk **SO3400BRM**

> 223/4"W x 353/4"D x 295/8"H Top Surface: 18" x 24" List: \$903.00

Note: All chairs & chair desks priced per each.

B Student Chair 16" Seat Height **SO**3016 161/2"W x 195%"D x 277%"H List: \$395.00

D Student Chair 12" Seat Height **SO3012**

> 14%"W x 15"D x 201/2"H List: \$369.00

F Tablet-Arm Chair Desk **SO3700BRM**

> 18¾"W x 31"D x 30½"H Top Surface: 141/2" x 20" x 28" List: \$887.00



QuickShip 3000 Series Seat Colors



QS = QUICKSHIP

Special Order 3000 Series Seat Colors









SO = SPECIAL ORDER

Desk Surfaces









Gray Nebula

Desk Frame

Chrome





ZUMA SERIES STACK CHAIRS & STUDENT DESKS

All products include 10-year warranty

The Zuma Series bridges the gap with seating that offers ergonomic support, playful style and durable construction. Student desks come with an adjustable 22"-34" high work surface, these stylish desks are available with nylon-base glides. Please call your sales rep for details & lead times.

A Student Chair 18" Seat Height **SOZU418**

> 203/8"W x 207/8"D x 321/4"H List: \$432.00

D Student Chair 10" Seat Height **SOZU410**

151/4"W x 133/4"D x 201/8"H List: \$371.00

B Student Chair 15" Seat Height SOZU415

> 17%"W x 161/2"D x 267%"H List: \$393.00

E Adjustable Height **Student Desk** SOZADJ2026M

> 24%"W x 18%"D x 22-34"H Top Surface: 20" x 26%" List: \$742.00

C Student Chair 13" Seat Height **SOZU413** 15%"W x 14%"D x 231/4"H

List: \$371.00

Desk Surfaces Medium Oak Maple Desk Frame

Silver Mist Char Black

*Additional Desk Options Available.

Zuma Series Chair Seat Colors

Note: All chairs & desks priced per each.





















CLASSIC SERIES™ STACK CHAIRS

All products include 10-year warranty

Classic student chairs are constructed from highly durable, long-lasting, injection-molded polyethylene featuring a tubular steel frame with one-piece molded polyethylene shell. Available in five varied sizes.

Please call your sales rep for details & lead times.



A Student Chair 18" Seat Height SO9018

18¾"W x 21½"D x 30%"H List: \$207.00

B Student Chair 16" Seat Height SO9016

16¾"W x 19½"D x 27"H List: \$198.00

C Student Chair 14" Seat Height SO9014

14%"W x 17%"D x 22%"H List: \$174.00

D Student Chair 12" Seat Height SO9012

14%"W x 15"D x 20%"H List: \$174.00

E Student Chair 10" Seat Height SO9010

14%"W x 15"D x 18%"H List: \$174.00



Classic Series™ Chair Seat Colors



(9018 Only)







Cobalt Blue Red

QuickShip & Special Order Color Options Available - Please Call For Details

Note: All chairs priced per chair, but sold (4) per carton.

ZUMA SERIES FLOOR ROCKER

All products include 10-year warranty

For some students and tasks, sitting low to the ground may be just what is needed to create a comfortable and effective learning environment. Sturdy and safe, Floor Rockers feature subtle back and forth motion, offering an ergonomic alternative for floor seating. *Please call your sales rep for details & lead times.*

A FULL-SIZE Floor Rocker (5th Grade to Adult) SOZFLROCK18

18"W x 22½"D x 19½"H List: \$432.00 B JUNIOR
Floor Rocker
(K to 4th Grade)
SOZFLROCK15
16"W x 21"D x 17%

SOZFLROCK15 16"W x 21"D x 171/4"H List: \$393.00





Zuma Series Chair Seat Colors





EDUCATIONAL LAB FURNITURE

Perpetulab Wooden Leg Tables

These tables are built for years of dependable service. Legs and aprons are constructed of solid red oak. They are finished with a chemical resistant, earthfriendly UV finish. Aprons are constructed of solid red oak and are 13/16"D x 41/2"H with heavy-duty 13-gauge steel corner braces.



21/4" square solid oak legs, with 5/16" hanger bolts installed, are attached to apron with nuts and washers supplied. All tables are equipped with non-skid adjustable glides for precise leveling and for prevention of rocking on uneven floors. Tables are supplied with black rubber leg boots which offer protection against scuffing and chemical spills. Weight capacity of 500 lbs. (Shipped KD with tops attached)

QSP710LBBK30N OSP7102BK30N
QSP7106K30N
QSP720LBBK30N QSP7202BK30N
QSP7206K30N OSP7206M30N
QSP760LBBK30N
QSP7602BK30N QSP7606K30N

Oak/Plastic Laminate Top
Oak/ChemGuard Top
Oak/Solid Epoxy Top
Oak/Plastic Laminate Top
Oak/ChemGuard Top
Oak/Solid Epoxy Top
Maple/Solid Epoxy Top
Oak/Plastic Laminate Top
Oak/ChemGuard Top
Oak/Solid Epoxy Top

48"W x 24"D x 301/4"H
48"W x 24"D x 301/4"H
48"W x 24"D x 30"H
54"W x 24"D x 301/4"H
54"W x 24"D x 301/4"H
54"W x 24"D x 30"H
54"W x 24"D x 30"H
60"W x 24"D x 301/4"H
60"W x 24"D x 301/4"H
60"W x 24"D x 30"H

Fab-Lab Workbench

Perfect for Makerspaces and Fab-Labs. It can be adjusted in height from 271/4"H to 351/4"H to underside of the top (overall height varies with top thickness). Add the optional 3" locking casters and you'll add another 31/4"H. The legs are 14-gauge steel and have 14-gauge stringers for strength and stability. The





31/4"H

steel base is finished with a gray baked enamel finish. The static weight capacity is 1500 lbs. without casters and 1200 lbs. with casters added. Need storage? Add the 14-gauge 12"D shelf. Choose from a 1¾ thick maple work surface or the 1½" thick ShopTop.

Top: Maple	6
Top: ShopTop	60'
Top: Maple	7
Top: ShopTop	72'
Top: Maple	9
Top: ShopTop	96'
18 Gauge Shelf - 60"	
18 Gauge Shelf - 72"	
18 Gauge Shelf - 96"	
Heavy Duty Casters (Se	t of 4)
	Top: ShopTop Top: Maple Top: ShopTop Top: Maple Top: ShopTop 18 Gauge Shelf - 60" 18 Gauge Shelf - 72" 18 Gauge Shelf - 96"

60"W x 30"D x 37"H 60"W x 30"D x 36¾"H 72"W x 30"D x 37"H 72"W x 30"D x 36¾"H 96"W x 30"D x 37"H 96"W x 30"D x 363/4"H 60"W x 12"D 50' 72" 72"W x 12"D 96" 96"W x 12"D

Forward Vision™

This popular workstation allows four students to work at a single station while all are facing the teacher. The unique design leaves enough room to store four stools (not included) under the workstation. Sink units come with two combination cold water/gas fixtures. It comes with two GFI electrical outlets, and ample storage. The



door cabinet comes with two adjustable shelves. The station is finished with a chemical resistant, earth-friendly UV finish. 2946K only comes with doors, lock included.

QS2946K Solid Epoxy Top 96"W x 50"D x 36"H

Forum Two-Station Workbench

Base consists of a single-faced heavy gauge unit, welded and riveted throughout. The unit provides six locker openings (12"W x 21"D x 15"H). Vented doors have spring loaded hinges, padlock hasp, and knockout plug for cylinder locks. Top is constructed of 21/4" maple. Available with or without vises. Gray (WB60) or black (WB6BL) for base unit.



SOWB60V	Two-Station/0 Vises (Gray)	64"W x 28"D x 331/4"H
SOWB61V	Two-Station/1 Vise (Gray)	64"W x 28"D x 331/4"H
SOWB62V	Two-Station/2 Vises (Gray)	64"W x 28"D x 331/4"H
SOWB6BL0V	Two-Station/0 Vises (Black)	64"W x 28"D x 331/4"H
SOWB6BL1V	Two-Station/1 Vise (Black)	64"W x 28"D x 331/4"H
SOWB6BL2V	Two-Station/2 Vises (Black)	64"W x 28"D x 331/4"H



Kinetic 5' Instructor Desk

Complete demonstration constructed of solid oak hardwood and oak veneers. It is finished with a chemical resistant, earth-friendly UV finish. Included are four drawers (three small, one file), and a large cupboard. The drawers are expertly crafted from the finest materials with dovetail joinery throughout. Drawers run on epoxy coated steel glides with nylon bearings for smooth operation. All units come

with a GFI protected AC duplex receptacle. Unit comes with combination cold water/gas fixture, and polypropylene trap. Comes standard with pull out writing board, support rod with crossbar, rubber base molding and locks for cupboard and all drawers.

QS1216KL Solid Epoxy Top 60"W x 30"D x 36"H

DIVERSIFIED



AVENUU A-FRAME TABLES

FEATURES

- Bring an element of style to any space with this customizable and extremely versatile table
- Available in three widths (48"W, 60"W & 72"W), three depths (36"D, 42"D & 48"D), and four height variations (BB = 3034"H or 3634"H; Laminate = 301/4"H or 361/4"H) in two frame colors combined with numerous top options providing over 3,000 combinations
- Heavy-gauge metal frame with full tube leg construction & dual-cross top supports
- Includes 4" industrial casters & 3mm PVC edge banding that creates a durable, seamless edge





STEEL INDUSTRIAL STOOLS

(B) Black

FEATURES

Steel Stools are heavy-duty units that are welded and have a 14" seat which includes a recessed, tempered Masonite panel overlay

(S) Silver

Chroma Steel Stools come in a variety of different colors featuring Lotz Armor Edge™ laminate seats attached to a fully welded frame, the stools are virtually indestructible and the strongest on the market

A 18"H Steel Stool **SOS18**

SOS24 14"D x 18"H 14"D x 24"H

Note: Steel stools only available in gray.

B 18"H Chroma **Black Steel Stool** SOSTL7186AH5 14"D x 18"H

24"H Chroma **Black Steel Stool** SOSTL7186AL5 14"D x 24"H

24"H Steel Stool

Note: Chroma Stool seat colors are for Chroma Stools only.





MOBILE SCREENFLEX STANDARD ROOM DIVIDERS



Our best-selling divider provides the flexibility to divide rooms, display material, and absorb sound. With tackable panels and exceptional stability, the Standard divider is the solution for your room dividing needs. The dividers arrive fully assembled and roll on caster wheels into position. Choose from 5 heights and 6 lengths to meet your needs. Room dividers are available in a vinyl or fabric covering. The designer fabrics are treated with fabric protection to resist dirt and stains. Manufacturer's Lifetime Warranty.

	Commercial Edition Dividers - Specify Color Code When Ordering				
Length Height					
Length	4'-0"	5'-0"	6'-0"	6'-8"	7'-4"
5'-9"	QSCFSL403	QSCFSL503	QSCFSL603	QSCFSL683	QSCFSL743
	\$1,413.00	\$1,526.00	\$1,668.00	\$1,853.00	\$2,068.00
9'-5"	QSCFSL405	QSCFSL505	QSCFSL605	QSCFSL685	QSCFSL745
	\$1,812.00	\$1,953.00	\$2,139.00	\$2,338.00	\$2,580.00
13'-1"	QSCFSL407	QSCFSL507	QSCFSL607	QSCFSL687	QSCFSL747
	\$2,210.00	\$2,380.00	\$2,594.00	\$2,836.00	\$3,106.00
16'-9"	QSCFSL409	QSCFSL509	QSCFSL609	QSCFSL689	QSCFSL749
	\$2,607.00	\$2,808.00	\$3,049.00	\$3,320.00	\$3,619.00
20'-5"	QSCFSL4011	QSCFSL5011	QSCFSL6011	QSCFSL6811	QSCFSL7411
	\$3,004.00	\$3,263.00	\$3,518.00	\$3,817.00	\$4,144.00
24'-1"	QSCFSL4013	QSCFSL5013	QSCFSL6013	QSCFSL6813	QSCFSL7413
	\$3,406.00	\$3,675.00	\$3,975.00	\$4,303.00	\$4,658.00



Multi-Unit Connector Option - #GL - \$53.00 Hanging Dry Erase Marker Board Option - #MBF - \$156.00



Heavy-Duty Units Available - Please Call For Details QS = QUICKSHIP





SCREENFLEX OFFICEFLEX PRE-CONFIGURED CUBICLES



Quickly enhance the privacy in your office workspace with Officeflex Cubicles. These lightweight cubicle panels arrive pre-configured in three different options – Corner, to add privacy on two sides; Single for one workstation; and Double, for two work stations side by side or facing each other – to help customize your space to your business needs. These panels are designed with sound-absorbing properties to minimize noise distractions and can help increase productivity. For small businesses, call centers, insurance agencies, or any other facility needing modern and tackable workstations, Officeflex offers a cost-effective solution.

FEATURES

- Panel size is 6'W x 6'H
- Lightweight yet sturdy, black aluminum frame
- Optional window customization
- Available in Corner, Single and Double configurations
- Tackable fabric options for display purposes
- Easy, no tool assembly

Configuration Type	List Price
Corner	\$1,790.00
Single	\$2,645.00
Double	\$4,355.00

Upholstery Colors



Note: Freight charges may apply.



















UL 1-Hour Class. Products undergo exhaustive testing procedures passing fire hazard tests which expose the file to temperatures of 1700 degrees for one hour resulting in the internal temperature not exceeding 350 degrees. File folders not included. Manufacturer limited lifetime warranty. Free After-Fire Replacement Guarantee.



Available in Standard Finish: OSParchment

A 4 Drawer File - Letter/Legal OS43122C*

313/16"W x 221/8"D x 523/4"H Weight: 794 lbs. List: \$8,575.00

B 4 Drawer File - Letter/Legal QS43822C*

371/2"W x 221/8"D x 523/4"H Weight: 907 lbs. List: \$10,235.00

C 4 Drawer File - Letter/Legal QS44422C*

441/2"W x 221/8"D x 523/4"H Weight: 1,019 lbs. List: \$12,300.00

Note: 2 & 3 drawer files also available.

OS = OUICKSHIP







Need Help With The Heavy Lifting? - FireKing White Glove Delivery Service Please Call Your Local Sales Rep For Details!

UL 1-HOUR VERTICAL FILES

Please Note: Orders Over 550 lbs. Have Separate Drop Ship Freight Charge.

UL-1 Hour Class 350 Fire Rating. While the main focus of FireKing®'s classic vertical filing cabinets is their fire rated design, they are also attractive and functional, making them an ideal asset to your home or business. This design makes each drawer a separate insulated container. FireKing® offers an asbestos-free, dry insulation. Product is equipped with UL listed high-security Medeco® locks. Manufacturer's limited lifetime warranty. Free After-Fire Replacement Guarantee.

311/2" - DEEP FILES

A 2 Drawer File - Legal QS22131C

2034"W x 31%16"D x 2734"H Weight: 383 lbs. List: \$4,630.00

C 2 Drawer File - Letter OS21831C

17¾"W x 31%6"D x 27¾"H Weight: 348 lbs. List: \$4,500.00

B 4 Drawer File - Legal QS42131C*

2034"W x 31%6"D x 5234"H Weight: 664 lbs. List: \$6,845.00

D 4 Drawer File - Letter OS41831C*

17¾"W x 31%6"D x 52¾"H Weight: 603 lbs. List: \$6,670.00

25" - DEEP FILES

E 2 Drawer File - Letter OS21825C

17¾"W x 25"D x 27¾"H Weight: 287 lbs. List: \$3,625.00

G 2 Drawer File - Legal OS22125C

2034"W x 25"D x 2734"H Weight: 326 lbs. List: \$3,690.00

4 Drawer File - Letter OS41825C

17¾"W x 25"D x 52¾"H Weight: 508 lbs. List: \$5,505.00

H 4 Drawer File - Legal OS42125C*

2034"W x 25"D x 5234"H Weight: 551 lbs. List: \$5,600.00



Shown in **OS**Parchment



Shown in **OS**Black

Special Order Designer Finishes

Additional fees for designer finishes - Call for more details





SO = SPECIAL ORDER

Available in Standard Finishes: QSParchment & QSBlack

QS = QUICKSHIP











*Note: Drop shipping required for all files over 550 lbs. Shipping will need to be quoted.

UL 1-HOUR TURTLE FILES



Each and every highly-durable fire rated file cabinet has been meticulously designed and tested to offer the highest quality asset protection, coupled with flexible filing capabilities for your most important legal or letter-sized documents. Two person delivery required. File folders not included. Manufacturer limited lifetime warranty.







A 2 Drawer File - Letter/Legal QS2R1822C

17¾"W x 22½"D x 27¾"H Weight: 251 lbs. List: \$2,110.00 B 4 Drawer File - Letter/Legal QS4R1822C

17¾"W x 22½"D x 52¾"H Weight: 435 lbs. List: \$3,580.00











Available in Standard Finish: QSParchment, QSBlack & QSArctic White

Need Help With The Heavy Lifting? FireKing White Glove Delivery Service Please Call Your Local Sales Rep For Details!

1-HOUR FIRE RESISTANT STORAGE CABINETS

Please Note: Orders Over 550 lbs. Have Separate Drop Ship Freight Charge.

FireKing®'s durable Fire Rated Storage Cabinets with adjustable shelves are designed specifically to protect your oversized documents, binders, end-tab filing and other invaluable items. Each and every cabinet is manufactured in the USA and comes with a UL 1-Hour Class 350 Fire Rating.





A Storage Cabinet QSCF7236D*

> 36"W x 19¼"D x 72"H Weight: 892 lbs. List: \$8,825.00

B Storage Cabinet w/End-Tab Filing QSCF7236MD*

36"W x 19¼"D x 72"H Weight: 948 lbs. List: \$10,475.00 Storage Cabinet QSCF4436D*

36"W x 19¼"D x 44"H Weight: 620 lbs. List: \$5,940.00

Storage Cabinet w/End-Tab Filing QSCF4436MD*

36"W x 19¼"D x 44"H Weight: 698 lbs. List: \$6,740.00

Available in Standard Finish: QSParchment









^{*}Note: Drop shipping required for all files over 550 lbs. Shipping will need to be quoted.

OFFICESOURCE®	Jaxon	Plexus
Adley 155	Jola	Prestige 207
Advantage 210	Julep 170	Raleigh
Aero	Keyboard Systems 236	Reese 162
Aiden	Kinsley	Refined 20-21
Arc	Kora	Remington149
Artisan	Laminate Components 34-39	Ridge 204
Baker	Laminate Cubbies	Rise Stool
Bedford	Laminate Reception 80-85	Riveted
Big & Tall	Laminate Typicals 28-33, 40-57	Robust
	Lancaster	Round 155
Blow Mold 132, 161	Lateral Files 223-224	
Bolster	Lenox	Rowan
Bookcases	Levy	Rowland
Borders II	Lincoln	Ryde
Bowery 154	Lucca4-5	Safeguard
Boxero	Madison	Saxon
Brady 157	Manhattan	Serene
Carson	Mario	Shay 159, 171
Chair Accessories	Markle	Slash 165
Chair Functions 219	Mason	Sofia
Chair Mats	Medical Stools	Spencer
Conference Tables 110-112	Melamine Tables	Stacked Seating 166
Contour	Merak	Starlight 180-183
CoolMesh 192-195	Merit	Steel Folding Chairs 161
CoolMesh Basic	Modular Electric Systems 230	Steel Storage Cabinets 226
CoolMesh Pro 177, 195	Monitor Arms	Stockton 23
Cosmo	Monroe	Storage Cabinets & Wardrobes 225
Costa 198	Millennial	Strip Doors
Crossway 167, 197	Mira	Studio
Crusader		Sutton
C-Table	Multi-Purpose	Task Force
Declan	Orion	Task Lighting 232
Define 145	Oslo	Tate
Draper	OS Panels	Technology 233-235
Effort 178	OS Reception Tables	Tower
Engage	Palisades	Training Tables 102-109
Epitome10-11		Value
Framed144	Palma	Variant Components 58-64
Franklin	Palmer	Variant Typicals
Finn	Parallel	Veneto
	Parson	
Harper	Partridge	Vertical Files
Heavy Duty Wire Racks 222	Pedestals	ViZual
Height Adj. Components 74-77	Pedestal Tables	Westwood
Height Adj. Typicals	Perch	Whitley
Interchangeable 157, 190-191	Peyton	Wire Management 232



Modern

Form & Function



Redefine Your Space.

Introducing our new line of **Occasional Tables** - Discover a perfect blend of style and functionality with these sleek and spacious tables. The quartz table tops of the **Kora** and **Lenox** will add a touch of luxury while the **Declan** will bring an upscale industrial-inspired design to any reception area.









OfficeSource® Starlight Collection | High & Mid Back Task Chairs

Introducing the **Starlight Collection**, a stylish assortment of office chairs that bring functionality, comfort, and sophistication to any workspace. With a distinctive textured mesh back, soft, contoured cushion and your choice of high-quality fabric, PU or genuine leather upholstery, Starlight is designed to elevate the look of your office while providing exceptional all-day support. Available in three versions – **Basic**, **Max**, and **Luxe** – the Starlight Collection offers a perfect solution for every budget and ergonomic need.